

# **LEVCHEM**

# SYNTHWARE GLASS



Our contact information: Levchemglass LTD

Avram lancu nr 8. Ap 2B 400089 Cluj-Napoca Romania

Phone: +40757427147

E-mail: contact@levchem.com Internet: www.levchem.com

# **TABLE OF CONTENTS**



108,109,117,121-128	ACCESSORIES
1-22	ADAPTER
23	BUBBLER
24	BOTTLE, GAS WASHING
25	COLUMN, DISTILLING
26-34	CONDENSER
35	DEWAR FLASK
36-46	CHROMATOGRAPHY
47-56	DISTILLATION
57	EXTRACTOR,SOXHLET
58	EVAPORATOR, KUDERNA-DANISH
59	FILTRATION APPARATUS
60-70	FLASK
71-77	SCHLENK TUBE
77-80,88-94	FUNNEL
78	POWDER
92-94	PRESSURE EQUALIZING
77-80	FILTER
89-91	SEPARATORY
	G-T
81	GAS DISPERSION TUBE
86	REACTOR, PHOTOCHEMICAL
87	PRESSURE VESSEL
95-108	MANIFOLD
110-114	TRAP, VACUUM
115-117	SOLVENT STILL
118-120	STOPPER
129-134	STOPCOCK
135-139	HIGH VACUUM VALVE
140-141	SUBLIMATOR
142-149	MICROSCALE
150-153	KIT
150	MICROSCALE
151-153	MACROSCALE

Our contact information: Levchemglass LTD

Avram lancu nr 8. Ap 2B 400089 Cluj-Napoca Romania Phone: +40757427147

E-mail: contact@levchem.com Internet: www.levchem.com



# **General Instructions**

# **Glass Properties**

# **Trade Marks**

All Synthwareí glass products meets Registered trademarks found in this ASTM Specification E438, Type 1, Class catalog. A "standard Specification for Glasses in Teflon® ..... E.I. DuPont. Laboratory Apparatus". This borosilicate Viton® ......E.I. DuPont. glass with low linear coefficient of Nylon® ......E.I. DuPont. expansion is ideal choice for fabricating Rodasis® ......S.A.V. France laboratory glassware. Annealing Point ......560°C Linear Coefficient of Expansion ......32×10<sup>-7</sup>/°C Softening Point.....820°C

Note: The most common US joints are 14/20 and 24/40. These sizes apply only to glassware in the US. There are also European ISO standard joints with common joint sizes of 5/13, 7/16, 10/19, 12/21, 14/23, 19/26, 24/29, 29/32, 34/35, 45/40, 60/46, 71/51 and 85/55. The US and ISO joints differ only in the length, not in the slope, and some can be used in combination. We have both US and European joints available upon your request.

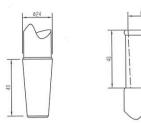
Our contact information: Levchemglass LTD

Avram Iancu nr 8. Ap 2B 400089 Cluj-Napoca Romania

Phone: +40757427147

E-mail: contact@levchem.com Internet: www.levchem.com

# Dimensions of Joints

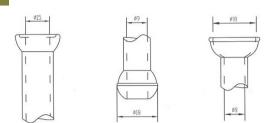


# Standard Dimensions for Full Length Interchangeable Taper-Ground Joints

Joint Size Number	Approximate Diameter at Small End	Appproximate Length of Ground Zone	te Diameteof large End o&f Ground Zone
(Designation)	mm	mm	mm
7/25	5	25	7.5
10/30	7	30	10.0
12/30	9.5	30	12.5
14/35	11	35	14.5
19/38	15	38	18.8
24/40	20	40	24.0
29/42	25	42	29.2
34/45	30	45	34.5
40/50	35	50	40.0
45/50	40	50	45.0
50/50	45	50	50.0
55/50	50	50	55.0
60/55	55	50	60.0

# Standard Dimensions for Short Length Interchangeable Taper-Ground Joints

	•	Appproximate Length of Ground Zone	Diameterof large End of
(Designation)	mm	mm	mm
7/10	6.3	10	7.0
10/10	9.0	10	10.0
14/10	13.5	10	14.5
24/12	22.8	12	24.0
29/12	28.0	12	29.2
34/12	28.0	12	29.2
40/12	38.8	12	40.0
45/12	43.8	12	45.0
50/12	48.8	12	50.0
55/12	53.8	12	55.0
60/12	58.8	12	60.0



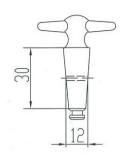
# Standard Dimensions for Medium Length Interchangeable Taper-Ground Joints

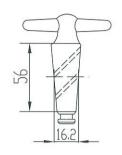
Joint Size Number	Approximate Diameter at Small End	Appproximate Length of Ground Zone	Diameter large End of Ground Zone
(Designation)	mm	mm	mm
5/12	3.8	12	5.0
7/15	6.0	15	7.5
10/18	8.2	18	10.0
12/18	10.7	18	12.5
14/20	12.5	20	14.5
19/22	16.6	22	18.8
24/25	21.5	25	24.0
29/26	26.6	26	29.2
34/28	31.7	28	34.5
40/35	36.5	35	40.0

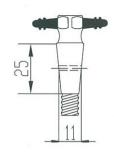
# Standard Dimensions for Interchangeable Spherical Ground Joints

Joint Size Number (Designation)	Nominal Diameter of Ball mm	Nominal Tube Inside Diameter mm
21/1	12	1
21/1.5	12	1.5
12/2	12	2
12/3	12	3
12/5	12	5
18/7	18	7
18/9	18	9
28/12	28	12
28/15	28	15
35/20	35	20
35/25	35	25
40/25	40	25
50/30	50	30
65/40	65	40
75/50	75	50

# Dimensions for Stopcocks







# **Stopcocks with Glass Plugs**

# **Single Straight-Bore Stopcocks**

Stopcock Size (Designation and Bore of Hole in Plug mm)	Diameter of Plug at Centerline of Bore mm	Length of Shell ±0.5 mm
1-m(1mm)	7	30
1	12	30
1-1/2	12	30
2	12	30
3	17	40
4	17	40
5	20	40
6	20	44
8	25	52
10	35	56

# **Single Oblique-Bore Stopcocks**

Stopcock Size (Designation and Bore of Hole in Plug mm)	Diameter of Plug at Opening Nearest Large End mm (Gauging Point)	Distance of Gauging Point Form Large end mm	Length of Shell ±0.5 mm
1	12.60	14.0	40
1-1/2	12.60	14.0	40
2	12.60	14.0	40
3	17.35	16.5	50
4	17.35	16.5	50

# T-Bore 120° Bore Stopcocks

Stopcock Size (Designation and Bore of Hole in Plug mm)	Diameter of Plug at Centerline of Bore mm	Length of Shell ±0.5 mm
1	17	40
1-1/2	17	40
2	17	40
3	20	44
4	20	44

# **Double Oblique-Bore Stopcocks**

Stopcock Size (Designation and Bore of Hole in Plug mm)	Diameter of Plug at Gauging Point (Center of Plug) mm	Distance Gauging Point Form Centerline of Hole nearest Large End mm	Length of Shell ±0.5 mm
1	14.5	12.5	50
1-1/2	14.5	12.5	50
2	14.5	12.5	50
3	16.2	14.0	56
4	16.2	14.0	56

# Stopcocks with Teflon® Plugs

# Single Straight-Bore Stopcocks

Stopcock Size (Designation and Bore of Hole in Plug mm)	Diameter of Plug at Centerline of bore mm	Length of Shell ±0.5 mm
1	11	25
2	11	25
3	15.2	30
4	15.2	30
6	16	35

# **Single Oblique-Bore Stopcocks**

Stopcock Size (Designation and Bore of Hole in Plug mm)	Diameter of Plug at Opening Nearest Large End mm (Gauging Point)	Distance of Gauging Point Form Large end mm	Length of Shell ±0.5 mm
2	15.9	11.5	30

# T-Bore 120° Bore Stopcocks

Stopcock Size (Designation and Bore of Hole in Plug mm)	Diameter of Plug at Centerline of bore mm	Length of Shell ±0.5 mm
1	15.2	30
2	15.2	30
4	16	35

# **Double Oblique-Bore Stopcocks**

Stopcock Size (Designation and Bore of Hole in Plug mm)	Diameter of Plug at Opening Nearest Large End mm (Gauging Point)	Distance of Gauging Point Form Large end mm	Length of Shell ±0.5 mm
1	12.9	9.4	44
2	12.9	9.4	44
3	14.4	10.4	44
4	14.4	10.4	44

# O-Ring-Organic Solvent Compatibility Chart<sup>1, 2</sup>

Viton <sup>®</sup>	Chemraz <sup>®</sup> 505	Chemraz®514 White
D	Α	В
В	Α	В
D	Α	Α
Α	Α	Α
D	Α	В
Α	Α	Α
Α	Α	Α
Α	Α	Α
Α	Α	Α
Α	В	В
Α	Α	Α
Α	Α	Α
Α	Α	Α
D	Α	Α
С	Α	Α
D	Α	Α
Α	Α	Α
Α	А	A
Α	Α	Α
Α	Α	Α
D	Α	A
D	Α	Α
Α	А	A
Α	А	A
D	А	A
D	A	A
D	Α	Α
	D B D A D A A A A A A A A A A D C D A A A A	D       A         B       A         D       A         A       A         D       A         A

A - Excellent. Volumetric swell is less than 10% after exposure.

B - Good. Limited exposure is recommended.

C - Fair. Volumetric swell is between 20% - 40% after exposure. Limited

exposure and frequent O-ring replacements may be necessary.

D - Poor. Not suitable for this type of reaction / condition.

<sup>1</sup>. We can not be responsible for use of the above data in specific applications. Immersion testing under actual conditions is always recommended. For specific chemical resistance, please call our office for technical information at 800-472-1658.

<sup>&</sup>lt;sup>2</sup>. Fluorinated products should never be exposed to molten or gaseous alkali metals such as sodium or potassium, since vigorous exothermic reaction may occur.



#### **ADAPTER, BUSHING**

Bushing adapters allow for compact assemblies of dissimilar joints.



Item#	Top Outer Joint	Bottom Inner Joint
A791419	14/20	19/22
A793519	14/35	19/38
A793524	14/35	24/40
A791924	19/38	24/40
A792434	24/40	34/45
A792445	24/40	45/50

# ADAPTER, REDUCING

With joints at top and bottom.



Item#	Top Joint	<b>Bottom Joint</b>
A201024	10/30	24/40
A201419	14/20	19/22
A201424	14/20	24/40
A201924	19/22	24/40
A202429	24/40	29/42
A202434	24/40	34/45
A202445	24/40	45/50

#### ADAPTER, ENLARGING

With joints at top and bottom.



Item#	Top Joint	<b>Bottom Joint</b>
A251914	19/22	14/20
A252414	24/40	14/20
A252419	24/40	19/22
A252914	29/42	14/20
A252924	29/42	24/40
A253424	34/45	24/40
A254024	40/50	24/40
A254529	45/50	29/42



#### ADAPTER, WITH BALL SOCKET

With top spherical socket joint and lower standard taper inner joint.

Item#	Top Joint	<b>Bottom Joint</b>
A663514	35/20	14/20
A663524	35/20	24/40



#### **ADAPTER, INLET**

For use with gas inlet tubes or plain stem thermometers.

Supplied with one holed rubber adapter.

Item#	Joint
A451420	14/20
A451922	19/22
A452440	24/40

#### Accessory:

R045 Replacement rubber adapter



#### ADAPTER, INLET OR THERMOMETER

With a compression cap and Viton® O-ring to form a vacuum tight seal.

To use it as a syringe port, simply replace the O-ring with

Teflon<sup>®</sup>-lined septum. Cap accommodates 5.0 - 7.5mm O.D. thermometer.

Supplied with one Nylon® cap and one Viton® O-ring.

Item#	Joint
A521420	14/20
A521922	19/22
A522440	24/40

#### **Accessories:**

RC009 Nylon<sup>®</sup> caps

Replacement Viton® O-rings, Size

R107 R107

synTHWARE \$ 24/40



#### ADAPTER, INLET, WITH HOSE CONNECTION

Same as above but with 8mm or 10mm hose connection for  $N_2$ /Ar introduction or vacuum. Supplied with one Nylon<sup>®</sup> cap and one Viton<sup>®</sup> O-ring.

Item#	Joint
A531420	14/20
A532440	24/40

#### Accessories:

RC009 Nylon<sup>®</sup> caps

R107 Replacement Viton® O-rings, Size

107



#### ADAPTER, VACUUM OR ARGON

With hose connection on the side and male joint.

Item#	Joint	Hose O.D. (mm)
A291420	14/20	8
A291922	19/22	8
A292440	24/40	10
A292942	29/42	10



#### ADAPTER, VACUUM/GAS, BALL JOINT

With 35/20 ball joint and 10mm Hose connection.

Item#	Joint
A293520	35/20



#### ADAPTER, VACUUM OR ARGON (NITROGEN)

With hose connection on the top and male joint.

Item#	Joint	Hose O.D. (mm)
A301420	14/20	8
A301922	19/22	8
A302440	24/40	10
A302942	29/42	10



#### ADAPTER, VACUUM/INERT GAS, 90°

Item#	Joint	Hose connection O.D. (mm)
A921420	14/20	8
A921922	19/22	8
A922440	24/40	10



#### ADAPTER, VACUUM, 90°, OUTER JOINT

Item#	Joint	Hose connection O.D. (mm)
A951420	14/20	8
A951922	19/22	8



#### **ADAPTER, INLET**

With an extra coarse disc to prevent solid from being introduced into reaction system during liquid transfer.

,	0 1	
Item#	Joint	Height (mm)
A831420	14/20	65
A831922	19/22	67
A832440	24/40	95





#### ADAPTER, TWIN CONNECTING HOSE

Adapter has two hose connections 180° from one another to permit a flow of inert gas over the apparatus.

Item#	Joint	Hose O.D. (mm)
A341420	14/20	8
A341922	19/22	8
A342440	24/40	10
A342942	29/42	10



# ADAPTER, VACUUM, OUTER JOINT

Ideal for use as a vent or for the introduction of pressure/vacuum.

Item#	Joint	Hose O.D. (mm)
A321420	14/20	8
A322440	24/40	10



# ADAPTER, VACUUM, WITH 1:5 TEFLON® STOPCOCK

With 8mm or 10mm O.D. hose connection and 2mm Teflon® stopcock.

Item#	Joint
A381420	14/20
A381922	19/22
A382440	24/40

#### Accessory:

S181125 Replacement 2mm Teflon® Plug
Only



#### ADAPTER, VACUUM, PTFE STOPCOCK

Used to regulate the flow of gases or liquids into reaction systems. Teflon<sup>®</sup> stopcock has a bore of 2mm. With standard taper inner joint.

Item#	Joint	Stopcock Bore (mm)
A701420	14/20	2
A701922	19/22	2
A702440	24/40	2



S181125 Replacement 2mm Teflon® Plug Only



#### ADAPTER, OUTER JOINT, PTFE STOPCOCK

For regulating the flow of gases or liquids into reaction systems. Stopcock has a bore of 2mm. With standard taper outer joint.

Item#	Joint	Stopcock Bore(mm)
A711420	14/20	2
A711922	19/22	2
A712440	24/40	2

#### Accessory:

S181125 Replacement 2mm Teflon<sup>®</sup> Plug Only



#### ADAPTER, VACUUM, GLASS STOPCOCK, 90°

Used to regulate the flow of gases or liquids into reaction systems. Stopcock has a bore of 2mm.

Item#	Joint	Stopcock Bore(mm)
A751420	14/20	2
A751922	19/22	2
A752440	24/40	2

#### Accessories:

S461230 Replacement 2mm Glass Plug Only
S691230 Replacement S.S. Retention for
2mm Glass stopcock





#### ADAPTER, VACUUM, GLASS STOPCOCK

Used to regulate the flow of gases or liquids into reaction systems. Stopcock has a bore of 2mm.

Item#	Joint	Stopcock Bore(mm)
A611420	14/20	2
A611922	19/22	2
A612440	24/40	2

#### Accessories:

S461230	Replacement 2mm Glass Plug
	Only
S691230	Replacement S.S. Retention for
	2mm Glass stopcock



#### ADAPTER, OUTER JOINT, GLASS STOPCOCK

For regulating the input of gases or liquids into reaction systems. With 8mm or 10mm hose connection.

Item#	Joint	Stopcock Bore(mm)
A691420	14/20	2
A692440	24/40	2
Accessories:		

0464000	Replacement 2mm Glass Plug	
S461230	Only	
S691230	Replacement S.S. Retention for	
3091230	2mm Glass stoncock	



#### **ADAPTER, FLUSHING**

With 2mm T-bore PTFE stopcock.

Item#	Joint
A681420	14/20
A681922	19/22
A682440	24/40

#### Accessory:

S201530 2mm Teflon® "T"-bore Stopcock Plug



#### ADAPTER, VACUUM/INERT GAS

With 4mm T-bore glass stopcock having constant pressure retention device or 2mm T-bore 1:5 taper Teflon® plug.

Item#	Joint	Stopcock Type
A881420G	14/20	Glass
A882440G	24/40	Glass
A881420	14/20	Teflon <sup>®</sup>
A882440	24/40	Teflon <sup>®</sup>



#### **Accessories:**

S511740 4mm Glass "T"-bore Stopcock Plug S201530 2mm Teflon® "T"-bore Stopcock Plug

S691740 Replacement S.S. Retention for 4mm Glass stopcock

#### ADAPTER, THERMOMETER

With 10/30 thermometer joint, angled for use in multiple neck flask.

Item#	Joint
A162440	24/40



#### ADAPTER, INLET

Item#	Joint	Hose O.D.(mm)	Tube Length(mm)
A314075	24/40	10	75
A314250	24/40	10	250





#### ADAPTER, FLOW CONTROL, METERING STOPCOCK, 90°

Provides on/off control with the main valve. Allows delivery of preset volumes of gases or liquids to reactions using the needle valve.

Item#	Joint	Stopcock Bore( mm)
A721420	14/20	2
A721922	19/22	2
A722440	24/40	2

#### Accessory:

S191125 Replacement 2mm Teflon® Metering Plug



#### ADAPTER, FLOW CONTROL, METERING STOPCOCK

Adapter has a 2mm Teflon® metering stopcock between top outer and lower inner standard taper joints to permit flow control of fluids between apparatus.

Item#	Joints	Stopcock Bore(mm)
A732440	24/40	2

#### Accessory:

S191125 Replacement 2mm Teflon® Metering Plug



#### **ADAPTER, FLUSHING**

With 2mm T-bore PTFE stopcock.

Item#	Joints
A761420	14/20
A762440	24/40

#### Accessory:

S201530 2mm Teflon® "T"-bore Stopcock Plug



#### **ADAPTER, CONNECTING**

With 2mm Teflon® stopcock. Converts standard vessels to airless applications.

Item#	Joints
A192424	24/40
Accessory:	
S181125	Replacement 2mm Teflon <sup>®</sup> Plug Only



# ADAPTER, VACUUM TRANSFER

With 2mm Teflon  $^{\scriptsize \textcircled{\tiny \$}}$  stopcock. For transfer of sensitive and hazardous solutions.

Item#	Joint
A121420	14/20
A121922	19/22
A122440	24/40

#### Accessory:

C10110E	Replacement 2mm Teflon <sup>®</sup> Plug
S181125	Only



#### ADAPTER, INLET WITH HOSE CONNECTION

With vacuum take-off and drip tip.

Item#	Joints	Hose O.D. (mm)
A431420	14/20	8
A431922	19/22	8
A432440	24/40	10





#### ADAPTER, VACUUM

With 2mm straight-bore PTFE or Glass stopcock.

Item#	Joints	Stopcock Type
A741420	14/20	Teflon®
A741922	19/22	Teflon <sup>®</sup>
A742440	24/40	Teflon <sup>®</sup>
A741420G	14/20	GLASS
A741922G	19/22	GLASS
A742440G	24/40	GLASS

#### **Accessories:**

S181125		Replacement 2mm Teflon® Plug
5161125	Only	
	S461230	Replacement 2mm Glass Plug Only
5461230	Interchangeable	
S691230		Replacement S.S. Retention for
		2mm Glass stopcock



# ADAPTER, DISTILLATION, BENT, 105°

Also used as rotary evaporator washer. When filled with ethanol or acetone and suddenly with finger released, the mashing solvent is sprayed into the Rotavapor Condenser and thus cleans the entire system very simple and handy.

Item#	Joints
A412440	24/40



# ADAPTER, DISTILLING, 105°

With an outer joint at top. Tapered drip tube extends into open receivers.

Item#	Joint	Height × Width, (mm)
A961922	19/22	90×60
A962440	24/40	141×105



#### **ADAPTER, ANTI-CLIMB**

Trap provides expanded volume for reactions that have a tendency to foam excessively. The inner vapor tube is sealed to the top of the trap to prevent entry into the condenser.

Item#	Тор	Bottom	Capacity
item#	Joint	Joint	(mL)
A272414	24/40	14/20	100
A272419	24/40	19/22	100
A274100	24/40	24/40	100
A272250	24/40	14/20	250
A274250	24/40	24/40	250
A279450	29/42	24/40	250



#### ADAPTER, DISTILLING TRAP

Adapter is placed above flask to prevent carry-over of reactions which have a tendency to foam.

Item#	Upper Joint	Lower Joint	Capacity (mL)
A262414	24/40	14/20	100
A262419	24/40	19/22	100
A264100	24/40	24/40	100





#### **ADAPTER, ANTI-SPLASH**

This design prevents possible contamination from rotary evaporator.

Item#	Upper Joint	Lower Joint	Capacity (mL)
A282414	24/40	14/20	100
A282419	24/40	19/22	100
A282424	24/40	24/40	100
A282914	29/42	14/20	100
A282924	29/42	24/40	100
A281250	24/40	14/20	250
A289250	24/40	19/22	250
A284250	24/40	24/40	250
A282250	29/42	24/40	250
A288250	29/42	29/42	250



#### ADAPTER, ANTI-SPLASH, WITH FRITTED DISC

Similar to A28 except with extra coarse fritted disc sealed above lower inner joint. Frit reduces foam from being carryover.

Item#	Upper	Lower	Capacity(mL)
	Joint	Joint	
A232414	24/40	14/20	100
A232419	24/40	19/22	100
A232424	24/40	24/40	100
A231250	24/40	14/20	250
A234250	24/40	24/40	250





Item#	Joint
V222440	24/40
V222440L	24/40
V222440H	24/40

Please call with your rotary evaporator model.



#### ADAPTER, ANTI-SPLASH, MODIFIED

With two 4mm drain holes at the base of the inner tube to allow solvent to drain back into the evaporation flask.

Item#	Upper	Lower	Capacity		
ILEITIM	Joint	Joint	(mL)		
A602414	24/40	14/20	100		
A602419	24/40	19/22	100		
A602424	24/40	24/40	100		
A602914	29/42	14/20	100		
A602924	29/42	24/40	100		
A601250	24/40	14/20	250		
A604250	24/40	24/40	250		



# ADAPTER, ANTI-SPLASH, WITH FRITTED DISC

Similar to A60 except with extra coarse fritted disc sealed above lower inner joint. Frit reduces foam overflow from being drawn into the condenser.

Item#	Upper	Lower	Capacity
	Joint	Joint	(mL)
A462414	24/40	14/20	100
A462424	24/40	24/40	100
A461250	24/40	14/20	250
A464250	24/40	24/40	250





# GROUND JOINT, REDUCED DIAMETER, EXTENDED, DRIP TUBE

Inner joint with a sealed on lower tube extending 6" below the grind, having the same O.D. tubing on both ends of the grind.

Item#	Joint	Length below	Tubing
		Joint (mm)	O.D.
			(mm)
A501420	14/20	153	8
A501922	19/22	153	10
A502440	24/40	153	12



#### **ADAPTER, TRANSFER VALVE**

The 0-4mm high vacuum valves have two Viton® O-rings on the shaft and an integral PTFE O-ring on the tip.

Item#	Joints	Overall Height × Width, (mm)
A391420	14/20	150×75
A392440	24/40	180×75

#### Accessory:

S600004 0-4mm high vacuum plug and control knob. (PTFE O-ring at tip)



# ADAPTER, DRYING TUBE, "U" SHAPED

With joint. Cotton is usually used to contain drying agent.

Item#	Joint
A851420	14/20
A851922	19/22
A852440	24/40



# ADAPTER, DRYING TUBE, STRAIGHT

With top and bottom joints.

'	· · · · · · · · · · · · · · · · · · ·	
Item#	Joints	
A861420	14/20	
A861922	19/22	
A862440	24/40	



# **ADAPTER, DRYING TUBE, 75°**

Angled at 75° to avoid desiccant contact with reactions.

Item#	Joint	
A871420	14/20	
A871922	19/22	
A872440	24/40	



#### ADAPTER, DISTILLATION CONNECTING

For use as a component in atmospheric or vacuum distillations.

Item#	Top Joint	Bottom Joint	Side Joint	Immersion (Bottom of top joint to bottom of side hole) (mm)
A351014	10/18	14/20	14/20	50
A351019	10/18	19/22	19/22	50
A351024	10/18	24/40	24/40	76
A351420	14/20	14/20	14/20	_
A351922	19/22	19/22	19/22	—
A352440	24/40	24/40	24/40	<u>—</u>
A351424	14/20	24/40	24/40	_
A354914	14/20	24/40	19/22	_





#### THERMOMETER, WITH 10/18 JOINT

Immersion length is measured from the bottom of 10/18 joint to lower end of mercury bulb. Accuracy is  $\pm 1^{\circ}$ C.

Item#	Immersion (mm)	Range (°C)
T162511	25	-20 to 110
T162525	25	-20 to 250
T162532	25	-20 to 320
T165011	50	-20 to 110
T165025	50	-20 to 250
T165032	50	-20 to 320
T167611	76	-20 to 110
T167625	76	-20 to 250
T167632	76	-20 to 320



#### **ADAPTER, DISTILLING, 75°**

With compression cap (RC009) and Viton® O-ring for forming a vacuum tight seal of plain thermometer.

Item#	Joints	Height × Width ( mm)
A971420	14/20	110×55
A971922	19/22	110×55
A972440	24/40	155×100

#### Accessories:

RC009 Nylon<sup>®</sup> cap

R107 Replacement Viton® O-rings, size107



#### ADAPTER, DISTILLING, BENT, 105°

With an inner drip joint at the bottom and an outer joint at the top.

Item#	Top Joint	<b>Bottom Joint</b>
A891420	14/20	14/20
A891922	19/22	19/22
A892440	24/40	24/40



#### ADAPTER, INLET, LONG STEM

With standard taper top outer and lower inner joints with sealed in lower tube extending below inner joint.

Item#	Joints	Tube Length Below Joint(mm)
A651420	14/20	100
A652440	24/40	200



#### ADAPTER, VACUUM TAKE-OFF, SHORT STEM

With a hose connection and a drip tip.

Item#	Joints	Hose connection (mm)
A621420	14/20	8
A621922	19/22	8
A622440	24/40	10
A622942	29/42	10



#### ADAPTER, DISTILLATION HEAD

Vacuum jacketed. The 10/18 top joint accommodates a 76mm immersion thermometer.

Item#	Top Joint	Other Joints
A542440	10/18	24/40

#### Accessory:

T167625

76mm Immersion thermometer -20 °C to 250 °C





#### ADAPTER, DISTILLATION CONNECTING, VIGREUX

Accommodate a 76mm immersion thermometer.

Item#	Top	Other	Side
	Joint	Joint	Joint
A131024	10/18	24/40	24/40

Accessory:

T167625 76mm Immersion thermometer -20 °C to 250 °C



#### **ADAPTER, DISTILLATION**

With threaded thermometer port, supplied complete with Nylon® cap (RC009) and Viton® O-ring to (R107) accommodate 6-7.5mm O.D. plan thermometer.

Item#	Joints
A901420	14/20
A901922	19/22
A902440	24/40

Accessories:

RC009 Nylon® cap

R107 Replacement Viton® O-rings, size 107



#### ADAPTER, DISTILLATION

With a 10/18 joint on the vertical side tube for a 76mm immersion thermometer.

Item#	All Joints	Thermometer Joint
A362410	24/40	10/18

Accessory:

T167625 76mm Immersion thermometer -20 °C to 250 °C

# ADAPTER, CLAISEN

Provides dual entry into a variety of flasks.

	,
Item#	Joints
A371420	14/20
A371922	19/22
A372440	24/40
A372942	29/42



# **ADAPTER, CONNECTING**

Three-arm design for the assembly of three vessels.

Item#	Joints
A331420	14/20
A332440	24/40



#### ADAPTER, CLAISEN

Three-inlet type for multiple entries into a single neck flask. One side joint is at a  $45^{\circ}$  angle.

Item#	Joints
A111420	14/20
A112440	24/40





#### **ADAPTER, CONNECTING**

Three-arm design for the assembly of three vessels.

Item#	Joints
A101420	14/20
A102440	24/40



# ADAPTER, BENT, 75°

With inner joints at each end.

Trial in incomposition and dealers driven		
Item#	Joints	
A151420	14/20	
A151922	19/22	
A152440	24/40	



#### ADAPTER, VACUUM FILTRATION

Used with plain stem Buchner funnels and pluro-stopper. Hose connection has an O.D of 10mm at the largest serration. Order pluro-stoppers below separately.

Item#	Lower Joint	Pluro-stopper size	Fits Funnel Capacity (mL)
A841420	14/20	#1	2 to 30
A842415	24/40	#3	15 to 150
A842440	24/40	#5 or #6	350 to 3000

#### ADAPTER, WITH MINERAL OIL BUBBLER

With 10mm O.D. hose connection.

Item#	Joint
A402440	24/40



#### ADAPTER, VACUUM DISTILLING

Distance between joints is 100mm. Useful in the sub-boiling separation of mixtures having volatile components.

Item#	Joints	Hose O.D. (mm)
A491420	14/20	8



#### **ADAPTER, U-SHAPE**

,	
Item#	Joints
A631420	14/20



#### ADAPTER, KJELDAHL TRAP

Distance between center of joints is approximate 200mm.

Item#	Joints
A172440	24/40





# **BUBBLER, MINERAL OIL**

With 10mm O.D. hose connection.

Item#	Body O.D. (mm)	Overall Height × Width( mm)
B257040	26	185×80
B257040L	26	500×80



#### **BUBBLER**

With small ball joints to prevent mineral oil being sucked back under sudden negative pressure in the system.

Item#	Top Joint	Bottom Joint	Length (mm)
B262914	29/42	14/20	157
B262924	29/42	24/40	157

#### Accessory:

S181125 Replacement 2mm Teflon® Plug Only



#### **BUBBLER**

With small ball joints to prevent mineral oil being sucked back under sudden negative pressure in the system.

Item#	Top Joint	Bottom	Length(mm)
B262910	29/42	10mm Hose connection	157

#### Accessory:

S181125 Replacement 2mm Teflon® Plug Only



#### **BOTTLE, GAS WASHING, FRITTED DISC**

Gas washing bottle with standard taper 45/50 cap style stopper and fritted disc angled at 15° for even distribution of gas throughout absorbing material. Available with a coarse or extra coarse fritted disc.

Order plastic clip separately. (not supplied)

#### **Complete Bottles:**

Item#	Capacity (mL)	Approx. Height (mm)	Porosity
B300125C	125	290	С
B300125X	125	290	XC
B300250C	250	305	С
B300500C	500	380	С
B300500X	500	380	XC



CS004550 Plastic Clamp, 45/50



#### **BOTTLE, GAS WASHING, FRITTED DISC**

Gas washing bottle with an extra large diameter (60mm) fritted disc sealed into the bottom of the bottle to enable increased gas throughput and uniform gas distribution. Available with coarse fritted disc. The 24/40 standard taper top outer joint accepts a A292440 gas inlet adapter which is supplied with bottle.

#### **Complete Bottles:**

Item#	Capacity (mL)	Approx. Height (mm)	Porosity
B310350C	350	250	С

#### **Replacement Components:**

Item#	Description		
A292440	Adapter, 24/40 Gas Inlet Adapter, 8mm		
	hose connection		
CS002440	24/40 Joint clip, plastic		





# **COLUMN, DISTILLING, VIGREUX**

Column length is measured from the highest to lowest indent in the column.

Item#	Indentation Length (mm)	Upper Joint	Lower Joint
C101075	75	14/20	14/20
C101100	100	14/20	14/20
C101420	120	14/20	14/20
C101922	120	19/22	19/22
C109130	130	19/22	19/22
C102441	120	24/40	24/40
C104150	150	24/40	24/40
C102442	200	24/40	24/40
C102443	300	24/40	24/40



#### CONDENSER, DISTILLATION, VACUUM JACKETED

With 12mm I.D. indentations to support packing material. Vacuum jacketed to improve performance .

Item#	Joints	Jacket Height (mm)
C161100	14/20	130
C164250	24/40	250



#### **DISTILLING COLUMN PACKING**

It is a particle type mini-glass coils packing and can be "poured" into any laboratory or pilot scale column. Easily removed for replacement or cleaning.


Item#	Material	Size O.D.×L(mm)
D240001	Glass	4×12



#### **CONDENSER, DISTILLATION**

Indentations at the bottom for supporting packing material. Jacket permits the column to be used as a condenser.

Item#	Joints	Jacket Height (mm)	Column Overall Height(mm)
C171120	14/20	110	180
C171200	14/20	200	280
C179110	19/22	110	200
C179200	19/22	200	280
C174200	24/40	200	330



#### CONDEDSER, DISTILLATION, REMOVABLE HOSE CONNECTIONS

Indentations at the bottom for supporting packing material. Jacket permits the column to be used as a condenser.

Item#	Joints	Jacket Height (mm)	Column Overall Height(mm)
C571120	14/20	110	180
C571200	14/20	200	280
C579110	19/22	110	200
C574200	24/40	200	330



#### Accessories:

RC14 #14 Nylon® cap with 9.5mm hole
R201402 Replacement hose connection-Straight

# **CONDENSER, FRIEDRICHS, WITH 24/40 JOINT** With a joint at 15° angle.

Item#	Top Joint	Bottom Joint	Over Height (mm)
C212440	24/40	24/40	330
C214550	24/40	45/50	340





# CONDENSER, FRIEDRICHS, REMOVABLE HOSE CONNECTIONS

With a joint at 15° angle. Supplied completely with Nylon® cap and hose connections.

Item#	Top Joint	Bottom Joint	Over Height (mm)	Hose Connection (mm)
C272440	24/40	24/40	330	10

#### **Accessories:**

RC14 #14 Nylon® cap with 9.5mm hole R201402 Replacement hose connection-straight



#### **CONDENSER, FRIEDRICHS**

Item#	Joint	Overall Height (mm)	Hose Connection (mm)
C232440	24/40	330	10



#### CONDENSER, COLD FINGER, WITH DRIP TIP

Extended offset lower tip for drop control.

Item#	Joint	Length Below Joint(mm)	Hose O.D.(mm)
C111420	14/20	100	8
C114150	24/40	150	10
C114200	24/40	200	10
C114250	24/40	250	10



#### **CONDENSER, REFLUX**

Coil style reflux condenser with tightly wrapped coil providing maximum cooling. Excellent for use with volatile solvents. Condenser has a top outer standard taper joint and lower inner drip tip joint. Hose connections have an O.D. of 8mm or 10mm at the middle serration.

Item#	Jacket Length (mm)	Joints	Overall Height (mm)	Hose Connection (mm)
C261100	100	14/20	205	8
C262280	180	14/20	305	8
C269100	125	19/22	205	8
C264125	125	24/40	275	10
C264175	175	24/40	325	10
C264225	225	24/40	375	10
C264275	275	24/40	425	10



#### CONDENSER, REFLUX, REMOVABLE HOSE CONNECTIONS

Coil style reflux condenser with tightly wrapped coil providing maximum cooling. Excellent for use with volatile solvents. Condenser has a top outer standard taper joint and lower inner drip tip joint.

Item#	Jacket Length (mm)	Joints	Overall Height (mm)	Hose Connection (mm)
C561100	100	14/20	210	8
C562280	180	14/20	305	8
C564125	125	24/40	285	10
C564175	175	24/40	335	10
C564225	225	24/40	375	10



RC14 #14 Nylon® cap with 9.5mm hole

R201402 Replacement hose connection-Straight





# CONDENSER, COILED

With joints at top and bottom.

Item#	Jacket Length (mm)	Joints	O.D. Hose Connection(mm)
C121100	100	14/20	8
C121120	120	14/20	8
C129200	200	19/22	8
C124200	200	24/40	10
C124300	300	24/40	10
C124400	400	24/40	10



# CONDENSER, COILED, REMOVABLE HOSE CONNECTIONS

With joints at top and bottom.

Item#	Jacket Length (mm)	Joints	O.D. Hose Connection (mm)
C524200	200	24/40	8
C524300	300	24/40	8
C524400	400	24/40	8
C528300	300	29/42	8

#### Accessories:

RC14 #14 Nylon® cap with 9.5mm hole

R201402 Replacement hose connection-Straight



#### **CONDENSER, GRAHAM**

Item#	Joints	Jacket Length(mm)	O.D. Hose Connection(mm)
		Length(IIIII)	Connection(IIIII)
C141120	14/20	120	8
C149200	19/22	200	8
C144200	24/40	200	8
C144250	24/40	250	10
C144300	24/40	300	10
C144400	24/40	400	10



# CONDENSER WEST, REMOVABLE HOSE CONNECTIONS

With narrow annular space for high cooling efficiency.

Item#	Joints	Jacket Length(mm)
C551110	14/20	110
C550190	14/20	190
C554100	24/40	100
C551190	24/40	190
C554200	24/40	200
C554300	24/40	300



RC14 #14 Nylon® cap with 9.5mm hole


R201402 Replacement hose connection-Straight



## **CONDENSER WEST**

With narrow annular space for fast coolant speed, thus high cooling efficiency.

Item#	Joints	Jacket Length(mm)
C151110	14/20	110
C150190	14/20	190
C151200	14/20	200
C159190	19/22	190
C159200	19/22	200
C154100	24/40	100
C151190	24/40	190
C154200	24/40	200
C154300	24/40	300







## CONDENSER, REFLUX, LARGE COOLING CAPACITY

Jacket has an O.D. of 40mm while coil O.D. is 8mm to provide maximum cooling capacity.

Item#	Coil Length (mm)	Joints	Overall Height(mm)	Hose Connection (mm)
C314125	125	24/40	300	10
C314175	175	24/40	350	10



# CONDENSER, REFLUX, LARGE COOLING CAPACITY, REMOVABLE HOSE CONNECTIONS

Jacket has an O.D. of 40mm while coil O.D. is 8mm to provide maximum cooling capacity.

Item#	Coil Length (mm)	Joints	Overall Height (mm)	Hose Connection (mm)
C534125	125	24/40	300	8

#### **Accessories:**

RC14 #14 Nylon® cap with 9.5mm hole
R201402 Replacement hose connection-straight



# **CONDENSER, REFLUX**

Coil section is 100mm in height.

Item#	Joints	
C351420	14/20	
C351922	19/22	



# **CONDENSER, ALLIHN**

With joints at the top and the bottom.

Item#	Jacket Length (mm)	Joints	O.D. Hose Connection (mm)
C251120	120	14/20	8
C259200	200	19/22	8
C259300	300	19/22	8
C251200	200	24/40	10
C254300	300	24/40	10
C254400	400	24/40	10
C255300	300	29/42	10
C255400	400	29/42	10



# CONDENSER, ALLIHN, REMOVABLE HOSE CONNECTIONS

With joints at the top and the bottom.

Item#	Jacket Length (mm)	Joints	O.D. Hose Connection (mm)
C621120	120	14/20	8
C621200	200	24/40	8
C624300	300	24/40	8
C624400	400	24/40	8
C625300	300	29/42	8



Accessories:

RC14 #14 Nylon® cap with 9.5mm hole

R201402 Replacement hose connection-straight



# CONDENSER, LIEBIG, REMOVABLE HOSE CONNECTIONS

With joints at the top and the bottom.

Item#	Jacket Length	Joints	O.D. Hose Connection
	(mm)		(mm)
C501120	120	14/20	8
C509180	180	19/22	8
C509300	300	19/22	8
C504200	200	24/40	8
C504250	250	24/40	8
C504300	300	24/40	8
C504400	400	24/40	8
C504500	500	24/40	8

#### Accessories:

RC14 #14 Nylon® cap with 9.5mm hole
R201402 Replacement hose connection-straight



## **CONDENSER, LIEBIG**

With joints at the top and the bottom.

Item#	Jacket Length (mm)	Joints	O.D. Hose Connection (mm)
C201120	120	14/20	8
C209180	180	19/22	8
C209300	300	19/22	8
C204100	100	24/40	10
C204200	200	24/40	10
C204250	250	24/40	10
C204300	300	24/40	10
C204400	400	24/40	10
C204500	500	24/40	10



# **CONDENSER, DEWAR, MICRO**

Side joint is at 90° angle.

Item#	Inside Depth(mm)	I.D.(mm)	Joints
C341014	90	31	14/20



Itam#

## **CONDENSER, FOR ROTARY EVAPORATORS**

Double coil condenser for use with Buchi rotary evaporators for cooling with tap water in a diagonal position. A 19/38 top valve. With 35/20 spherical ball joint.

Description

item#	Description
C910200	Rotary Evaporator Condenser, diagonal
	style
Accessorie	es:
C910001	Inlet feed tube
RC14	Nylon <sup>®</sup> cap for water inlet/outlet
R201402	Replacement Nylon® hose connection-straight,
	with O-ring(used with RC14 cap)
RC18	Nylon <sup>®</sup> cap for vacuum
R201801	Replacement Nylon® hose connection-straight,
	with O-ring(used with RC18 cap)



# CONDENSER, FOR ROTARY EVAPORATOR, UPRIGHT STYLE

For vertical style of Heifdorfe.

Item#	Description	
C900200	Rotary Evaporator Condenser, vertical	
	style	

#### Accessories:

C900001 Inlet feed tube, 19/38 joint RC14 Nylon® cap

R201402 Replacement hose connection-straight



#### FLASK, DEWAR, LOW FORM, HEMISPHERICAL

Flask size shown is the maximum capacity flask that will fit inside the Dewar. With Aluminum housing to transfer magnetic field.



Item#	Fits Flask Sizes (mL)	Interior Dimensions, Depth× Diameter (mm)
F240100	100	65×80
F240250	250	75×100
F240500	500	85×123
F241000	1000	100×143

\*Due to extra high vacuum, the Dewar flasks still have a rare possibility to explode, so working behind a safety shield in hood and always wearing goggles are strongly recommended.

#### FLASK, DEWAR, WIDE MOUTH, METAL HOUSING

Dewar flask with weighted metal base for stability and with a full-length aluminum housing which extends to the top rim for added protection.



Item#	Overall Capacity (mL)	Exterior Dimensions in Height×Width (mm)	Interior Dimensions in Depth×Diameter (mm)
F110350	350	157×86	125×70
F110665	665	241×86	195×70
F111000	1000	337×86	302×70
F111900	1900	252×160	190×120
F111900L	3500	337×160	302×120
F114300	4300	365×178	305×143

\*Due to extra high vacuum, the Dewar flasks still have a rare possibility to explode, so working behind a safety shield in hood and always wearing goggles are strongly recommended.



#### CHROMATOGRAPHY FLOW CONTROL ADAPTER

0-4mm high vacuum valve with metering tip to adjust air pressure. With standard taper joint. Order CC3525 pinch type clamps with screw-locking device for ball joints. For replacement O-rings on high vacuum plug shaft, order R010. The O-rings on the high vacuum PTFE valve are completely encapsulated with thin layer of PTFE, making it inert to chemicals.

Item#	Joint Size
C1301	35/20
C1324	24/40

#### Accessories:

S660004 0-4mm high vacuum metering plug and control

knob. (PTFE O-ring at tip)

R010 Replacement Viton® O-rings, size 010 for 0-4mm high

vacuum plug shaft O-ring

CC3525 Clamps for 35/20 or 35/25 ball joint

CS002440 Plastic clamp for 24/40 joint



<sup>\*</sup> Since the chromatography column is used with positive air pressure, it's highly recommended that operator uses column behind a safety shield.

#### CHROMATOGRAPHY RESERVOIR

For flash chromatography.

Item#	joints	Capacity(mL)
C184100	24/40	100
C182402	24/40	250
C182403	24/40	500
C193502	35/20	250
C193503	35/20	500

#### Accessories:

CC3525 S.S. Clamps for 35/20 or 35/25 ball joint

CS002440 Plastic clamp for 24/40 joint





# CHROMATOGRAPHY COLUMN, HEAVY WALL DESIGN

General purpose column has a Teflon® stopcock and a top outer joint.

For flash chromatography. All Synthware columns are heavy wall designed to increase safety.



Item#	Column O.D. (mm)	Column I.D. (mm)	Effective Length inch(mm)	Joint	Stopcock Bore (mm)
C184171	17	13.4	8(203)	24/40	2
C184172	17	13.4	10(254)	24/40	2
C184173	17	13.4	12(305)	24/40	2
C184261	26	20.0	8(203)	24/40	2
C184262	26	20.0	10(254)	24/40	2
C184263	26	20.0	12(305)	24/40	2
C184264	26	20.0	18(457)	24/40	2
C184321	32	26.0	8(203)	24/40	2
C184322	32	26.0	10(254)	24/40	2
C184323	32	26.0	12(305)	24/40	2
C184324	32	26.0	18(457)	24/40	2
C184461	46	40.0	8(203)	24/40	2
C184462	46	40.0	10(254)	24/40	2
C184463	46	40.0	12(305)	24/40	2
C184464	46	40.0	18(457)	24/40	2
C184603	60	53.0	12(305)	24/40	4
C184604	60	53.0	18(457)	24/40	4
C184605	60	53.0	24(610)	24/40	4

#### Accessories:

CS002440	Plastic clamp for 24/40 joint
S181125	Replacement 2mm Teflon® Plug Only
S181530	Replacement 4mm Teflon® Plug Only

<sup>\*</sup> Since the chromatography column is used with positive air pressure, it's highly recommended that operator uses column behind a safety shield.



#### TLC DEVELOPING TANKS - CYLINDRICAL

Made of glass with lid. Compact size offers good plate visibility and minimal solvent use.

Item#	OD*H (mm)	Joint
T216105	65*105	60/12
T216205	65*205	60/12



# CHROMATOGRAPHY COLUMN, HEAVY WALL DESIGN

General purpose column has a Teflon<sup>®</sup> stopcock and a top outer joint. With a coarse porosity fritted disc to support column packing. The section below disc is carefully minimized to prevent re-mixing of components already separated. All Synthware columns are heavy wall designed to increase safety.

Item#	Column O.D. (mm)	Column I.D. (mm)	Effective Length Inch(mm)	Joint	Stopcock Bore (mm)
C184171C	17	13.4	8(203)	24/40	2
C184172C	17	13.4	10(254)	24/40	2
C184173C	17	13.4	12(305)	24/40	2
C184261C	26	20.0	8(203)	24/40	2
C184262C	26	20.0	10(254)	24/40	2
C184263C	26	20.0	12(305)	24/40	2
C184264C	26	20.0	18(457)	24/40	2
C184321C	32	26.0	8(203)	24/40	2
C184322C	32	26.0	10(254)	24/40	2
C184323C	32	26.0	12(305)	24/40	2
C184324C	32	26.0	18(457)	24/40	2
C184461C	46	40.0	8(203)	24/40	2
C184462C	46	40.0	10(254)	24/40	2
C184463C	46	40.0	12(305)	24/40	2
C184464C	46	40.0	18(457)	24/40	2
C184602C	60	53.0	10(254)	24/40	4
C184603C	60	53.0	12(305)	24/40	4
C184604C	60	53.0	18(457)	24/40	4
C184605C	60	53.0	24(610)	24/40	4



#### Accessories:

CS002440	Plastic clamp for 24/40 joint
S181125	Replacement 2mm Teflon® Plug Only
S181530	Replacement 4mm Teflon® Plug Only

<sup>\*</sup> Since the chromatography column is used with positive air pressure, it's highly recommended that operator uses column behind a safety shield.



#### **COLUMN, CHROMATOGRAPHY WITH RESERVOIR**

With 24/40 outer joint at top. All Synthware columns are heavy wall designed to increase safety.



Item#	Column O.D. (mm)	Column I.D. (mm)	Effective Length Inch(mm)	Joint	PTFE Stopcock Bore(mm)	Capacity of Reservoir (mL)
C371720	17	13.4	8(203)	24/40	2	100
C371730	17	13.4	12(305)	24/40	2	100
C371740	17	13.4	18(457)	24/40	2	250
C372620	26	20.0	8(203)	24/40	2	250
C372625	26	20.0	10(254)	24/40	2	250
C372630	26	20.0	12(305)	24/40	2	250
C372640	26	20.0	18(457)	24/40	2	500
C373220	32	26.0	8(203)	24/40	2	500
C373225	32	26.0	10(254)	24/40	2	500
C373230	32	26.0	12(305)	24/40	2	500
C373240	32	26.0	18(457)	24/40	2	500
C374620	46	40.0	8(203)	24/40	2	500
C374625	46	40.0	10(254)	24/40	2	500
C374630	46	40.0	12(305)	24/40	2	500
C374640	46	40.0	18(457)	24/40	2	500
C376025	60	53.0	10(254)	24/40	4	500
C376030	60	53.0	12(305)	24/40	4	1000
C376040	60	53.0	18(457)	24/40	4	1000
C378020	80	73.0	8(203)	24/40	4	1000
C378040	80	73.0	18(457)	24/40	4	1000

## Accessories:

CS002440	Plastic clamp for 24/40 joint
S181125	Replacement 2mm Teflon® Plug Only
S181530	Replacement 4mm Teflon® Plug Only

<sup>\*</sup> Since the chromatography column is used with positive air pressure, it's highly recommended that operator uses column behind a safety shield.



#### COLUMN, CHROMATOGRAPHY WITH RESERVOIR, FRITTED DISC

With a coarse porosity sealed in fritted disc to support column packing. All Synthware columns are heavy wall designed to increase safety.

ltem#	Column O.D. (mm)	Column I.D. (mm)	Effective Length Inch (mm)	Joint	PTFE Stopcock Bore(mm)	of Reservoir (mL)
C391720C	17	13.4	8(203)	24/40	2	100
C391730C	17	13.4	12(305)	24/40	2	100
C391740C	17	13.4	18(457)	24/40	2	250
C392620C	26	20.0	8(203)	24/40	2	250
C392625C	26	20.0	10(254)	24/40	2	250
C392630C	26	20.0	12(305)	24/40	2	250
C392640C	26	20.0	18(457)	24/40	2	500
C393220C	32	26.0	8(203)	24/40	2	500
C393225C	32	26.0	10(254)	24/40	2	500
C393230C	32	26.0	12(305)	24/40	2	500
C393240C	32	26.0	18(457)	24/40	2	500
C394620C	46	40.0	8(203)	24/40	2	500
C394625C	46	40.0	10(254)	24/40	2	500
C394630C	46	40.0	12(305)	24/40	2	500
C394640C	46	40.0	18(457)	24/40	2	500
C396020C	60	53.0	8(203)	24/40	4	500
C396025C	60	53.0	10(254)	24/40	4	500
C396030C	60	53.0	12(305)	24/40	4	1000
C396040C	60	53.0	18(457)	24/40	4	1000
C396060C	60	53.0	24(610)	24/40	4	1000
C398020C	80	73.0	8(203)	24/40	4	1000
C398025C	80	73.0	10(254)	24/40	4	1000
C398030C	80	73.0	12(305)	24/40	4	1000
C398060C	80	73.0	24(610)	24/40	4	1000



#### Accessories:

CS002440 Plastic clamp for 24/40 joint

S181125 Replacement 2mm Teflon® Plug Only S181530 Replacement 4mm Teflon® Plug Only

<sup>\*</sup> Since the chromatography column is used with positive air pressure, it's highly recommended that operator uses column behind a safety shield.







#### CHROMATOGRAPHY COLUMN, SPHERICAL JOINTS

Spherical joint used with pinch clamp makes quick and tight connection under pressure for flash chromatography. All Synthware columns are heavy wall designed to increase safety.

Item#	Column O.D. (mm)	Column I.D. (mm)	Effective Length Inch(mm)	Joint	PTFE Stopcock Bore (mm)
C195173	17	13.4	12(305)	35/20	2
C195264	26	20.0	18(457)	35/20	2
C195323	32	26.0	12(305)	35/20	2
C195324	32	26.0	18(457)	35/20	2
C195464	46	40.0	18(457)	35/20	2

#### **Accessories:**

CC3525 Clamps for 35/20 ball joint

S181125 Replacement 2mm Teflon® Plug Only

#### CHROMATOGRAPHY COLUMN, FRITTED DISC, SPHERICAL JOINTS

With a coarse porosity fritted disc to support packing material. All Synthware columns are heavy wall designed to increase safety.



Item#	Column O.D. (mm)	Column I.D. (mm)	Effective Length Inch(mm)	Joint	PTFE Stopcock Bore (mm)
C195171C	17	13.4	8(203)	35/20	2
C195172C	17	13.4	10(254)	35/20	2
C195173C	17	13.4	12(305)	35/20	2
C195262C	26	20.0	10(254)	35/20	2
C195264C	26	20.0	18(457)	35/20	2
C195323C	32	26.0	12(305)	35/20	2
C195324C	32	26.0	18(457)	35/20	2
C195463C	46	40.0	12(305)	35/20	2
C195464C	46	40.0	18(457)	35/20	2

#### Accessories:

CC3525 Clamps for 35/20 ball joint

S181125 Replacement 2mm Teflon® Plug Only

<sup>\*</sup> Since the chromatography column is used with positive air pressure, it's highly recommended that operator uses column behind a safety shield.



# **COLUMN, CHROMATOGRAPHY WITH RESERVOIR**

With 35/20 spherical joint.

Item#	Column O.D.	Column I.D.	Effective Length	Joint	PTFE Stopcock	Capacity of
	(mm)	(mm)	Inch(mm)		Bore(mm)	Reservoir(mL)
C381720	17	13.4	8(203)	35/20	2	100
C381730	17	13.4	12(305)	35/20	2	100
C381740	17	13.4	18(457)	35/20	2	250
C382620	26	20.0	8(203)	35/20	2	250
C382625	26	20.0	10(254)	35/20	2	250
C382630	26	20.0	12(305)	35/20	2	250
C382640	26	20.0	18(457)	35/20	2	500
C383220	32	26.0	8(203)	35/20	2	500
C383225	32	26.0	10(254)	35/20	2	500
C383230	32	26.0	12(305)	35/20	2	500
C383240	32	26.0	18(457)	35/20	2	500
C384630	46	40.0	12(305)	35/20	2	500
C384640	46	40.0	18(457)	35/20	2	500



#### Accessories:

CC3525 Clamps for 35/20 ball joint


S181125 Replacement 2mm Teflon® Plug Only

<sup>\*</sup> Since the chromatography column is used with positive air pressure, it's highly recommended that operator uses column behind a safety shield.



#### COLUMN, CHROMATOGRAPHY WITH RESERVOIR, FRITTED DISC

With a coarse porosity fritted disc to support packing ,with 35/20 spherical joint. All Synthware columns are heavy wall designed to increase safety.



Column O.D.	Column I.D.	Effective Length	Joint	PTFE Stopcock	Capacity of
(mm)	(mm)	Inch(mm)		Bore(mm)	Reservoir(mL)
17	13.4	8(203)	35/20	2	100
17	13.4	12(305)	35/20	2	100
17	13.4	18(457)	35/20	2	250
26	20.0	8(203)	35/20	2	250
26	20.0	10(254)	35/20	2	250
26	20.0	12(305)	35/20	2	250
26	20.0	18(457)	35/20	2	500
32	26.0	8(203)	35/20	2	500
32	26.0	10(254)	35/20	2	500
32	26.0	12(305)	35/20	2	500
32	26.0	18(457)	35/20	2	500
46	40.0	12(305)	35/20	2	500
46	40.0	18(457)	35/20	2	500
	O.D. (mm)  17  17  17  26  26  26  26  32  32  32  32  46	O.D. I.D. (mm) (mm)  17 13.4  17 13.4  17 13.4  26 20.0  26 20.0  26 20.0  26 20.0  26 20.0  32 26.0  32 26.0  32 26.0  32 26.0  32 26.0  46 40.0	O.D. (mm)         I.D. (mm)         Length (mm)           17         13.4         8(203)           17         13.4         12(305)           17         13.4         18(457)           26         20.0         8(203)           26         20.0         10(254)           26         20.0         12(305)           26         20.0         18(457)           32         26.0         8(203)           32         26.0         10(254)           32         26.0         12(305)           32         26.0         18(457)           46         40.0         12(305)	O.D. (mm)         I.D. (mm)         Length (nch(mm)           17         13.4         8(203)         35/20           17         13.4         12(305)         35/20           17         13.4         18(457)         35/20           26         20.0         8(203)         35/20           26         20.0         10(254)         35/20           26         20.0         12(305)         35/20           26         20.0         18(457)         35/20           32         26.0         8(203)         35/20           32         26.0         10(254)         35/20           32         26.0         12(305)         35/20           32         26.0         18(457)         35/20           46         40.0         12(305)         35/20	O.D. (mm)         I.D. (mm)         Length (mm)         Stopcock Bore(mm)           17         13.4         8(203)         35/20         2           17         13.4         12(305)         35/20         2           17         13.4         18(457)         35/20         2           26         20.0         8(203)         35/20         2           26         20.0         10(254)         35/20         2           26         20.0         12(305)         35/20         2           26         20.0         18(457)         35/20         2           32         26.0         8(203)         35/20         2           32         26.0         10(254)         35/20         2           32         26.0         10(254)         35/20         2           32         26.0         12(305)         35/20         2           32         26.0         12(305)         35/20         2           32         26.0         18(457)         35/20         2           46         40.0         12(305)         35/20         2

#### Accessories:

CC3525 Clamps for 35/20 ball joint

S181125 Replacement 2mm Teflon® Plug Only

\* Since the chromatography column is used with positive air pressure, it's highly recommended that operator uses column behind a safety shield.



#### CHROMATOGRAPHY COLUMN, MODIFIED

Short column with lower 24/40 joint and hose connection for vacuum. All Synthware columns are heavy wall designed to increase safety.

Item#	Column O.D.(mm)	Length*(mm)	Porosity
F234020C	40	200	Coarse
F234030C	40	300	Coarse
F234030M	40	300	Medium
F236040C	60	400	Coarse
F238530C	90	300	Coarse
F238540C	90	400	Coarse

<sup>\*</sup> Length above fritted disc.



# COLUMN, CHROMATOGRAPHY, TEFLON ® STOPCOCK

With reinforced beaded top. All Synthware columns are heavy wall designed to increase safety.

Item#	Column O.D. (mm)	Column I.D. (mm)	Effective Length Inch(mm)	PTFE Stopcock Bore
				(mm)
C361320	13	10.0	8(203)	2
C361330	13	10.0	12(305)	2
C361340	13	10.0	16(406)	2
C361720	17	13.4	8(203)	2
C361725	17	13.4	10(254)	2
C361730	17	13.4	12(305)	2
C362620	26	20.0	8(203)	2
C362625	26	20.0	10(254)	2
C362630	26	20.0	12(305)	2
C362640	26	20.0	18(457)	2
C363225	32	26.0	10(254)	2
C364640	46	40.0	18(457)	2
C366030	60	53.0	12(305)	4
C366040	60	53.0	18(457)	4
C366060	60	53.0	24(610)	4
C368030	80	73.0	12(305)	4



#### Accessories:

S181125 Replacement 2mm Teflon<sup>®</sup> Plug Only S181530 Replacement 4mm Teflon<sup>®</sup> Plug Only

<sup>\*</sup> Since the chromatography column is used with positive air pressure, it's highly recommended that operator uses column behind a safety shield.



# COLUMN, CHROMATOGRAPHY, TEFLON® STOPCOCK, FRITTED DISC

With reinforced beaded top, coarse porosity fritted disc to support column packing. All Synthware columns are heavy wall designed to increase safety.



Item#	O.D. (mm)	Column I.D. (mm)	Effective Length Inch (mm)	PTFE Stopcock Bore (mm)
C361720C	17	13.4	8(203)	2
C361725C	17	13.4	10(254)	2
C361730C	17	13.4	12(305)	2
C361740C	17	13.4	18(457)	2
C362620C	26	20.0	8(203)	2
C362625C	26	20.0	10(254)	2
C362630C	26	20.0	12(305)	2
C362640C	26	20.0	18(457)	2
C363225C	32	26.0	10(254)	2
C363230C	32	26.0	12(305)	2
C363240C	32	26.0	18(457)	2
C364620C	46	40.0	8(203)	2
C364625C	46	40.0	10(254)	2
C364630C	46	40.0	12(305)	2
C364640C	46	40.0	18(457)	2
C366040C	60	53.0	18(457)	4
C366060C	60	53.0	24(610)	4
C368030C	80	73.0	12(305)	4

#### Accessories:

S181125 Replacement 2mm Teflon® Plug Only S181530 Replacement 4mm Teflon® Plug Only

<sup>\*</sup> Since the chromatography column is used with positive air pressure, it's highly recommended that operator uses column behind a safety shield.

## **CHROMATOGRAPHY**



# FLOW CONTROL ADAPTER, CHROMATOGRAPHY, RODAVISS® JOINT

Flow control adapter for use with column with 24/40 or 45/50 inner Rodaviss® joint. Supplied complete with open top screw cap, loosening cap and O-ring. Adapter has a 0-4mm metering plug.

Item	Joint
C432440	24/40

#### Accessories:

RC2440 24/40 Open Top Screw Cap R202440 24/40 Loosening Ring

R221 #221 O-Rings for24/40 Rodaviss® Joint

S660004 0-4mm high vacuum metering plug and control knob.

(PTFE O-ring at tip)

R010 Replacement Viton® O-rings, size 010

\*Since the chromatography column is used with positive air pressure, it's highly recommended that operator uses column behind a safety shield.



#### RESERVOIR, CHROMATOGRAPHY, RODAVISS®JOINT

Reservoir has a top 24/40 or 45/50 Rodaviss® outer joint for use with flow controller, and the listed size lower inner joint. Supplied complete with open top cap, Vilton® O-ring and loosening ring.

Item#	Capacity (mL)	Lower Inner Joint Size
C414250	250	24/40
C414500	500	24/40

#### Accessories:

RC2440 24/40 Open Top Screw Cap R202440 24/40 Loosening Ring

R221 #221 O-Rings for24/40 Rodaviss® Joint

\*Since the chromatography column is used with positive air pressure, it's highly recommended that operator uses column behind a safety shield.







Used in distillation of very small amount of distillate at lower temperature with high efficiency. Kugelrohr machine required but not supplied.

For the vacuum adapter, see A301420

\$14/	20 ₩	
J	1	
	mı	
1	1	

Item#	Capacity (mL)	Joints	Bulb O.D. (mm)	Overall Height (mm)
D281005	5	14/20	25	80
D281010	10	14/20	31	85
D281015	15	14/20	35	90
D281025	25	14/20	42	98
D281050	50	14/20	48	105
A301420	14/20 \		apter with 8r nection	nm hose

## DISH, CRYSTALLIZING, WITH SPOUTS

Top of each dish is reinforced and fire polished to reduce chipping.



Item#	Approx. Dia. ×Height (mm)	Approx. Capacity (mL)
D290170	80×45	150
D290700	115×65	500
D291200	140×75	900

## **DISTILLATION APPARATUS, MICROSCALE**

Short-path design for microscale application, used with 25mm immersion thermometer, and D27 distillation receiver.



Item#	Thermometer	Joints
	Joint	
D151814	10/18	14/20
D151819	10/18	19/22



#### **DISTILLATION RECEIVER, WITHOUT HOSE CONNECTION**

With the outer and inner joint at 135° angle, used with short-path.

Item#	Joints
D271420	14/20
D272440	24/40



# **DISTILLATION APPARATUS, MICROSCALE, VIGREUX**

With Vigreux Indentations, used with 25mm immersion thermometer, and D27 distillation receiver.

Item#	Thermometer Joint	Joints
D251014	10/18	14/20
D251019	10/18	19/22



#### DISTILLATION APPARATUS, SHORT PATH, VACUUM JACKETED

Vacuum jacketed design for more efficiency. When a thermometer is inserted in the top of this apparatus, the bulb and stem serve as column packing. The close coupled condenser and vacuum connection offer and extremely short condensate travel path. Used with 25mm immersion thermometer, and D27 distillation receiver.

Item#	Thermometer Joint	Joints
D121014	10/18	14/20





#### **DISTILLING RECEIVER**

Supplied with distribution adapter, three 12mL receiver tubes and three plastic joint clip. With 135 $^{\circ}$  angle between top outer joint and lower inner joint.

Item#	Lower Inner Joint Size
D381412	14/20

#### Accessories:

T230012 Receiver Tube, 14/20, 12mL CS001420 Plastic clamp for 14/20 joint



## DISTILLATION APPARATUS, SHORT PATH, VACUUM JACKETED

Used with 25mm immersion thermometer, and D27 distillation receiver.

Item#	Thermometer Joint	Joints
D371418	10/18	14/20



# **DISTILLATION, SHORT PATH WITH 24/40 JOINT**

One-piece design for easy set-up. For the best result, use D272440 distillation receiver. To be used with 25mm immersion thermometer.

Item#	Thermometer	Joints
	Joint	
D261024	10/18	24/40



## DISTILLING HEAD, SHORT PATH, FOR VOLATILE SOLVENTS

With the condenser being a combination of a cold coil and Leibig. Top outer joint is a 10/18 for use with a 50mm immersion thermometer. For best result, use D272440.

Item#	Lower	Тор
	Inner	Thermometer
	Joint Size	Joint
D531024	24/40	10/18

## DISTILLING HEAD, SHORT PATH, FOR VOLATILE DISTILLANTS

Same as above, but with Vigreux Indentations. Top outer joint is a 10/18 for use with a 50mm immersion thermometer.

Item#	Lower Inner Joint Size	Top Thermometer Joint
D541024	24/40	10/18





## **DISTILLING HEAD**

Thermometer joint is 10/18 for 76mm immersion thermometer. Side arm is at  $75^{\circ}$  angle.

Item#	Lower Inner Joint Size	Top Thermometer Joint	Jacket Length (mm)
D304150	24/40	10/18	150
D304250	24/40	10/18	250
D304400	24/40	10/18	400



## **DISTILLATION RECEIVER, WITH HOSE CONNECTION**

Cow-type design having three receivers spaced 40° apart.105° angle between top outer joint and lower inner joins.

Item#	Joints
D681420	14/20
D681922	19/22
D682440	24/40



#### **DISTILLATION COW RECEIVER**

Designed for microscale application. With one female joint and four drip-tip male joints.

Item#	Joints
D161420	14/20



## DISTILLING RECEIVER, GRADUATED, WITH HOOKS

Centrifuge tube shaped receiver with an upper standard taper joint.

Item#	Joint	Capacity(mL)
T230012	14/20	12
T230015	14/20	15



#### **DISTILLING, COW RECEIVER, GRADUATED**

Tubes are graduated from 0-3mL in 0.2mL subdivisions.

Item#	Joint
D351403	14/20



## **DISTILLATION RECEIVER, WITH HOSE CONNECTION**

Cow-type design having three receivers spaced 40° apart. 105° angle between top outer joint and lower inner joints.

Item#	Joints
D191420	14/20
D191922	19/22
D192440	24/40



#### **DISTILLATION APPARATUS, VACUUM**

10/18 joint on side tube accommodates 25mm immersion thermometer.

Item#	Joints	Other Joints
D101410	10/18	14/20
D101910	10/18	19/22
D101414	14/20	14/20





## **DISTILLATION RECEIVING SET**

Designed without hose connection to be used with D10 distillation apparatus.

Item#	Item Type	Joints
A581420	Vacuum Adapter	14/20
D201414	Cow Receiver	14/20
A581922	Vacuum Adapter	19/22
D201922	Cow Receiver	19/22

#### Accessories:

CS001420	Plastic clamp for 14/20 joint
CS001922	Plastic clamp for 19/22 joint



#### **DISTILLATION RECEIVING SET**

Rotating cow receiver allows four flasks to be progressively filled.

Item#	Item Type	Joints
A551420	Distribution Adapter	14/20
D201414	Cow Receiver	14/20
A551922	Distribution Adapter	19/22
D201922	Cow Receiver	19/22
A552440	Distribution Adapter	24/40
D202424	Cow Receiver	24/40

#### **Accessories:**

CS001420	Plastic clamp for 14/20 joint
CS001922	Plastic clamp for 19/22 joint
CS002440	Plastic clamp for 24/40 joint



# **DISTRIBUTION RECEIVER, VERTICAL ORIENTATION**

Rotating distillation receiver allows four fractions to be collected.

Vacuum adapter has a vertical orientation.

Item#	Item Type	Joints
A592440	Vacuum Adapter	24/40
D202424	Cow Receiver	24/40

#### Accessory:

CS002440 Plastic clamp for 24/40 joint



## DISTILLATION HEAD, VIGREUX, MICRO

Distillation head with condenser sealed to a Vigreux column.

Vacuum adapter has an outer joint and accepts a distribution adapter (D201414).

To be used with a 25mm immersion thermometer

Item#	Joint Size	Thermomete r joint	Approx. Height× Width (mm)
D141014	14/20	10/18	195×185



#### DISTILLATION HEAD, JACKETED, VIGREUX, MICRO

Similar to D14 but with the Vigreux column vacuum jacketed to improve distillation performance. To be used with D201414 distribution adapter.

Item#	Joint Size	Thermomete r joint	Approx. Height ×Width (mm)
D171014	14/20	10/18	195×190



# **DISTILLATION HEAD, VIGREUX, JACKETED**

Vacuum jacketed Vigreux distillation head having a sealed on condenser, braced for strength. Vacuum adapter has an inner joint and a sealed in drip tip. To be used with a 25mm immersion thermometer

Item#	Joints	Column Height (mm)	Thermometer joint	Approx. Height×Width (mm)
D211100	14/20	100	10/18	200×180
D211150	14/20	150	10/18	250×180
D214200	24/40	200	10/18	325×350
D214300	24/40	300	10/18	425×350





# **DISTILLATION APPARATUS, LARGE SCALE**

One-piece design. With 10/18 thermometer joint and high efficiency cooling jacket. To be used with 50mm immersion thermometer with 10/18 joint.

Item#	Joints
D502440	24/40



## DRYING CHAMBER, ABDERHALDEN

Drying samples for elemental analysis. Sample is placed in a vial which is placed into drying chamber. Under vacuum and gentle heat created by refluxing in outer jacket of low boiling point solvents.

Item#	Upper Joint	Lower Joint	Drying Chamber Joint
D222434	24/40	24/40	34/45



## **DESICCANT FLASK**

Choice of Teflon® stopcock.

Item#	Joint	Stopcock
D133424	34/45	2mm (PTFE)
_		

#### Accessory:

S181125 Replacement 2mm Teflon® Plug Only



#### **DISTILLATION HEAD, MICROSCALE**

With 2mm glass stopcock and 24/40 joint. Supplied with a special 25mL long-neck flask for small volume efficiency.

Item#	Joints	Hose O.D. mm	
D112440G	24/40	10	
Accessories:			
DF302425	Flask, round bottom, long neck 25mL		
S461230	Replacement 2mm Glass Plug Only		



## DISTILLATION RECEIVER, DEAN STARK

For easy separation of water from reaction or distillation system. Graduated with 2mm Teflon® stopcock or 2mm glass stopcock.

Item#	Capacity (mL)	Joints	Stopcock (mm)	Approx. Height×Width (mm)
D451414	5	14/20	2, PTFE	205×65
D451410	10	14/20	2, PTFE	190×65
D451910	10	19/22	2, PTFE	190×75
D452410	10	24/40	2, PTFE	275×95
D452424	20	24/40	2, PTFE	325×95
D452910	10	29/42	2, PTFE	275×95
D452920	20	29/42	2, PTFE	325×95



#### Accessories:

S181125 Replacement 2mm Teflon® Plug Only

#### **DISTILLATION RECEIVER, DEAN STARK**


Similar to D451414 above but with the uptake tube vacuum jacketed to improve distillation performance. The jacket eliminates the possibility of condensation or recrystallization of distillate in the sidearm. With 2mm PTFE stopcock.

Item#	Capacity (mL)	Joints	Stopcock (mm)	Approx. Height×Width (mm)
D441405	5	14/20	2, PTFE	205×65
D441410	10	14/20	2, PTFE	190×65
D442410	10	24/40	2, PTFE	275×95
D442420	20	24/40	2, PTFE	275×95



#### Accessory:

S181125 Replacement 2mm Teflon® Plug Only



## CONDENSER, FOR SOXHLET EXTRACTORS

Allihn reflux condenser with a water cooled inner drip joint at bottom.

Item#	Jacket Length ( mm)	Joint	Overall Height (mm)
C243445	190	34/45	275
C244500	260	45/50	365
C245550	300	55/50	405



# **EXTRACTOR, SOXHLET**

Extractor body only.

Item#	Upper Joint	Lower Joint
E103424	34/45	24/40
E104524	45/50	24/40
E105550	55/50	24/40

## **EXTRACTION THIMBLE, GLASS**

All glass extraction thimble permits viewing extraction process and subsequent weighing. C-Coarse, XC-Extra Coarse. Small thimble is used with **C243445** and **E103424**; Medium thimble is used with **C244500** and **E104524**; Large thimble is used with **C245550** and **E105550**.



Item#	Fits Extractor Size	O.D.× Height (mm)	Porosity
E112585C	Small	25×85	С
E112585X	Small	25×85	XC
E113590C	Medium	35×90	С
E113590X	Medium	35×90	XC
E114513C	Large	45×130	С
E114513X	Large	45×130	XC



#### **SNYDER DISTILLATION COLUMN**

For use with Kuderna-Danish flask.

Item#	Joints	Column Height (mm)	Overall Height (mm)
C302440	24/40	150	300



#### **KUDERNA-DANISH FLASK**

Top joint is a 24/40 outer while the lower joint is a 19/22 inner.

Item#	Flask Capacity (mL)
F984250	250
F984500	500

#### Accessories:

CS001922	Plastic clamp for 19/22 joint
CS002440	Plastic clamp for 24/40 joint



## **CONCENTRATOR TUBE, GRADUATED**

Graduated concentrator tubes for use with Kuderna-Danish evaporative set-ups. Tube can be stoppered for storage. Overall height is 100mm for 10mL, and 170mm for the 25mL.

Item#	Capacity (mL)	Joint Size	Subdivisions (mL)
C291910	10	19/22	0 to 1mL in 0.1, 2 to 10mL in 1.0
C291925	25	19/22	0 to 1mL in 0.1, 2 to 25mL in 1.0





#### FILTRATION APPARATUS, 47MM FRITTED, 40/35

Using 47mm membranes for filtering corrosive solutions, particulate removal from HPLC solvents, and filtration analysis with solid phase extraction disks. Support base has a sealed-in coarse porosity fritted disc. Complete assembly includes a 300mL graduated funnel, aluminum clamp, support base and I liter filtering flask.

Item#	Description		
F10401L	Complete Support Assembly		
Replacement Components:			
F100001	Funnel, 47mm, 300mL Graduated		
F100002	Clamp, 47mm aluminum		
F100003	Base, 47mm Fritted Support, 40/35		
F100004	Flask, 1L Filtering, 40/35		



## FILTRATION APPARATUS, 47MM STAINLESS STEEL, 40/35

Using 47mm membranes for filtering corrosive solutions, particulate removal from HPLC solvents, and filtration analysis with solid phase extraction disks. Support base has removable 47mm stainless steel support screen for use with viscous or proteinaceous solutions. Complete assembly includes a 300mL graduated funnel, aluminum clamp, support base and I liter filtering flask.



Item#	Description
F10401LA	Complete Support Assembly
Replacement	Components:
F100001	Funnel, 47mm, 300mL Graduated
F100002	Clamp, 47mm aluminum
F100003A	Base, 47mm SS Screen Support
F100004	Flask, 1L Filtering, 40/35
F100007	Stainless Steel Screen for base support



# FLASK, ROUND BOTTOM, SINGLE NECK

Heavy wall design. All sizes listed below are hand-blown from tubing to ensure uniform wall thickness.

Capacity				
Item#	(mL)	Joint		
F301405	5	14/20		
F301410	10	14/20		
F301910	10	19/22		
F301425	25	14/20		
F301925	25	19/22		
F302425	25	24/40		
F301450	50	14/20		
F301450 F301950	50	19/22		
F301950 F302450	50	24/40		
F302450 F301100	100	14/20		
	100	19/22		
F309100				
F304100	100	24/40		
F308100	100	29/42		
F301200	200	14/20		
F309200	200	19/22		
F304200	200	24/40		
F309250	250	19/22		
F304250	250	24/40		
F308250	250	29/42		
F301300	300	14/20		
F309300	300	19/22		
F304300	300	24/40		
F309500	500	19/22		
F304500	500	24/40		
F308500	500	29/42		
F303450	500	34/45		
F304000	1000	24/40		
F30291L	1000	29/42		
F30242L	2000	24/40		
F30292L	2000	29/42		
F30452L	2000	45/50		





## **FLASK, FLAT BOTTOM**

Heavy wall single neck, flat bottom flask with an outer joint. Heavy wall design. All sizes listed below are hand-blown from tubing to ensure uniform wall thickness.

Capacity (mL)	Joint
50	24/40
100	24/40
125	24/40
250	24/40
300	24/40
500	24/40
1000	24/40
1000	29/42
	50 100 125 250 300 500 1000



# FLASK, ROUND BOTTOM, SPHERICAL JOINT

Heavy wall design. All sizes listed below are hand-blown from tubing to ensure uniform wall thickness.

Item#	Capacity (mL)	Joint
F527500	500	35/20
F527000	1000	35/20
F52702L	2000	35/20



# FLASK, ROUND BOTTOM, THREADED INLET

With a threaded side port for insertion of thermometer or bleed tubes, having an O.D. between 5mm and 7.5mm. Heavy wall design. All sizes listed below are hand-blown from tubing to ensure uniform wall thickness.

Item#	Capacity (mL)	Joint
F141425	25	14/20
F141450	50	14/20
F149100	100	19/22
F144100	100	24/40
F141250	250	14/20
F149250	250	19/22
F144250	250	24/40
F144500	500	24/40



#### Accessories:

RC009 Nylon<sup>®</sup> cap

R107 Replacement Viton® O-rings, Size 107

# FLASK, ROUND BOTTOM WITH HOOKS

Heavy wall design.

Item#	Capacity (mL)	Joint
F331405	5	14/20
F331410	10	14/20
F331425	25	14/20
F331450	50	14/20
F339100	100	19/22



TH018 S.S. Springs, 18mm





#### FLASK, RECOVERY

Heavy wall design. All sizes listed below are hand-blown from tubing to ensure uniform wall thickness.

Item#	Capacity (mL)	Joint
F311405	5	14/20
F311410	10	14/20
F311910	10	19/22
F311425	25	14/20
F311925	25	19/22
F312425	25	24/40
F311450	50	14/20
F311950	50	19/22
F312450	50	24/40
F311100	100	14/20
F319100	100	19/22
F314100	100	24/40
F318100	100	29/42
F311200	200	14/20
F314200	200	24/40
F311250	250	14/20
F319250	250	19/22
F314250	250	24/40
F318250	250	29/42
F314500	500	24/40
F318500	500	29/42
F314000	1000	24/40
F31291L	1000	29/42

## **FLASK, EVAPORATION**

Low profile design sits upright on bench and also provides for easy product access with a spatula. The unique flask shape is excellent for the controlled evaporation of foaming solvents such as toluene or xylene on a rotary evaporator.



Item#	Capacity (mL)	Joint
F791450	50	14/20
F791100	100	14/20
F794100	100	24/40
F794200	200	24/40
F791250	250	14/20
F794250	250	24/40
F798250	250	29/42
F794500	500	24/40
F794000	1000	24/40



# FLASK, PEAR SHAPED, SINGLE NECK

Heavy wall design.

Item#	Capacity( mL )	Joint
F321405L	5	14/20
F321410L	10	14/20
F321415L	15	14/20
F321225L	25	14/20
F329225L	25	19/22
F321250L	50	14/20
F329250L	50	19/22
F322450L	50	24/40
F321100L	100	14/20
F329100L	100	19/22
F324100L	100	24/40
F321200L	200	14/20
F324200L	200	24/40



# FLASK, TWO NECK, PEAR SHAPED

Pear shape with joints. Heavy wall design.

Item#	Capacity (mL)	Center Joint	Side Joint
F341105	5	14/20	14/20
F341110	10	14/20	14/20
F341115	15	14/20	14/20
F341125	25	14/20	14/20
F341150	50	14/20	14/20
F341100	100	14/20	14/20
F341200	200	14/20	14/20





# FLASK, TWO NECK, ANGLED

Round bottom with joints. Heavy wall design. All sizes listed below are hand-blown from tubing to ensure uniform wall thickness.

Item#	Capacity	Center	Side Joint
	(mL)	Joint	
F411110	10	14/20	14/20
F411125	25	14/20	14/20
F411925	25	19/22	14/20
F419925	25	19/22	19/22
F411150	50	14/20	14/20
F419950	50	19/22	19/22
F414150	50	24/40	14/20
F414450	50	24/40	24/40
F411100	100	14/20	14/20
F411900	100	19/22	14/20
F419900	100	19/22	19/22
F414100	100	24/40	14/20
F419100	100	24/40	19/22
F414400	100	24/40	24/40
F411250	250	14/20	14/20
F410250	250	19/22	14/20
F419250	250	19/22	19/22
F414251	250	24/40	14/20
F414259	250	24/40	19/22
F414250	250	24/40	24/40
F411501	500	19/22	14/20
F414501	500	24/40	14/20
F414504	500	24/40	24/40
F415501	500	29/42	24/40
F415502	500	29/42	29/42
F41611L	1000	24/40	14/20
F41621L	1000	24/40	19/22
F41241L	1000	24/40	24/40
F41641L	1000	29/42	29/42



# FLASK, THREE NECK, ANGLED

Round bottom with joints. Heavy wall design. All sizes listed below are hand-blown from tubing to ensure uniform wall thickness.

from tubing to ensure uniform wall thickness.			
Item#	Capacity (mL)	Center Joint	Side Joint
F431110	10	14/20	14/20
F431125	25	14/20	14/20
F439925	25	19/22	19/22
F431150	50	14/20	14/20
F439150	50	19/22	14/20
F439950	50	19/22	19/22
F434150	50	24/40	14/20
F434950	50	24/40	19/22
F434450	50	24/40	24/40
F431100	100	14/20	14/20
F439100	100	19/22	14/20
F439900	100	19/22	19/22
F434100	100	24/40	14/20
F434900	100	24/40	19/22
F434400	100	24/40	24/40
F431250	250	14/20	14/20
F430250	250	19/22	14/20
F439250	250	19/22	19/22
F432250	250	24/40	19/22
F434250	250	24/40	24/40
F431500	500	14/20	14/20
F439500	500	19/22	19/22
F430500	500	24/40	19/22
F434500	500	24/40	24/40
F434524	500	45/50	24/40
F43401L	1000	24/40	24/40
F431045	1000	45/50	24/40
F43242L	2000	24/40	24/40
F43542L	2000	45/50	24/40





# FLASK, THREE NECK, VERTICAL

Round bottom with joints. Heavy wall design. All sizes listed below are hand-blown from tubing to ensure uniform wall thickness.

Item#	Capacity	Center	Side Joint
	(mL)	Joint	
F441150	50	14/20	14/20
F449950	50	19/22	19/22
F441100	100	14/20	14/20
F449100	100	19/22	14/20
F449900	100	19/22	19/22
F444100	100	24/40	14/20
F444900	100	24/40	19/22
F444400	100	24/40	24/40
F441250	250	14/20	14/20
F442250	250	24/40	19/22
F444250	250	24/40	24/40
F441500	500	14/20	14/20
F449500	500	19/22	19/22
F440500	500	24/40	19/22
F444500	500	24/40	24/40
F446500	500	29/42	24/40
F448500	500	29/42	29/42
F444000	1000	24/40	24/40
F44841L	1000	29/42	24/40
F44341L	1000	34/45	24/40
F44451L	1000	45/50	24/40
F44242L	2000	24/40	24/40
F44842L	2000	29/42	24/40
F44292L	2000	29/42	29/42
F44342L	2000	34/45	24/40
F44542L	2000	45/50	24/40



# FLASK, ROUND BOTTOM, 4-NECK, ANGLED

Heavy wall design. All sizes listed below are hand-blown from tubing to ensure uniform wall thickness.

Item#	Capacity (mL)	Center Joint	Side
			Joint
F221125	25	14/20	14/20
F221150	50	14/20	14/20
F221100	100	14/20	14/20
F221250	250	14/20	14/20
F224250	250	24/40	24/40
F221500	500	14/20	14/20
F224500	500	24/40	24/40
F222500	500	29/42	24/40
F224000	1000	24/40	24/40



# FLASK, ROUND BOTTOM, 3-NECK BOTTOM OUTLET

Lower outlet is a 4mm straight bore Teflon® stopcock.

Item#	Capacity (mL)	Center Joint	Side
			Joint
F424450	500	24/40	24/40
F42441L	1000	24/40	24/40
F42442L	2000	24/40	24/40
F42542L	2000	45/50	24/40

## Accessory:

S181530 Replacement 4mm Teflon® Plug Only





## FLASK, ROUND BOTTOM 4-NECK, WITH THREADED SIDE ARM

Round bottom, four-neck flask with standard taper outer joints and a thermometer joints. Supplied complete with a compression cap and Viton® O-ring. For insertion of plan thermometers or bleed tubes having an O.D. between 5.0-7.0 mm.



Item#	Capacity (mL)	Center Joint	Side Joints
F714500	500	24/40	24/40
F71241L	1000	24/40	24/40
F71842L	2000	29/42	24/40
F71542L	2000	45/50	24/40

## Accessories:

RC009 Nylon® caps

R107 Replacement Viton® O-rings, Size 107

## FLASK, ROUND BOTTOM, 4-NECK

With identical vertical side joints.



Item#	Capacity (mL)	Center Joint	Side Joints
F214250	250	24/40	24/40
F214500	500	24/40	24/40
F212500	500	29/42	24/40
F218500	500	29/42	29/42
F214000	1000	24/40	24/40
F21841L	1000	29/42	24/40
F21842L	2000	29/42	24/40
F21342L	2000	34/45	24/40

<sup>\*</sup>All sizes including 2L flasks are hand-blown from tubing to ensure heavy and uniform wall.

<sup>\*</sup> All sized including 2L flasks are hand-blown from tubing to ensure heavy and uniform wall.



# FLASK, ERLENMEYER

With joint. Stopper is not supplied.

Item#	Joint	Capacity(mL)
F661405	14/20	5
F661410	14/20	10
F661425	14/20	25
F661450	14/20	50
F661950	19/22	50
F662450	24/40	50
F662950	29/42	50
F661125	14/20	125
F669125	19/22	125
F664125	24/40	125
F664250	24/40	250
F669250	29/42	250
F664500	24/40	500
F669500	29/42	500
F664000	24/40	1000
F668000	29/42	1000



# FLASK, FILTERING, WITH JOINT

Heavy wall design made from tubing to ensure excellent quality with 10 mm hose connection

Item#	Capacity (mL)	Joint
F724250	250	24/40
F724500	500	24/40
F724000	1000	24/40



<sup>\*</sup>All sizes including 1L flasks are hand-blown from tubing to ensure heavy and uniform wall.



# TUBE, STORAGE, HIGH VACUUM VALVE

Supplied with high vacuum valve with PTFE O-ring at tip and PTFE wiper ("umbrella") to protect Vilton® O-ring on shaft.



Item#	Capacity (mL)	Valve Size	Tube O.D.× Length (mm)
F580025	25	0-4mm	26×110
F580825	25	0-8mm	26×110
F580050	50	0-4mm	28×120
F580850	50	0-8mm	28×120
F580100	100	0-4mm	40×165
F588100	100	0-8mm	40×165
F588250	250	0-8mm	60×185

S600004	Replacement 0-4mm high vacuum plug and	
	control knob. (PTFE O-ring at tip)	
S600008	Replacement 0-8mm high vacuum plug and	
	control knob. (PTFE O-ring at tip)	
R010	Viton® O-ring for 0-4mm high vacuum plug shaft	
R110	Viton® O-ring for 0-8mm high vacuum plug shaft	



## FLASK, MODIFID SCHLENKN TUBE

Choice of either 2mm glass stopcock, 2mm Teflon® stopcock or 0-4mm high vacuum valve.

F901410       10       14/20       Teflon®         F901425       25       14/20       Teflon®         F901450       50       14/20       Teflon®         F901950       50       19/22       Teflon®         F902450       50       24/40       Teflon®	า <sup>®</sup> า <sup>®</sup>
F901450 50 14/20 Teflon <sup>®</sup> F901950 50 19/22 Teflon <sup>®</sup>	n <sup>®</sup>
F901950 50 19/22 Teflon <sup>®</sup>	
	1 <sup>®</sup>
F902450 50 24/40 Teflon <sup>®</sup>	
F901100 100 14/20 Teflon <sup>®</sup>	
F909100 100 19/22 Teflon <sup>®</sup>	ı®
F904100 100 24/40 Teflon <sup>®</sup>	)®
F901200 200 14/20 Teflon <sup>®</sup>	
F909200 200 19/22 Teflon <sup>®</sup>	
F904200 200 24/40 Teflon <sup>®</sup>	
F904500 500 24/40 Teflon <sup>®</sup>	)®
F904000 1000 24/40 Teflon®	n®
F901410G 10 14/20 Glass	ss
F901425G 25 14/20 Glass	SS
F901450G 50 14/20 Glass	SS
F901950G 50 19/22 Glass	ss
F902450G 50 24/40 Glass	ss
F901100G 100 14/20 Glass	SS
F909100G 100 19/22 Glass	SS
F904100G 100 24/40 Glass	SS
F901200G 200 14/20 Glass	SS
F904200G 200 24/40 Glass	SS
F904500G 500 24/40 Glass	SS
F904000G 1000 24/40 Glass	SS
F901425H 25 14/20 HV Valve	lve
F901450H 50 14/20 HV Valve	lve
F901950H 50 19/22 HV Valve	lve
F902450H 50 24/40 HV Valve	lve
F901100H 100 14/20 HV Valve	lve
F909100H 100 19/22 HV Valve	lve
F904100H 100 24/40 HV Valve	lve
F901200H 200 14/20 HV Valve	lve
F909200H 200 19/22 HV Valve	lve
F904200H 200 24/40 HV Valve	
F904500H 500 24/40 HV Valve	lve
F904000H 1000 24/40 HV Valve	lve







S181125	Replacement 2mm Teflon® Plug Only
S461230	Replacement 2mm Glass Plug Only
S691230	Replacement S.S. Retention for 2mm Glass
S600004	0-4mm high vacuum plug and control knob.
	(PTFE O-ring at tip)
R010	Vilton® O-ring for 0-4mm high vacuum plug shaft



## **TUBE, STORAGE WITH OUTER JOINT**

Supplied with high vacuum valve with PTFE O-ring at tip.



Item#	Capacity (ml)	Joint	Valve Size	Tube O.D.×Length (mm)
F761425	25	14/20	0-4mm	26×110
F761450	50	14/20	0-4mm	28×120
F762450	50	24/40	0-4mm	28×120
F761100	100	14/20	0-4mm	40×165
F764100	100	24/40	0-4mm	40×165
F761108	100	14/20	0-8mm	40×165
F764108	100	24/40	0-8mm	40×165
F764258	250	24/40	0-8mm	60×185
F764358	350	24/40	0-8mm	70×200

#### **Accessories**

S600004	Replacement 0-4mm high vacuum plug and control knob. (PTFE O-ring at tip)
S600008	Replacement 0-8mm high vacuum plug and control knob. (PTFE O-ring at tip)
R010	Viton® O-ring for 0-4mm high vacuum plug shaft
R110	Viton® O-ring for 0-8mm high vacuum plug shaft

## FLASK, STORAGE WITH OUTER JOINT

Supplied with high vacuum valve with PTFE O-ring at tip.



Capacity (mL)	Joint	Valve Size
10	14/20	0-4mm
25	14/20	0-4mm
50	14/20	0-4mm
100	14/20	0-4mm
100	24/40	0-4mm
250	14/20	0-4mm
250	24/40	0-4mm
500	14/20	0-4mm
500	24/40	0-4mm
500	24/40	0-8mm
1000	24/40	0-8mm
	(mL) 10 25 50 100 100 250 250 250 500 500	(mL)  10  14/20  25  14/20  50  14/20  100  14/20  100  24/40  250  14/20  250  24/40  500  14/20  500  24/40  500  24/40

S600004	Replacement 0-4mm high vacuum plug and
3000004	control knob. (PTFE O-ring at tip)
S600008	Replacement 0-8mm high vacuum plug and
5600006	control knob. (PTFE O-ring at tip)



## FLASK, SOLVENT TRANSFER/STORAGE

Item#	Capacity (mL)	Joint	Valve Size
F484250	250	24/40	0-4mm
F484258	250	24/40	0-8mm
F481500	500	14/20	0-4mm
F484500	500	24/40	0-4mm
F484508	500	24/40	0-8mm
F484000	1000	24/40	0-4mm
F484008	1000	24/40	0-8mm



#### Accessories:

S600004

Replacement 0-4mm high vacuum plug and control knob. (PTFE O-ring at tip)

Replacement 0-8mm high vacuum plug and control knob. (PTFE O-ring at tip)

R010

Viton® O-ring for 0-4mm high vacuum plug shaft

Viton® O-ring for 0-8mm high vacuum plug shaft

## FLASK, HIGH VACUUM VALVE

Supplied with high vacuum valve with PTFE O-ring at tip and PTFE wiper( "umbrella") to protect Vilton® O-ring on shaft..

Item#	Capacity( mL)	Valve Size
F490010	10	0-4mm
F490050	50	0-4mm
F490100	100	0-4mm
F490250	250	0-4mm
F490258	250	0-8mm
F490500	500	0-4mm
F49081L	1000	0-8mm



S600004	0-4mm high vacuum plug and control knob.	
	(PTFE O-ring at tip)	
S600008	0-8mm high vacuum plug and control knob.	
	(PTFE O-ring at tip)	
R010	Viton® O-ring for 0-4mm high vacuum plug shaft	
R110	Viton® O-ring for 0-8mm high vacuum plug shaft	



## FLASK, REACTION, HIGH VACUUM VALVE

Supplied with high vacuum valve with PTFE O-ring at tip and PTFE wiper to protect Vilton® O-ring on shaft.



Item#	Capacity (mL)	Joint	Valve Size
F541050	50	14/20	0-4mm
F541950	50	19/22	0-4mm
F541100	100	14/20	0-4mm
F549100	100	19/22	0-4mm
F544100	100	24/40	0-4mm
F541250	250	14/20	0-4mm
F549250	250	19/22	0-4mm
F544250	250	24/40	0-4mm
F544500	500	24/40	0-4mm
F54241L	1000	24/40	0-4mm

Accessory:

S600004

0-4mm high vacuum plug and control knob.

(PTFE O-ring at tip)

## FLASK, REACTION TUBE, HIGH VACUUM VALVE

Supplied with high vacuum valve with PTFE o-ring at tip and PTFE wiper ("umbrella") to protect Vilton<sup>®</sup> O-ring on shaft.



Item#	Capacity (mL)	Joint	Valve Size
F561025	25	14/20	0-4mm
F561050	50	14/20	0-4mm
F561100	100	14/20	0-4mm
F564100	100	24/40	0-4mm
F564250	250	24/40	0-4mm
F564350	350	24/40	0-4mm

Accessories:

S600004 0-4mm high vacuum plug and control knob.

(PTFE O-ring at tip)

R010 Viton® O-ring for 0-4mm high vacuum plug shaft



## FLASK, REACTION, WITH GLASS STOPCOCK

With 2mm glass stopcock. With spring retention device for smooth turning purpose.

Item#	Capacity (mL)	Joint
F531050	50	14/20
F531100	100	14/20
F539100	100	19/22
F534100	100	24/40
F531250	250	14/20
F534250	250	24/40
F534500	500	24/40



Accessories:

S461230 Replacement 2mm Glass Plug Only
Replacement S.S. Retention for 2mm Glass

S691230 Stopcock

#### REPLACEMENT STAINLESS STEEL RETENTION KIT

Item#	Plug Size(mm)
S691230	12/30
S691656	16.2/56
S691740	17/40

## FLASK, REACTION, 2-NECK

With a 2mm glass stopcock having a constant pressure retention device.

Capacity (mL)	Joints				
50	14/20				
100	14/20				
100	19/22				
100	24/40				
250	24/40				
500	24/40				
	Capacity (mL) 50 100 100 100 250				



**Accessories:** 

S461230 Replacement 2mm Glass Plug Only
Replacement S.S. Retention for 2mm Glass

S691230 stopcock

CRUCIBLE, GOOCH, LOW FORM

Item#	Capacity (mL)	Frit O.D. (mm)	Porosity
F771520M	15	20	medium
F773030C	30	30	coarse
F773030M	30	30	medium



# **SCHLENK TUBE, FUNNEL, FILTER**

## **FLASK, REACTION TUBE**

With an outer joint and 2mm glass stopcock having a constant pressure retention device.



Item#	Capacity (mL)	Joint
F891410	10	14/20
F891425	25	14/20
F891450	50	14/20
F891950	50	19/22
F892450	50	24/40
F891100	100	14/20
F894100	100	24/40
F894200	200	24/40
F894250	250	24/40

## **Accessories:**

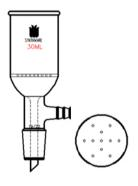
S461230 Replacement 2mm Glass Plug Only

Replacement S.S. Retention for 2mm

Glass stopcock



# FILTER FUNNEL, BUCHNER, INNER JOINT, PERFORATED PLATE



Item#	Glass Disc Size	Capacity	Joint
	(mm)	(mL)	
F963014	32	30	14/20
F963024	32	30	24/40
F964014	42	60	14/20
F964024	42	60	24/40
F966024	60	150	24/40
F969024	90	600	24/40



# FILTER FUNNEL, PERFORATED PLATE

Disc of O.D. is 24mm.





Item#	Joint	O.D. (mm)
F932450	24/40	50
F932475	24/40	75
F932490	24/40	90



## **FILTER FUNNEL**

O.D. of Disc is 24mm.

Item#	Joint	O.D. (mm)	Porosity
F752450C	24/40	50	С
F752450M	24/40	50	М
F752475C	24/40	75	С
F752475M	24/40	75	М
F752490C	24/40	90	С
F752490M	24/40	90	М



## **FUNNEL, POWDER**

Funnels have 60° side angle and a standard taper inner joint.

	<u> </u>	<u>'</u>
Item#	Top Dia. (mm)	Joint Size
F182450	50	24/40
F182475	75	24/40
F184100	100	24/40
F188100	100	29/42



## FUNNEL, POWDER, FLATTENED SIDE

Funnels have 60° angled side with a standard taper inner joint.

Item#	Top Dia. (mm)	Joint Size
F191450	50	14/20
F191950	50	19/22
F192475	75	24/40
F192975	75	29/42
F194100	100	24/40
F198100	100	29/42



# **FUNNEL, POWDER, 60° OFFSET**

For use with multi-neck flasks.

Item#	Joint	Approx. Diameter at Top (mm)
F392475	24/40	75
F394100	24/40	100





## **FUNNEL, SOLVENT ADDITION**

Design of funnel permits addition of solvents to flash chromatography columns without disturbing the silica-gel/packing layer. Lower end of the funnel is closed and the stem has a series of small holes through which the solvent drains. Top of the funnel is 90mm in diameter with the stem size as listed.

Item#	Stem O.D.× length (mm)
F291275	12×75 *
F291210	12×100 *
F291975	19×75 *
F291910	19×100 *
F292810	28×100 **
F292812	28×125 **

<sup>\*</sup> Fit column with 24/40 joint or 35/20 joint.

## FILTER FUNNEL, BUCHNER, INNER JOINT

Not recommended for filtration where pressure would exceed 15psi.



Item#	Capacity (mL)	Joint	Frit O.D. (mm)	Porosity
F362014C	15	14/20	20	С
F362014M	15	14/20	20	М
F362019C	15	19/22	20	С
F362019M	15	19/22	20	М
F362024C	15	24/40	20	С
F362024M	15	24/40	20	М
F363014C	30	14/20	30	С
F363014M	30	14/20	30	М
F363019C	30	19/22	30	С
F363019M	30	19/22	30	М
F363024C	30	24/40	30	С
F363024M	30	24/40	30	М
F364014C	60	14/20	40	С
F364014M	60	14/20	40	М
F364019C	60	19/22	40	С
F364019M	60	19/22	40	М
F364024C	60	24/40	40	С
F364024M	60	24/40	40	М
F366024C	150	24/40	60	С
F366024M	150	24/40	60	М
F366029C	150	29/42	60	С
F366029M	150	29/42	60	М
F368024C	350	24/40	80	С
F368024M	350	24/40	80	М
F369024C	600	24/40	90	С
F369024M	600	24/40	90	М

<sup>\*\*</sup> Fit column with large joint like 45/50 standard or 50/30 spherical joint.

## FILTER FUNNEL, BUCHNER

With sealed-in glass disc of the listed porosity. Not recommended for filtration where pressure would exceed 15psi. XC-extra coarse, C-Coarse, M-Medium, F-Fine porosity.

Item#	Capacity	Disc O.D.	Porosity
	(mL)	(mm)	
F601002C	2	10	С
F601002M	2	10	М
F601002F	2	10	F
F602015C	15	20	С
F602015X	15	20	XC
F602015M	15	20	M
F602015F	15	20	F
F603030X	30	30	XC
F603030C	30	30	С
F603030M	30	30	M
F603030F	30	30	F
F604060X	60	40	XC
F604060C	60	40	С
F604060M	60	40	M
F604060F	60	40	F
F606150X	150	60	XC
F606150C	150	60	С
F606150M	150	60	M
F606150F	150	60	F
F608350X	350	80	XC
F608350C	350	80	С
F608350M	350	80	M
F608350F	350	80	F
F609600C	600	90	С
F609600M	600	90	M
F609600F	600	90	F



## FUNNEL, FILTER, BUCHNER, PERFORATED PLATE

With sealed-in perforated glass disc to support filter media. Pressure may be used but should not exceed 15 psi. This design solve the contamination problem with fritted disc and also the blindness problem with ceramic Buchner funnel.

Item#	Glass Disc Size (mm)	Capacity (mL)
F804260	42	60
F806150	60	150
F808350	80	350
F809600	90	600





## **GAS DISPERSION TUBE, FRITTED**

Stem is 8mm O.D ×150mm length, XC stands for extra coarse porosity.

Item#	Disc. Dia (mm)	Porosity
	(111111)	
F260810X	10	XC
F260810C	10	С
F260810M	10	М



## GAS DISPERSION TUBE, FRITTED, 15°ANGLE

The 15° angle permits tube to be inserted into vessels where a large opening is not available. Stem is 8mm O.D.×150mm length, XC stands for extra coarse porosity.

Item#	Disc. Dia (mm)	Opening Required (mm)	Porosity
F271018M	10	18	М
F272025C	20	25	С
F272025M	20	25	М
F273035X	30	35	XC
F274045M	40	45	М



## GAS DISPERSION TUBE, FRITTED, 90°ANGLE

The 90° angle permits bubbles to be spread over a large area. Stem is 8mm O.D.×150 Length; XC stands for extra coarse porosity

Item#	Disc. Dia. (mm)	Opening Required (mm)	Porosity
FOOODSEM		· · · · · · · · · · · · · · · · · · ·	N.A.
F282035M	20	35	M
F283045C	30	45	С
F284060X	40	60	XC
F284060C	40	60	С
F284060M	40	60	M

## FILTER, TUBE, FRITTED DISC

Available with a choice of coarse or medium porosity fritted discs.

Item#	Joints	Approximate Frit O.D.	Porosity
		(mm)	
F701420C	14/20	20	С
F701420M	14/20	20	М
F701430C	14/20	30	С
F701430M	14/20	30	М
F702440C	24/40	36	С
F702440M	24/40	36	М



## FILTER, TUBE, FRITTED DISC

With two 2mm glass stopcocks having constant pressure retention devices.

Item#	Joints	Approximate Frit	Porosity
		O.D.	
		(mm)	
F351430C	14/20	30	С
F351430M	14/20	30	M
F352440C	24/40	36	С
F352440M	24/40	36	M



## Accessories:

S461230 Replacement 2mm Glass Plug Only

S691230 Replacement S.S. Retention for 2mm Glass stopcock

## FUNNEL, ADDITION, HIGH VACUUM VALVE

Supplied with high vacuum valve with PTFE O-ring at tip and PTFE wiper to protect Viton® O-ring on shaft.

Item#	Joints	Capacity(mL)
F551060	14/20	100
F554200	24/40	250

## Accessories:

S600004 0-4mm high vacuum plug and

control knob.(PTFE O-ring at tip)

R010 Viton® O-ring for 0-4mm high

Vacuum plug shaft





## PEPTIDE SYNTHESIS VESSEL, SOLID PHASE

With a fritted disc of coarse or medium porosity to support resin. Top of the vessel has GL thread and a Teflon<sup>®</sup> lined screw cap. Teflon<sup>®</sup> stopcock has a 2mm bore with the arm being 8mm O.D.



Item#	Capacity (mL)	Fritted Disc O.D. (mm)	GL thread size
P120010C	10	15	14
P120010M	10	15	14
P120025C	25	20	25
P120025M	25	20	25
P120050C	50	25	25
P120050M	50	25	25

## **Accessories:**

S181125	Replacement 2mm Teflon® Plug Only
GL14	Nylon <sup>®</sup> cap 14mm

GL25 Nylon® cap 25mm
R14 PTFE septum 14mm
R25 PTFE septum 25mm

# PEPTIDE SYNTHESIS VESSEL, SOLID PHASE T-BORE TEFLON® STOPCOCK

With a fritted disc of coarse or medium porosity to support resin. Top of the vessel has GL thread and a Teflon<sup>®</sup> lined screw cap. Teflon<sup>®</sup> stopcock has a 2mm bore with the arm being 8mm O.D.



Item#	Capacity (mL)	Fritted Disc O.D. (mm)	GL thread size
P130010C	10	15	14
P130050C	50	25	25
P130050M	50	25	25
P130100C	100	40	25
P130100M	100	40	25

S201530	2mm Teflon® T-bore Stopcock Plug
GL14	Nylon <sup>®</sup> cap 14mm
GL25	Nylon <sup>®</sup> cap 25mm
R14	PTFE septum 14mm
R25	PTFE septum 25mm



## PEPTIDE SYNTHESIS VESSEL, SOLID PHASE, T-BORE, VACUUM

A connection of 8mm O.D. is sealed on the inner joint for connection to an inner gas. With a fritted disc of coarse or medium porosity to support resin. Top of the vessel has GL thread and a Teflon<sup>®</sup> lined screw cap. Teflon<sup>®</sup> stopcock has a 2mm bore with the arm being 8mm O.D.

Item#	Capacity (mL)	Fritted Disc O.D. (mm)	GL thread size
P140010M	10	15	14
P140025M	25	20	25
P140050M	50	25	25
P140100M	100	40	25



## **Accessories:**

S201530	2mm Teflon® T-bore Stopcock Plug
GL14	Nylon <sup>®</sup> cap 14mm
GL25	Nylon <sup>®</sup> cap 25mm
R14	PTFE septum 14mm
R25	PTFE septum 25mm

## **NYLON® CAP WITH PROTECTED SEAL**

Replacement caps for use with Solid Phase Reaction Vessels, with PTFE protected Silicone Septum.

Item#	Size (mm)	Material	
GL14	14	Nylon®	
GL25	25	Nylon®	
GL32	32	Nylon <sup>®</sup>	



## SEPTUM, TEFLON®

Item#	Size(mm)	Material
R14	14	PTFE
R25	25	PTFE
R32	32	PTFE





## **VESSEL, WITH LOWER JOINT AND T-BORE PTFE PLUG**

Solid phase peptide synthesis vessels feature 2mm PTFE stopcocks and fritted glass supports for resin beads during operation. The 24/40 inner drip joint can be assembled with other standard glassware. The vessel has a 8mm hose connection for vacuum and the stopcock has an 8mm O.D. sidearm for inert gas introduction. Vessels are supplied with PTFE-faced silicone lined Nylon® cap.



Item#	Capacity (mL)	Fritted Disc O.D. (mm)	Porosity	GL thread Size
P150025M	25	25	M	25
P150050C	50	30	С	25
P150050M	50	30	M	25
P150100M	100	45	M	25
P150250M	250	57	M	32
P150500M	500	80	M	32

S201530	2mm Teflon®	T-bore Stopcock Plug
GL14	Nylon® cap 14	łmm
GL25	Nylon® cap 25	ōmm
GL32	Nylon® cap 32	2mm
R14	PTFE septum	14mm
R25	PTFE septum	25mm
R32	PTFE septum	32mm



## REACTION VESSEL, PHOTOCHEMICAL, INTERNAL THREAD

Reaction Vessel constructed of borosilicate glass to accommodate immersion well. With #50 internal thread at top which accepts a RC50 bushing and Viton<sup>®</sup> O-ring to form a compression seal with the immersion well, one 14/20 joint for sparger tube, one 24/40 vertical joint for condenser and one #7 internal thread side arm for thermometer. Complete with quartz immersion well, caps and O-rings.

Item#	Capacity(mL)
V150500	500

#### Accessories:

RC50 Bushing,#50,Nylon ® w/o O-ring, Only
 R225 O-ring for #50 internal thread
 RC7 Nylon ® cap for #7 internal thread
 R008 O-ring for #7 internal thread



## IMMERSION WELL, PHOTOCHEMICAL, QUARTZ, WITHOUT JOINT

Double-walled quartz immersion well for use with V150500 reactor and lamp. A small diameter inner tube extends down the annular space to insure flow of coolant from bottom of well upward to outlet. Well is used with RC50 Nylon <sup>®</sup> Bushing with Viton <sup>®</sup> O-ring to form a compression type seal with threaded vessels. Well offers a greaseless connection and can be adjusted to desired height .The lack of the ground joint means easier dismantling since there is no freezing.

Item#	Total Length
V190390	390mm





## PRESSURE VESSEL, HEAVY WALL\*

Heavy wall cylindrical vessels have an internal thread for use with a 15mm Teflon<sup>®</sup> bushing as a pressure seal. This unique design allows hand tightening and loosing for easy access into the vessel. The O-ring is positioned on the bushing above the thread for improved sealing. The vessels are useful for pressure reactions and applications such as polymerization and analysis of halogens by thermal decomposition in the presence of lime. Complete apparatus is supplied with vessel, Teflon<sup>®</sup> bushing and Viton<sup>®</sup> O-ring.



Item#	Capacity (mL)	O.D.×Overall (mm)	GL thread size	Supplied
P160001	15	26×109	15	complete
P160002	35	26×164	15	complete
P160003	38	26×174	15	complete
P160004	48	46×109	15	complete
P160005	100	46×149	15	complete
P160006	120	46×169	15	complete

\*Important Warnings for Pressurized Glassware: Due to varying conditions, we cannot guarantee glass vessels from breakage under pressure. Always work behind a safety shield.

## PRESSURE VESSEL, HEAVY WALL\*

Heavy wall round bottom vessels have an internal thread for use with a 15mm Teflon<sup>®</sup> bushing as a pressure seal. This unique design allows hand tightening and loosing for easy access into the vessel. The O-ring is positioned on the bushing above the thread for improved sealing. The vessels are useful for pressure reactions and applications such as polymerization and analysis of halogens by thermal decomposition in the presence of lime. Complete apparatus is supplied with vessel, Teflon<sup>®</sup> bushing and Viton<sup>®</sup> O-ring.



Item#	Capacity	O.D.×Overall	GL thread	Supplied
	(mL)	(mm)	size	
P170001	75	46×129	15	complete
P170002	75	50×137	25	complete
P170003	150	60×139	15	complete
P170004	150	60×147	25	complete
P170005	350	80×154	15	complete
P170006	350	80×162	25	complete

<sup>\*</sup>Important Warnings for Pressurized Glassware: Due to varying conditions, we cannot guarantee glass vessels from breakage under pressure. Always work behind a safety shield.



## **FUNNEL, FILTER, FRITTED DISC**

With two 2mm glass stopcocks

Item#	Joints	Frit O.D. (mm)	Porosity	Capacity (mL)
F973014C	14/20	30	Coarse	60
F973014M	14/20	30	Medium	60
F973024C	24/40	30	Coarse	60
F973024M	24/40	30	Medium	60

## **Accessories:**

S461230 Replacement 2mm Glass Plug only

S691230 Replacement S.S. Retention for 2mm Glass stopcock



## **FUNNEL, FILTER, FRITTED DISC**

With a 0-4mm high vacuum valve and a 2mm glass stopcock having constant pressure retention device.

Item#	Joints	Frit O.D. (mm)	Porosity	Capacity (mL)
F371460M	14/20	30	medium	60
F374200C	24/40	40	coarse	200
F374200M	24/40	40	medium	200

## Accessories:

S461230 Replacement 2mm Glass Plug only
S691230 Replacement S.S. Retention for 2mm Glass stopcock
0-4mm high vacuum plug and control knob( PTFE
O-ring at tip and PTEF wiper to protect Viton®

O-ring on shaft

R010 Viton® O-ring for 0-4mm high vacuum plug shaft



# FUNNEL, SEPARATORTY

With 2mm Teflon® stopcock. Supplied with a glass stopper or PTFE stopper.





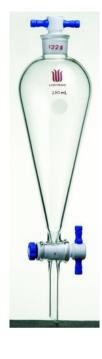
Item#	Capacity	Joints	PTFE stopcock	Stopper
	(mL)		(mm)	
F451010	10	14/20	2	PTFE
F451010A	10	14/20	2	GLASS
F451025	25	14/20	2	PTFE
F451025A	25	14/20	2	GLASS
F459025	25	19/22	2	PTFE
F451050	50	14/20	2	PTFE
F451050A	50	14/20	2	GLASS
F459050	50	19/22	2	PTFE
F451100	100	14/20	2	PTFE
F451100A	100	14/20	2	GLASS
F459100	100	19/22	2	PTFE
F459100A	100	19/22	2	GLASS
F451125	125	14/20	2	PTFE
F451125A	125	14/20	2	GLASS
F459125	125	19/22	2	PTFE
F459125A	125	19/22	2	GLASS
F454125	125	24/40	2	PTFE
F454125A	125	24/40	2	GLASS
F451250	250	14/20	4	PTFE
F451250A	250	14/20	4	GLASS
F459250	250	19/22	4	PTFE
F459250A	250	19/22	4	GLASS
F454250	250	24/40	4	PTFE
F454250A	250	24/40	4	GLASS

S181125	Replacement 2mm Teflon® Plug Only
S181530	Replacement 4mm Teflon <sup>®</sup> Plug Only
S401420	14/20 Hollow glass stopper , Penny-head
S401922	19/22 Hollow glass stopper , Penny-head
S402440	24/40 Hollow glass stopper , Penny-head
S111420	14/20 Teflon® stopper
S111922	19/22 Teflon® stopper
S112440	24/40 Teflon® stopper

## **FUNNEL, SEPARATORY, TEFLON ® STOPCOCK**

Supplied with a Glass or Teflon® stopper

Item#	Capacity	Joint	PTFE	Stopper
	(mL)		Stopcock	
			(mm)	
F471010	10	14/20	2	PTFE
F471025	25	14/20	2	PTFE
F479025	25	19/22	2	PTFE
F471330	30	NO.13	2	PTFE
F471050	50	14/20	2	PTFE
F479050	50	19/22	2	PTFE
F471660	60	NO.16	2	PTFE
F471100	100	14/20	2	PTFE
F479100	100	19/22	2	PTFE
F471125	125	14/20	2	PTFE
F479125	125	19/22	2	PTFE
F474125	125	24/40	2	PTFE
F472125	125	No.22	2	PTFE
F479250	250	19/22	4	PTFE
F474250	250	24/40	4	PTFE
F472925	250	29/42	4	PTFE
F472250	250	No.22	4	PTFE
F472950	500	29/42	4	PTFE
F477500	500	No.27	4	PTFE
F474000 F477000	1000 1000	24/40 No.27	4	PTFE PTFE
F477000 F471010A	1000	14/20	2	GLASS
F471010A F479010A	10	19/20	2	GLASS
F471025A	25	14/20	2	GLASS
F479025A	25	19/22	2	GLASS
F471330A	30	NO.13	2	GLASS
F471050A	50	14/20	2	GLASS
F479050A	50	19/22	2	GLASS
F471660A	60	NO.16	2	GLASS
F471100A	100	14/20	2	GLASS
F479100A	100	19/22	2	GLASS
F471125A	125	14/20	2	GLASS
F479125A	125	19/22	2	GLASS
F474125A	125	24/40	2	GLASS
F472125A	125	No.22	2	GLASS
F479250A	250	19/22	4	GLASS
F474250A	250	24/40	4	GLASS
F472925A	250	29/42	4	GLASS
F472250A	250	No.22	4	GLASS
F472950A	500	29/42	4	GLASS
F477500A	500	No.27	4	GLASS
F474000A	1000	24/40	4	GLASS
F477000A	1000	No.27	4	GLASS





## Accessories:

S181125 Replacement 2mm Teflon® Plug Only S181530 Replacement 4mm Teflon® Plug Only S401420 14/20 Hollow Glass Stopper, Penny-head S401922 19/22 Hollow Glass Stopper, Penny-head S402440 24/40 Hollow Glass Stopper, Penny-head S402942 29/42 Hollow Glass Stopper, Penny-head S111420 14/20 Teflon® Stopper S111922 19/22 Teflon ® Stopper S112440 24/40 Teflon® Stopper 29/42 Teflon <sup>®</sup> Stopper S112942 #13 Teflon® Stopper S120013 # 16 Teflon® Stopper S120016 #22 Teflon® Stopper S120022 #27 Teflon® Stopper S120027 S280013 #13 Glass Stopper, Penny-head S280016 #16 Glass Stopper, Penny-head #22 Glass Stopper, Penny-head S280022 S280027 #27 Glass Stopper, Penny-head



## FUNNEL, SEPARATORY, SQUIBB, GLASS STOPCOCK

Supplied complete with a flask length glass stopper of the listed size

Item#	Capacity (mL)	Stopper size	Stopcock bore (mm)	Stopper
F780030	30	#13	2	GLASS
F780060	60	#16	2	GLASS
F780125	125	#22	2	GLASS
F780250	250	#22	4	GLASS
F780500	500	#27	4	GLASS
F787000	1000	#27	4	GLASS

## Accessories:

S461230	Replacement 2mm Glass Plug Only
S461740	Replacement 4mm Glass Plug Only
S691230	Replacement S.S. Retention for 2mm Glass stopcock
S691740	Replacement S.S. Retention for 2mm Glass stopcock
S280013	#13 Glass Stopper , Penny-head
S280016	# 16 Glass Stopper , Penny-head
S280022	#22 Glass Stopper , Penny-head
S280027	# 27 Glass Stopper , Penny-head



#### **FUNNEL SEPARATORY SURE-GRIP**

Globe shaped separatory funnel with a long stopper neck and straight section between the funnel body and stopcock, which provides a secure grip while shaking and also aids in clamping. Available with Teflon® stopcocks. Supplied complete with one listed size Teflon® or glass stopper.

Item#	Capacity (mL)	Stopper size	PTFE Stopcock Bore (mm)	Stopper
F687500A	500	27	4	Glass
F687000A	1000	27	4	Glass
F687000	1000	27	4	PTFE
F68272LA	2000	27	4	Glass
F68272L	2000	27	4	PTFE

#### Accessories:


S181530 Replacement 4mm Teflon® Plug Only S280027 #27 Glass Stopper, Penny-head S120027 #27 Teflon® Stopper



# **FUNNEL, PRESSURE EQUALIZING**

With 1:5 Teflon® stopcock

Item#	Capacity(mL)	Joints	Stopcock Bore(mm)
F621410	10	14/20	2
F621425	25	14/20	2
F622425	25	24/40	2
F621460	60	14/20	2
F621960	60	19/22	2
F622460	60	24/40	2
F621125	125	14/20	2
F629125	125	19/22	2
F624125	125	24/40	2
F629250	250	19/22	2
F624250	250	24/40	2
F624500	500	24/40	4
F62241L	1000	24/40	4



## **Accessories:**

S181125 Replacement 2mm Teflon <sup>®</sup> Plug Only S181530 Replacement 4mm Teflon <sup>®</sup> Plug Only

# FUNNEL, PRESSURE EQUALIZING, TEFLON ® METERING STOPCOCK

With Teflon® adjustable bore metering plug. Turning the adjustment knob allows flow rate to be controlled from full flow to drop wise. The metering plug completely solves the problems of sudden overflow or non-flow during addition of reagents.


Item#	Capacity (mL)	Joints	PTFE Stopcock Bore(mm)
F611410	10	14/20	2
F611425	25	14/20	2
F611460	60	14/20	2
F611960	60	19/22	2
F612460	60	24/40	2
F614125	125	24/40	2
F614250	250	24/40	2
F614500	500	24/40	4



S191125 Replacement 2mm Teflon® Metering Only S191530 Replacement 4mm Teflon® Metering Only







# FUNNEL, PRESSURE EQUALIZING, GLASS STOPCOCK

With glass stopcock, graduated.

Item#	Capacity (mL)	Joints	Stopcock Bore(mm)
F621410G	10	14/20	2
F621425G	25	14/20	2
F621460G	60	14/20	2
F622460G	60	24/40	2
F621125G	125	14/20	2
F624250G	250	24/40	2

## **Accessories:**

S461230 Replacement 2mm Glass Plug Only

S691230 Replacement S.S. Retention for 2mm Glass Stopcock

# **FUNNEL, PRESSURE EQUALIZING**

## FUNNEL, PRESSURE EQUALIZING, TEFLON ® STOPCOCK

With straight bore Teflon ® stopcock in pressure equalizing line, graduated

Item#	capacity (mL)	Joints	Stopcock
			Bore(mm)
F671425	25	14/20	2
F672460	60	24/40	2
F674125	125	24/40	2
F674250	250	24/40	2
F674500	500	24/40	4
F67241L	1000	24/40	4



S181125	Replacement 2mm Teflon®	Plug Only
S181530	Replacement 4mm Teflon®	Plug Only



## FUNNEL, PRESSURE EQUALIZING, HIGH VACUUM VALVE

With Teflon® extended tip valve for semi-needle valve adjustment.

Item#	Capacity (mL)	Joints	Valve Orifice (mm)
F641425	25	14/20	0-4
F641460	60	14/20	0-4
F641960	60	19/22	0-4
F642460	60	24/40	0-4
F641125	125	14/20	0-4
F649125	125	19/22	0-4
F644125	125	24/40	0-4
F644250	250	24/40	0-4



## Accessories:

S660004 0-4mm high vacuum metering plug and control knob.(PTFE O-ring at tip and PTFE wiper to protect Viton  $^{\circ}$  O-ring on shaft.)

R010 Viton® O-ring for 0-4mm high vacuum plug shaft



## MANIFOLD, VACUUM/INERT GAS, DOUBLE

General purpose double bank manifold for use with vacuum and inert gas. Supplied with 0-4mm high vacuum valves for grease-free operation. Both banks are made from 22mm medium wall tubing and have all banks open. Ports are spaced 100mm center to center and have an O.D. of 10mm.



Item#	Number of ports	Overall width (mm)	Valve orifice (mm)
M111004	4	450	0-4
M111005	5	550	0-4

#### Accessories:

, 100000110	
S540004	0-4mm high vacuum plug and control knob.
	(With Viton® O-ring at tip)
R010	Viton <sup>®</sup> O-ring for 0-4mm high vacuum plug
	shaft
R007	Viton® O-ring for 0-4mm high vacuum valve
	tip O-ring

## MANIFOLD, VACUUM/INERT GAS, DOUBLE

Same to the manifold above except with front-left and rear-right 10mm hose connections.



Item#	Number	Overall Width	Valve Orifice	
	of Ports	(mm)	(mm)	
M171005	5	550	0-4	
Accessories:				
S540004 0-4mm high vacuum plug and control knob.				

, ,,,,,,,,,,,,,,,,,,,,,,,,,,,,,,,,,,,,,	<del>-</del>
S540004	0-4mm high vacuum plug and control knob.
	(With Viton® O-ring at tip)
R010	Viton <sup>®</sup> O-ring for 0-4mm high vacuum plug
	shaft
R007	Viton <sup>®</sup> O-ring for 0-4mm high vacuum valve
	tip O-ring



## MANIFOLD, VACUUM/INERT GAS, DOUBLE

Same to the manifold above except with front-left and rear-right 10mm hose connections.

Item#	Number	Overall Width	Valve Orifice
	of Ports	(mm)	(mm)
M101003	3	350	0-4
M101004	4	450	0-4
M101005	5	550	0-4



#### Accessories:

S540004 0-4mm high vacuum plug and control knob.

(With Viton ® O-ring at tip)

R010 Viton® O-ring for 0-4mm high vacuum plug

shaft

R007 Viton ® O-ring for 0-4mm high vacuum valve

tip O-ring

## MANIFOLD, VACUUM/INERT GAS, DOUBLE

Same to the manifold above except with front- right and rear- left 10mm hose connections.

Item#	Number of Ports	Overall Width(mm)	Valve Orifice (mm)
M141004	4	450	0-4mm
M141005	5	550	0-4mm



#### Accessories:

S540004 0-4mm high vacuum plug and control knob.

(With Viton® O-ring at tip)

R010 Viton ® O-ring for 0-4mm high vacuum plug

shaft

R007 Viton ® O-ring for 0-4mm high vacuum valve

tip O-ring

## MANIFOLD, VACUUM/INERT GAS, DOUBLE

Same to the manifold above except with front-left-right and rear-right 10mm hose connections.

Item#	Number of Ports	Overall Width (mm)	Valve Orifice (mm)
M471004	4	450	0-4mm
M471005	5	550	0-4mm



## **Accessories:**

S540004 0-4mm high vacuum plug and control knob.

(With Viton ®O-ring at tip)

R010 Viton ®O-ring for 0-4mm high vacuum plug

shaft

R007 Viton ®O-ring for 0-4mm high vacuum valve

tip O-ring



#### MANIFOLD, VACUUM/INERT GAS, ALL GLASS

With 4mm double oblique, high vacuum hollow glass stopcocks precision ground with corresponding numbers on barrel and plug. Lower vacuum chambers on stopcock are evacuated with a separate hole in the plug in order to hold the plug in the stopcock barrels. Beams are 22mm O.D. with front-left-right and rear-left- right 10mm hose connections. Distance between stopcocks is 75mm center to center.



Item#	Number of Ports	Overall Width
		(mm)
M411003	3	300
M411004	4	375
M411005	5	450

#### MANIFOLD, VACUUM/INERT GAS, ALL GLASS

With 4mm double oblique, high vacuum hollow glass stopcocks precision ground with corresponding numbers on barrel and plug. Lower vacuum chambers on stopcock are evacuated with a separate hole in the plug in order to hold the plug in the stopcock barrels. Beams are 22mm O.D. with front-left and rear-right 10mm hose connections. Distance between stopcocks is 75mm center to center.



Item#	Number of Ports	Overall Width
		(mm)
M181003	3	300
M181004	4	375
M181005	5	450

## MANIFOLD, VACUUM/INERT GAS, ALL GLASS

With 4mm double oblique, high vacuum hollow glass stopcocks precision ground with corresponding numbers on barrel and plug. Lower vacuum chambers on stopcock are evacuated with a separate hole in the plug in order to hold the plug in the stopcock barrels. Beams are 22mm O.D. with front-right and rear-left 10mm hose connections. Distance between stopcocks is 75mm center to center.



Item#	Number of Ports	Overall Width
		(mm)
M401004	4	375
M401005	5	450



#### MANIFOLD, VACUUM/INERT GAS, ALL GLASS

With 4mm double oblique, high vacuum hollow glass stopcocks precision ground with corresponding numbers on barrel and plug. Lower vacuum chambers on stopcock are evacuated with a separate hole in the plug in order to hold the plug in the stopcock barrels. Beams are 22mm O.D. with front-left-right and rear-left 10mm hose connections. Distance between stopcocks is 75mm center to center.

Item#	Number of ports	Overall width (mm)
M421003	3	300
M421004	4	375
M421005	5	450



## MANIFOLD, VACUUM/INERT GAS, ALL GLASS

With 4mm double oblique, high vacuum hollow glass stopcocks precision ground with corresponding numbers on barrel and plug. Lower vacuum chambers on stopcock are evacuated with a separate hole in the plug in order to hold the plug in the stopcock barrels. Beams are 22mm O.D. with front-left and rear-left-right 10mm hose connections. Distance between stopcocks is 75mm center to center.

Item#	Number of Ports	Overall Width (mm)
M431003	3	300
M431004	4	375
M431005	5	450



#### MANIFOLD, VACUUM/INERT GAS, ALL GLASS

With 4mm double oblique, high vacuum hollow glass stopcocks precision ground with corresponding numbers on barrel and plug. Lower vacuum chambers on stopcock are evacuated with a separate hole in the plug in order to hold the plug in the stopcock barrels. Beams are 22mm O.D. with front-left-right and rear-right 10mm hose connections. Distance between stopcocks is 75mm center to center.

Item#	Number of Ports	Overall Width (mm)
M441005	5	450



#### MANIFOLD, VACUUM/INERT GAS, ALL GLASS

With 4mm double oblique, high vacuum hollow glass stopcocks precision ground with corresponding numbers on barrel and plug. Lower vacuum chambers on stopcock are evacuated with a separate hole in the plug in order to hold the plug in the stopcock barrels. Beams are 22mm O.D. with front-right and rear-left-right 10mm hose connections. Distance between stopcocks is 75mm center to center.



Item#	Number of Ports	Overall Width (mm)
M451004	4	375
M451005	5	450

## MANIFOLD, HIGH VACUUM SOLID GLASS STOPCOCKS

With 4mm double oblique, high vacuum solid glass stopcocks precision ground with corresponding numbers on barrel and plug. Solid glass stopcocks have constant pressure retention devices. Beams are 22mm O.D. with front-left-right and rear-left-right 10mm hose connections. Distance between stopcocks is 75mm center to center.



Item#	Number of Ports	Overall Width (mm)
M250003	3	300
M250004	4	375
M250005	5	450

#### Accessory:

S691656 Replacement stainless steel retention kit

for 16.2/56 glass stopcock

## MANIFOLD, HIGH VACUUM SOLID GLASS STOPCOCKS

With 4mm double oblique, high vacuum solid glass stopcocks precision ground with corresponding numbers on barrel and plug. Solid glass stopcocks have constant pressure retention devices. Beams are 22mm O.D. with front-left and rear-right 10mm hose connections. Distance between stopcocks is 75mm center to center.



Item#	Number of Ports	Overall Width
		(mm)
M230003	3	300
M230004	4	375
M230005	5	450

#### Accessory:

S691656 Replacement stainless steel retention kit

for 16.2/56 glass stopcock



## MANIFOLD, HIGH VACUUM SOLID GLASS STOPCOCKS

With 4mm double oblique, high vacuum solid glass stopcocks precision ground with corresponding numbers on barrel and plug. Solid glass stopcocks have constant pressure retention devices. Beams are 22mm O.D. with front-right and rear-left 10mm hose connections.

Distance between stopcocks is 75mm center to center.

Item#	Number of Ports	Overall Width
		(mm)
M240004	4	375



S691656 Replacement stainless steel retention kit

for 16.2/56 glass stopcock



## MANIFOLD, HIGH VACUUM SOLID GLASS STOPCOCKS

With 4mm double oblique, high vacuum solid glass stopcocks precision ground with corresponding numbers on barrel and plug. Solid glass stopcocks have constant pressure retention devices. Beams are 22mm O.D. with front-left-right and rear-left 10mm hose connections. Distance between stopcocks is 75mm center to center.

Item#	Number of Ports	Overall Width
		(mm)
M260003	3	300
M260004	4	375
M260005	5	450



Accessory:

S691656 Replacement stainless steel retention kit

for 16.2/56 glass stopcock

## MANIFOLD, HIGH VACUUM SOLID GLASS STOPCOCKS

With 4mm double oblique, high vacuum solid glass stopcocks precision ground with corresponding numbers on barrel and plug. Solid glass stopcocks have constant pressure retention devices. Beams are 22mm O.D. with front-left and rear-left-right 10mm hose connections. Distance between stopcocks is 75mm center to center.

Item#	Number of Ports	Overall Width (mm)
M280004	4	375
M280005	5	450



Accessory:

S691656 Replacement stainless steel retention kit

for 16.2/56 glass stopcock



## MANIFOLD, HIGH VACUUM SOLID GLASS STOPCOCKS

With 4mm double oblique, high vacuum solid glass stopcocks precision ground with corresponding numbers on barrel and plug. Solid glass stopcocks have constant pressure retention devices. Beams are 22mm O.D. with front-left-right and rear-right 10mm hose connections. Distance between stopcocks is75mm center to center.



Item#	Number of Ports	Overall Width (mm)
M290004	4	375
M290005	5	450

Accessory:

S691656 Replacement stainless steel retention kit

for 16.2/56 glass stopcock

## MANIFOLD, HIGH VACUUM SOLID GLASS STOPCOCKS

With 4mm double oblique, high vacuum solid glass stopcocks precision ground with corresponding numbers on barrel and plug. Solid glass stopcocks have constant pressure retention devices. Beams are 22mm O.D. with front-right and rear-left-right 10mm hose connections. Distance between stopcocks is 75mm center to center.



Item#	Number of Ports	Overall Width
		(mm)
M300005	5	450

Accessory:

S691656 Replacement stainless steel retention kit

for 16.2/56 glass stopcock

## **VACCUM MANIFOLD, TEFLON® STOPCOCKS**

General purpose manifold with 2mm or 4mm Teflon<sup>®</sup> stopcocks. Main tube is 22mm O.D. with serrated hose connection(10mm O.D.) at right side. Delivery ports have 10mm serrated hose connections. Distance between stopcocks is 75mm.



Item#	Number of Ports	Stopcock Bore
		(mm)
M190042	4	2
M190044	4	4
M190064	6	4

#### Accessories:

S181125 Replacement 2mm Teflon<sup>®</sup> Plug Only S181530 Replacement 4mm Teflon<sup>®</sup> Plug Only



#### **VACUUM MANIFOLD, TEFLON® STOPCOCKS**

General purpose manifold with 2mm or 4mm Teflon<sup>®</sup> stopcocks. Main tube is 22mm O.D. with serrated hose connection(10mm O.D.) at left side. Delivery ports have 10mm serrated hose connections. Distance between stopcocks is 75mm.

Item#	Number of Ports	Stopcock Bore (mm)
M500044	4	4
M500064	6	4



#### Accessories:

S181530 Replacement 4mm Teflon® Plug Only

#### **VACUUM MANIFOLD, TEFLON® STOPCOCKS**

General purpose manifold with 2mm or 4mm Teflon<sup>®</sup> stopcocks. Main tube is 22mm O.D. with serrated hose connection(10mm O.D.) at both ends. Delivery ports have 10mm serrated hose connections. Distance between stopcocks is 75mm.

Item#	Number of Ports	Stopcock Bore (mm)
M490042	4	2
M490044	4	4
M490062	6	2
M490064	6	4



#### Accessories:

S181125 Replacement 2mm Teflon<sup>®</sup> Plug Only S181530 Replacement 4mm Teflon<sup>®</sup> Plug Only

#### **VACUUM MANIFOLD, HIGH VACUUM VALVES**

With a serrated hose connection(10mm O.D.) at right hand side. Main tube is 22mm O.D. and the distance between valves is 100mm center to center.

Item#	Number of	Stopcock	Overall
	Ports	Bore(mm)	Width(mm)
M202403	3	0-4	325
M202404	4	0-4	425
M202405	5	0-4	525



#### **Accessories:**

S540004 0-4mm high vacuum plug and control knob.

(With Viton® O-ring at tip)

R010 Viton® O-ring for 0-4mm high vacuum plug shaft
R007 Viton® O-ring for 0-4mm high vacuum valve tip



#### **VACUUM MANIFOLD, HIGH VACUUM VALVES**

With a serrated hose connection(10mm O.D.) at left hand side. Main tube is 22mm O.D. and the distance between valves is 100mm center to center.



Item#	Number of	Stopcock	Overall Width
	Ports	Bore	(mm)
		(mm)	
M522403	3	0-4	325
M522404	4	0-4	425
M522405	5	0-4	525

#### Accessories:

71000000111	50.
S540004	0-4mm high vacuum plug and control knob.
	(With Viton <sup>®</sup> O-ring at tip)
R010	Viton <sup>®</sup> O-ring for 0-4mm high vacuum plug shaft
R007	Viton® O-ring for 0-4mm high vacuum valve tip

#### MANIFOLD, NITROGEN/ARGON LINE, TEFLON ®

With 14/20 outer joint at the center to fit a rubber septum for keeping syringes under an inert environment cutting down on the number used. Main tube is 22mm O.D. with both ends connections(10mm). Delivery ports have 8mm hose connections.



Item#	Number of Ports	Stopcock Bore (mm)	Joint
M211042	4	2	14/20
M211044	4	4	14/20

#### **Accessories:**

S181125	Replacement 2mm Teflon® Plug Only
S181530	Replacement 4mm Teflon® Plug Only

#### MANIFOLD, NITROGEN/ARGON LINE, TEFLON ®

With 14/20 outer joint at the center to fit a rubber septum for keeping syringes under an inert environment cutting down on the number used. Main tube is 22mm O.D. with left hose connections(10mm). Delivery ports have 8mm hose connections.

Item#	Number of Ports	Stopcock Bore (mm)	Joint
		(111111)	
M531042	4	2	14/20



#### Accessories:

S181125 Replacement 2mm Teflon® Plug Only

#### MANIFOLD, NITROGEN/ARGON LINE, TEFLON®

With 14/20 outer joint at the center to fit a rubber septum for keeping syringes under an inert environment cutting down on the number used. Main tube is 22mm O.D. with right hose connections(10mm). Delivery ports have 8mm hose connections.

Item#	Number of	Stopcock Bore	Joint
	Ports	(mm)	
M541044	4	4	14/20



#### Accessories:

S181530 Replacement 4mm Teflon® Plug Only

#### MANIFOLD, DOUBLE, HOLLOW GLASS STOPCOCKS, SPHERICAL JOINT

With 35/20 ball joints and 4mm double oblique high vacuum hollow glass stopcocks precision ground with corresponding numbers on barrel and plugs. Lower vacuum chambers on stopcock are evacuated with a separate hole in the plug in order to hold the plug in the stopcock barrels.

Item#	Number of Ports	Overall Width (mm)	Glass Stopcock
M270004	4	365	hollow
M270005	5	450	hollow





#### MANIFOLD, DOUBLE, HOLLOW GLASS STOPCOCKS, RIGHT HAND SIDE

With high vacuum hollow glass stopcocks. The smaller O.D.(17mm) front tube is for inert gases and the larger O.D.(22mm) back tube is for vacuum, which has a 35/20 socket on the right hand side.

Item#	Number of	<b>Hose Connections</b>	Glass Stopcock
	Ports	(mm)	
M340004	4	10	Hollow

#### MANIFOLD, DOUBLE, HOLLOW GLASS STOPCOCKS, LEFT HAND SIDE

Similar to above manifold, but with the 35/20 socket on the left hand side



Item#	Number of Ports	Hose Connections	Glass Stopcock
		(mm)	
M350004	4	10	Hollow

#### **VACUUM TRAP, SPHERICAL JOINTS**

With 35/20 spherical joints for added flexibility. Trap body is 50mm O.D. and 360 mm in length. Please order the three adapters and 35/20 SS pinch clamp separately.



Item#	Joints	Description			
V175036	35/20	Vacuum Trap body			
V175037	35/20	Top Adapter,16mm O.D. outlet			
V175038	35/20	Middle adapter/pump Adapter			
		16mm O.D. outlet			
V175039	35/20	Bottom Adapter,16mmO.D.			
		outlet			
CC3525	35/20	Clamps for 35/20 ball joints			



#### **VACUUM TRAP, 35/20 BALL JOINTS**

For use with vacuum manifolds having 35/20 socket joints. Please order the pump adapter and socket clamp separately.

Item#	Joints	Outer	Length Outer	
		Body	Body	
		O.D.(mm)	Below Joint (mm)	
V415045	45/50	50	250	



#### **Accessories:**

V175038 Pump Adapter

CC3525 Clamps for 35/20 ball joint

#### MANIFOLD, DOUBLE, HIGH VACUUM VALVE AND 35/20 SPHERICAL JOINT

This manifold is designed to incorporate a 0-8mm high vacuum valve as the vacuum shut-off. The front tube is for inert gases (17mm O.D.), with a 10mm hose connection. The rear tube is for vacuum (22mm O.D.), with two 35/20 socket joints. Please order each component separately.

WILIT LWO 33/20	socket joints. Flease order each compor
Item#	Description
M360004	Vacuum/gas manifold
Accessories:	
S540008	0-8mm high vacuum plug and control
	Knob (Viton® O-ring at tip)
S450035	35# ball stopper
CC3525	Clamps for 35/20 ball joint
R108	Tip O-ring for 0-8mm high vacuum
	valve plug
R110	Shaft O-ring for 0-8mm high vacuum
	valve plug





#### **MANIFOLD, WITH #15 O-RING JOINTS**

With 4mm double hollow high vacuum stopcocks. This four-port manifold is fitted with two 14/20 and 24/40 inner joints, and is 100mm center to center joints.#15 O-ring joint stopper (S480015) and #15 O-ring joint to serrated hose adapter have to be ordered separately. Viton® O-rings can be ordered using item #R116.



Item#	Description		
M150004	Vacuum/gas manifold		
Accessories:			
CC2815	#15 O-ring joint stainless steel clamp		
R116	#116 Viton® O-ring		
S480015	#15 O-ring joint stopper		
M131604	10mm O.D. serrated hose connection		
M131605	16mm O.D. serrated hose connection		

#### MANIFOLD, VACUUM, SINGLE, WITH #15 O-RING JOINTS

Four ports are spaced 100mm center to center, with 0-8mm high vacuum valves mounted on 45° angle to the operator for easy access. Overall width is 395mm. Standard taper components or stoppers are available below and have to be ordered separately.

**Description** 



Item#

	-				
M311508	Vacuum manifold, single bank				
Accessories	<b>::</b>				
S540008	0-8mm high vacuum plug and control				
	Viton <sup>®</sup> O-ring at tip				
CC2815 #15 O-ring joint stainless steel clamp					
R116	#116 Viton® O-ring				
S480015	#15 O-ring joint stopper				
M131604 10mm O.D. serrated hose connection					
M131605 16mm O.D. serrated hose connection					



# MANIFOLD, DOUBLE BANKLS, WITH #15 O-RING JOINTS

Forward facing 0-8mm high vacuum valves allow easy operation of manifold inside of a fume hood. Main parts are spaced 100mm center to center.

Adapter components or stoppers are available below and have to be ordered separately.

•	·
Item#	Description
M330804	Vacuum manifold, single bank
Accessori	es:
S540008	0-8mm high vacuum plug and control knob
	Viton <sup>®</sup> O-ring at tip.
CC2815	#15 O-ring joint stainless steel clamp
R116	#116 Viton <sup>®</sup> O-ring
S480015	#15 O-ring joint stopper
M131604	10mm O.D. serrated hose connection
M131605	16mm O.D. serrated hose connection



#### MANIFOLD, SOLVENT TRANSFER

Supplied with high vacuum valve with PTFE O-ring at tip and PTFE wiper to protect Viton® O-ring on shaft.

Item#	Joints	Overall Height*Width(mm)
M164380	24/40	140*380



#### Accessory:

S600004 0-4mm high vacuum plug and control knob

(Teflon® O-ring at tip)

#### STOPPER, WITH #15 O-RING JOINT

For use with manifolds having #15 O-ring joints. Supplied completely with One #116(R116) Viton® O-ring.

Item#	Description	
S480015	#15 O-ring joint stopper	
Accessories:		

#15 O-ring joint stainless steel clamp CC2815

#116 Viton® O-ring R116





# ADAPTER, #15 O-RING JOINT TO SERRATED HOSE CONNECTION

Item#	Description
M131604	10mm O.D. serrated hose connection
M131605	16mm O.D. serrated hose connection

#### Accessories:

CC2815 #15 O-ring joint stainless steel clamp R116 #116 Viton® O-ring



# ADAPTER, #15 O-RING JOINT TO INNER JOINT

Item#	Description
M131514	From #15 O-ring joint to 14/20 inner joint
M131519	From #15 O-ring joint to 19/22 inner joint
M131524	From #15 O-ring joint to 24/40 inner joint



#### **DUAL VACUUM TRAP ASSEMBLY, WITH #15 O-RING JOINTS**

For use with manifolds having #15 O-ring joints on banks (i.e, M150004 above ) (E) and (G) are 0-12mm high vacuum valves as the shut off. (F) is a 0-4mm high vacuum valve having 9mm O.D. tubing towards the back of the drawing. (H) is a 0-8mm high vacuum valve. The pre-trap uses two 28/15 ball joints to add more flexibility to the assembly. The pre-trap uses a 57mm horseshoe clamp (CC0057) and two 57mm O-ring flanges to make quick connection. The #15 O-ring joint at the far-left is used to connect to manifold. The complete assembly comes with one brown Viton® O-ring (R116), two #15 O-ring clamps, and one 57mm horseshoe clamp.

Item#	Description
V115712	Dual trap assembly, complete
Accessories:	
S540004	0-4mm high vacuum plug and control knob Viton <sup>®</sup> O-ring at tip
S540008	0-8mm high vacuum plug and control knob Viton <sup>®</sup> O-ring at tip
S540012	0-12mm high vacuum plug and control knob Viton <sup>®</sup> O-ring at tip
CC0057	57mm horseshoe clamp
CC2815	#15 O-ring joint stainless steel clamp
R116	#116 Viton <sup>®</sup> O-ring
R331	#331 Viton <sup>®</sup> O-ring



### **VACUUM TRAP, #15 O-RING JOINT**

Supplied with two R116 Viton® O-rings.

Item#	Joint	O.D. outer Body (mm)	Outer Body Length Below Joint(mm)	O.D. Inner&Side Tube(mm)
V325045	45/50	50	250	18

#### Accessories:

CC2815	#15 O-ring joint stainless steel clamp	
R116	#116 Viton® O-ring	
A910001	Adapter with #15 O-ring joint,19mm Outlet, 90°Angle	
A910002	Adapter with #15 O-ring joint,19mm Outlet, Straight	





#### **VACUUM TRAP, WITH #15 O-RING JOINTS**

Two-piece design, with a 0-12mm high vacuum valve as the shut off. Connection is made via a 57mm O-ring flat flange(supplied, item CC0057) and a #331 Viton® O-ring (supplied, item R331).Outer body length below flange is 300mm. Smaller size tubing adapters are also available below. Please order #15 O-ring joint stainless Steel clamp (CC2815) separately.

Item#	Description

V381512 Vacuum trap with #15 O-ring joint

**Accessories:** 

S540012 0-12mm high vacuum plug and control knob

(with Viton® O-ring at tip)

CC0057 57mm horseshoe clamp

CC2815 #15 O-ring joint stainless steel clamp

R116 #116 Viton® O-ring R331 #331 Viton® O-ring



#### **VACUUM TRAP, WITH #15 O-RING JOINT**

For use with above manifolds with #15 O-ring joint. The seal between upper and lower parts is made with a 57mm flat O-ring flange. Trap body is 57mm O.D.×300mm in length. Complete trap assembly comes with CC0057 horseshoe clamp, One R331 Viton® O-ring and two R116 Viton® O-rings.

ltem#	Description

V391557 Vacuum trap assembly, complete

Accessories:

CC0057 57mm horseshoe clamp

CC2815 #15 O-ring joint stainless steel clamp

R116 #116 Viton® O-ring R331 #331 Viton® O-ring



#### ADAPTER, CONNECTING, INLET

Adapter has a #15 O-ring joint with a 0-4 mm high vacuum valve at a 90° angle connected to a piece of 10mm O.D. medium wall tubing, Overall height is 100mm. Each adapter is supplied completely with one #116 Viton® O-ring.

Item# Description

A560001 Adapter, 90°, with #15 O-ring joint

Accessories:

S540004 High vacuum valve, with Viton® O-ring at tip

CC2815 #28 clamp for #15 O-ring joint

R116 #116 Viton® O-ring



#### STORAGE VESSEL, #15 O-RING JOINT

Storage vessel with a #15 O-ring joint on the sidearm and a high vacuum valve to control gas or liquid flow into the vessel. Supplied complete with one #116 Viton® O-ring.

Item#	Capacity (mL)	Valve Size	Approx. Height (mm)
S490050	50	0-4mm	190
S490100	100	0-8mm	235
S490350	350	0-8mm	240

#### **Replacement Components:**

. to proceed to	
S600004	0-4mm high vacuum plug and control knob(Teflon®
	O-ring at tip
S600008	0-8mm high vacuum plug and control knob(Teflon®
	O-ring at tip
CC2815	#15 O-ring joint stainless steel clamp
R116	#116 Viton® O-ring



#### STORAGE FLASK, #15 O-RING JOINT

Flask has a #15 O-ring joint on the sidearm and a high vacuum valve to control gas or liquid flow into the vessel. Supplied complete with one #116 Viton® O-ring.

Item#	Capacity (mL)	Valve Size	Approx. Height (mm)
S520500	500	0-8mm	190
S521000	1000	0-8mm	220



S600008 0-8mm high vacuum plug and control knob(Teflon®

O-ring at tip

CC2815 #15 O-ring joint stainless steel clamp

R116 #116 Viton® O-ring





#### **VACUUM TRAP**

With joints for easy removal of condensate. Body length is measured below the joint. Connections at center tube is 10mm O.D. while side tube hose connection is 13mm.

Item#	Joint	O.D. Outer Body (mm)	Outer Body Length Below Joint(mm)	O.D. Inner& Side Tube (mm)
V103029	29/42	32	200	10
V103834	34/45	40	225	13
V104045	40/50	50	250	16
V105045	45/50	50	250	22
V105050	50/50	55	275	26
V105550	55/50	60	300	30

#### **VACUUM TRAP**

Trap is designed for large volume solvent removal by vacuum. With 45/50 joint. Connections at center tube is 12mm O.D. while side tube is 10mm.

Item#	Flask Capacity (mL)	Fits Dewar Flask Size	Approx. Overall Height×Width (mm)
V120500	500	1900 mL	310×130
V121000	1000	4300 mL	340×130



#### **VACUUM TRAP**

With joints for easy removal of condensate. Serrated hose connections for side tube have an O.D. of 13mm at the smallest serration and 16mm at the largest serration. Center tube hose connection is always 10mm for easy connection to manifold bank tubes which are also with 10mm hose connection.



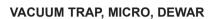
Item#	Joint	O.D. Outer Body (mm)	Length, Outer Body Below Joint(mm)	O.D. Inner &Side Tube (mm)
V163024	24/40	30	200	10
V163229	29/42	32	200	10
V164034	34/45	40	225	16
V164050	40/50	45	250	16
V165045	45/50	50	250	22
V165050	50/50	55	275	26
V165550	55/50	60	300	30



#### **NMR TUBE WASHER**

With 24/40 inner joint and 10mm hose connection. For 5mm NMR tube only. The NMR tube is inserted into the tube cleaner with its plastic cap placed on the closed end to provide support and a vacuum seal. The washing solvent is sequentially added through the side tube while a vacuum is applied through the hose connection.

Item#	Joint
T100024	24/40



Small scale dry ice, Dewar style trap. The dry-ice chamber is 40mm I.D.× 60mm in length. Choice PTFE stopcock for grease-free operation.

Item#	Lower Reservoir (mL)	Stopcock Type	Stopcock Bore (mm)	
V200100G	100	Glass	2	
V200100	100	Teflon <sup>®</sup>	2	
Accessories: S181125	Replacement 2mm Teflon® Plug Only			

S461230 Replacement 2mm Glass Plug Only Replacement S.S. Retention for 2mm Glass S691230

Stopcock

#### **VACUUM TRAP, DEWAR TYPE**

Dry ice, Dewar style trap condenser designed for large volume solvent removal. Choice either glass stopcock for better vacuum or PTFE stopcock for grease-free operation. With 10mm hose connections.

Item#	Lower Reservoir (mL)	Stopcock Type	Stopcock Bore	Inner Chamber I.D.×Depth (mm)
V210250G	250	GLASS	4	59×230
V210250	250	Teflon <sup>®</sup>	4	59×230
V210500G	500	GLASS	4	75×275
V210500	500	Teflon <sup>®</sup>	4	75×275
V211000G	1000	GLASS	4	95×330
V211000	1000	Teflon <sup>®</sup>	4	95×330

#### Accessories:

S181530 Replacement 4mm PTEF Plug Only S461740 Replacement 4mm Glass Plug Only

S691740 Replacement S.S. Retention for 4mm Glass Stopcock









#### **SOLVENT STILL HEAD, REPURIFICATION (GREASE-FREE)**

Head only. Condenser and flasks not supplied. Access port has threaded 14/10 joint to accept a Teflon<sup>®</sup>-lined silicone septum with a compression cap (supplied). Threaded 14/10 also accept regular 14/20 glass or Teflon<sup>®</sup> stopper (not supplied).

Item#	Capacity(mL)	Joint
S134250	250	24/40
S134500	500	24/40

#### Accessories:

Replacement 4mm Double Oblique PTEF Plug
 RC112 Replacement Nylon<sup>®</sup> compression cap
 R1420 Replacement Teflon<sup>®</sup>-lined silicone septum



#### **SOLVENT STILL HEAD**

Similar to above but with drip tip on the delivery port other than 14/20 inner joint. With 4mm straight bore stopcock in the upper portion for easy syringe needle access.

Item#	Capacity(mL)	Top Joint	Bottom joint
S234504	500	24/40	24/40
S234004	1000	24/40	24/40

#### Accessories:

S181530 Replacement 4mm Teflon® Plug Only S201530 2mm Teflon® "T"-bore Stopcock Plug



#### **SOLVENT STILL HEAD**

Syringe port has 14/20 outer joint for a rubber septum and a 4mm Teflon<sup>®</sup> Stopcock. Solvent is drained through 2mm T-bore Teflon<sup>®</sup> stopcock. The drainage arm has a 14/20 inner joint.

Item#	Capacity(mL)	Top Joint	Bottom joint
S244504	500	24/40	24/40
S244004	1000	24/40	24/40
S244509	1000	24/40	29/42

#### **Accessories:**

S181530	Replacement 4mm Teflon® Plug Only
S201530	2mm Teflon <sup>®</sup> "T"-bore Stopcock Plug
A741420	Evacuation/purging adapter,14/20



#### **SOLVENT STILL HEAD, HIGH VACUUM VALVES**

Capacity(mL)

Item#

For great solvent/chemical resistance, the two 0-4mm high vacuum valves have Teflon<sup>®</sup> covers over the two Viton<sup>®</sup> O-ring on the shaft and one integral Teflon<sup>®</sup> O-rings on the tip, without exposing any material other than Teflon<sup>®</sup> to any solvents. Syringe port has a 4mm Teflon<sup>®</sup> stopcock and a 14/20 outer joint. Delivery port has 14/20 inner joint.

Joints

S264250	250	24/40
Accessorie	s:	
S181530	Replacement 4mm	Teflon® Plug Only
S660004	0-4mm high vacuum	metering plug and
	control valve (Teflon	® protect O-rings)
A741420	Evacuation/purging	adapter,14/20

#### **SOLVENT STILL, BUILT-IN CONDENSER**

Grease-free design. Same as above with 14/10 threaded joint and Teflon<sup>®</sup>-lined septum for syringe access.

Item#	Capacity(mL)	Joint
S144125	125	24/40

#### Accessories:

Replacement 4mm Double Oblique PTFE Plug
 RC112 Replacement Nylon® compression cap
 R1420 Replacement Teflon®-lined silicone septum



# **SOLVENT STILL, ACCESSORIES**



#### **DISTILLING HEAD, SOLVENT**

Upper sampling port has a 4mm Teflon<sup>®</sup> stopcock with a 14/20 outer joint for use with septa. Lower drain is centered to allow total drainage of storage head.

Item#	Take-off	Capacity	Double Oblique
	Joint	(mL)	Stopcock Bore(mm)
S25125	0 14/20	250	2
S25425	0 24/40	250	2
S25450	0 24/40	500	2
S25400	0 24/40	1000	2

#### Accessories:

S181530 Replacement 4mm Teflon® Plug Only S211944 Replacement 2mm Double Oblique PTEF Plug



#### SEPTUM, STOPPER, SLEEVE TYPE

Flanged type stopper with a hollow plug and sleeve extension that folds down over the neck of vessel, tubing, etc. The diaphragm can be punctured with a syringe needle, resealing after needle is withdrawn.

Item#	For use with
RS111420	14/20 outer joint
RS111922	19/22 outer joint
RS112440	24/40 outer joint
RS112942	29/42 outer joint



#### SYRINGE NEEDLE, STAINLESS STEEL

Long needle for solvent retrieval.

Item#	O.D.(mm)	Length (mm)
S380216	1.2	180
S380221	1.2	200
S380230	1.6	300



# STOPPER, PENNY-HEAD, GLASS, HOLLOW

All sizes are with joints. Heavy wall design.

Item#	Joint
S401018	10/18
S401410	14/10
S401420	14/20
S401922	19/22
S402440	24/40
S402942	29/42
S403445	34/45
S404550	45/50



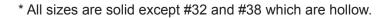
# STOPPER, PENNY-HEAD, GLASS, SOLID

Item#	Joint
S291018	10/18
S291030	10/30
S291420	14/20
S291922	19/22
S292440	24/40
S292942	29/42



# STOPPER, GLASS, FLASK LENGTH, PENNY-HEAD

Item#	Joint*
S280013	# 13
S280016	# 16
S280019	#19
S280022	#22
S280027	#27
S280032	#32
S280038	#38







#### STOPPER, CAP DESIGN

For apparatus having an inner opening.

Item#	Joint
S391420	14/20
S392440	24/40
S392942	29/42



#### STOPPER, WITH #15 O-RING JOINT

For use with manifolds having #15 O-ring joints. Supplied completely with One #116(R116) Viton® O-ring.

Item#	Description
S480015	#15 O-ring joint stopper
Accessories:	

CC2815 #15 O-ring joint stainless steel clamp

R116 #116 Viton® O-ring



#### STOPPER, SPHERICAL, PENNY-HEAD

Hollow stopper for use with spherical socket joint.

Item#	Spherical Size
S450035	35

Accessory:

CC3525 Metal clamp for 35/20 or 35/25 spherical joint



#### STOPPER, TEFLON®

Teflon® handle stoppers for easy griping.

Item#	Joint
S111420	14/20
S111922	19/22
S112425	24/25
S112440	24/40
S112942	29/42
S113445	34/45



# STOPPER, TUBE-CONNECTING

#### STOPPER, TEFLON®, FLASK LENGTH

Item#	Joint Size
S120013	#13
S120016	#16
S120022	#22
S120027	# 27
S120038	# 38



# STOPPER, PTFE

Teflon<sup>®</sup> stopper has a Nylon<sup>®</sup> extraction nut permitting easy removal of the stopper from the glass outer joint.

Item#	Joint
S531018	10/18
S531420	14/20
S531922	19/22
S532440	24/40



#### **TUBE, CONNECTING, Y-SHAPE**

Item#	Tubing O.D.(mm)
T110800	8



## **TUBE, CONNECTING, T-SHAPE**

Item#	Tubing O.D.(mm)
T120800	8
T121000	10



#### **CHECK VALVE**

All glass, with ground seat for liquid seal.

Item#	Hose Connection(mm)
V180008	8





# SLEEVE, TEFLON®, RIBBED WITH GRIPPING RING

Item#	Joint
T131420	14/20
T131922	19/22
T132440	24/40
T132942	29/42
T133445	34/45

#### **SPRING, STAINLESS STEEL**



Item#	Length of Coil(mm)
TH006	6.35
TH025	25.0
TH032	32.0



**JOINT CLIP, STANDARD TAPER JOINT** Made of plastic.

Item#	Joint
CS001420	14/20
CS001922	19/22
CS002440	24/40
CS002942	29/42
CS003445	34/45
CS004550	45/50



## **GLASS CUTTER, NATURAL DIAMOND**

With rack on shank for breaking off single or double strength glass. Extra large natural diamond for durability.

Item# DC18001

# **CLAMP, HORSESHOE STYLE**

Made of aluminum with black epoxy coating.

Item#	For Flange Size
CC0057	57mm
CC0080	80mm



# CLAMP, PINCH, STAINLESS STEEL, SPHERICAL

With a screw type locking nut.

Item#	Spherical Joint size/O-ring Joint Size
CC0012	12/5 ball joint, or #5 O-ring joint stainless steel clamp
CC0018	18/8 ball joint, or #9 O-ring joint stainless steel clamp
CC2815	28/15 ball joint, or #15 O-ring joint stainless steel clamp
CC3525	35/20,35/25 ball joint, or #25 O-ring joint stainless steel clamp
CC0050	50/30 ball joint, or #30 O-ring joint stainless steel clamp
CC0065	65/40 ball joint, or #40 O-ring joint stainless steel clamp
CC0075	75/50 ball joint, or #50 O-ring joint stainless steel clamp





# O-RING, VITON®

For solvent and chemical compatibility.



Item#	Din	nensions	(mm)	Possible Application
	Size	I.D.	W	
R007	007	3.70	1.78	0-4mm high vacuum plug-tip or
				5/5 threaded joint
R010	010	6.07	1.78	0-4mm high vacuum plug-shaft
				7/10 threaded joint
R013	013	10.8	1.78	O-ring for 15mm stopper of internal thread
R014	014	12.30	1.78	14/10 threaded joints-Microscale
R107	107	5.23	2.62	Thermometer/inlet Adapters
R108	108	6.0	2.62	Top O-ring for 0-8mm high vacuum
				valve plug
R110	110	9.2	2.62	O-ring for 0-8mm high Vacuum valve
				plug/0-12mm high vacuum valve tip O-ring
R112	112	12.4	2.62	0-12mm high Vacuum valve shaft O-ring
R116	116	18.7	2.62	#15 O-ring joint
R121	121	26.6	2.62	O-ring for 25mm stopper of internal thread
R212	212	21.8	3.50	O-ring for 25mm bushing of internal thread
R221	221	21.8	3.50	Replacement #221 O-ring for Rodaviss joint
R223	223	40.9	3.50	Replacement #223 O-ring for Rodaviss joint
R225	225	4.72	3.50	O-ring for #50 internal thread
R226	226	50.4	3.50	O-ring for #40 O-ring joint
R229	229	59.9	3.50	O-ring for #50 O-ring joint
R331	331	56.5	5.33	57mm flat O-ring flange



# FOUR FINGER CLAMP (SHANK)

Die-cast alloy, Ni/Cr plated finish, with cork lined interlocking jaws. Accepts articles up to 80mm in diameter.

Item#	Model
W170004	Chromed



### **ACCESSORIES**

#### THREE FINGER DOUBLE ADJUST-ABLE CLAMP (LARGE)

Double adjustable, PVC coated prongs, made of chrome-plated Zinc-alloy. Accept objects from 0 to 60mm.

#### Item#

W181103



#### THREE FINGER DOUBLE ADJUST-ABLE CLAMP (SMALL)

Double adjustable, PVC coated prongs, made of chrome-plated Zinc-alloy. Accept objects from 0 to 30mm.

#### Item#

W192203



#### **BOSSHEAD**

Chrome plated finish, plastic headed screws. For rods up to 15mm diameter.

#### Item#

W200002



#### **CLAMP THERMOMETER EXTENSION**

Extension rod 10mm in diameter. Total length: 200mm.

#### Item#

W140200



#### **CHAIN CLAMP**

With chain and spring, for diameter from 80mm to 150mm.

#### Item#

W150150





#### **SPATULAS**

One end rounded and bend up, one end square.



Item#	Length(mm)
W160100	100
W160120	120
W160125	125
W160140	140
W160150	150
W160160	160
W160180	180
W160200	200
W160220	220
W160230	230

### **WEIGHT RING**

8

Cast iron, PVC coated rings, for stabilizing Erlenmeyer flasks. Immersed in water.

Item#	Weight(kg)	I.D(mm)	For flasks
W110048	0.22	48	125-700mL
W110056	0.45	56	250-1000mL

# CAP, COMPRESSION, WITH HOLE



Replacement caps with hole for use with thermometer/inlet adapters or microscale reaction vials.

Item#	Size	Possible Application	Material
	(mm)		
RC005	8	Side port Hickman still head	Phenolic
RC009	13	Thermometer/inlet adapters	Nylon®
RC112	20	14/10 threaded joints-Microsca	ale Nylon®
RC2440	24	24/40 Rodaviss <sup>®</sup> Joint	Nylon <sup>®</sup>



# SEPTUM, TEFLON®-LINED SILICONE RUBBER

Made of silicone rubber with PTFE face.

Item#	Size (mm)	Possible Application
R1408	8	Side port-Hickman still head
R1413	13	Thermometer/inlet adapters
R1420	20	14/10 threaded joints



#### REMOVABLE HOSE CONNECTION, FOR GL THREAD

With Caps listed below. Order each part separately.

		1 1 7
Item#	Size	Style
R201402	14	Straight
R201801	18	Straight
RC14	14	#14 Nylon <sup>®</sup> Cap with
		9.5mm hole
RC18	18	#18 Nylon <sup>®</sup> Cap with
		11mm hole



#### **PLURO-STOPPER**

Used with Buchner and fritted glass funnels.

Item#	Size	Top/Bottom O.D. (mm)	Top/Bottom I.D. (mm)
	#1	21×11	17×7
D40	#3	37×22	31×16
P10	#5	58×38	50×30
	#6	69×45	60×36





#### SEPTUM, STOPPER, SLEEVE TYPE

Flanged type stopper with a hollow plug and sleeve extension that folds down over the neck of vessel, tubing, etc. The diaphragm can be punctured with a syringe needle, resealing after needle is withdrawn.

Item#	For use with
RS111420	14/20 outer joint
RS111922	19/22 outer joint
RS112440	24/40 outer joint
RS112942	29/42 outer joint



## SEPTUM, STOPPER, SLEEVE TYPE THREADED

Stoppers are made from natural white rubber.

Item#	Joint
RS121420	14/20
RS121922	19/22
RS122440	24/40



#### SEPTUM, STOPPER, SLEEVE TYPE

Stoppers are made from natural white rubber for use with 5mm OD NMR Tubes.

Item#	NMR TUBE OD (mm)
RS1305	5



#### SYRINGE NEEDLE, STAINLESS STEEL

Long needle for solvent retrieval.

Item#	O.D.(mm)	Length (mm)
S380216	1.2	180
S380221	1.2	200
S380230	1.6	300



#### **CANNULA, STAINLESS STEEL**

For the transfer and handing of air sensitive materials.

Item#	Gauge	O.D.(mm)	I.D.(mm)	Needle Length(mm)
C701618	16	1.65	1.20	460
C701624	16	1.65	1.20	600
C701636	16	1.65	1.20	900
C701818	18	1.30	0.80	460
C701824	18	1.30	0.80	600
C701836	18	1.30	0.80	900
C702018	20	0.90	0.60	460
C702024	20	0.90	0.60	600
C702036	20	0.90	0.60	900
C702218	22	0.70	0.40	460
C702224	22	0.70	0.40	600
C702236	22	0.70	0.40	900



#### THERMOMETER, WITH 10/18 JOINT

With 10/18 joint, immersion length is measured from the bottom of 10/18 joint on thermometer to lower end of mercury bulb. Filling liquid is not Mercury. Accuracy is  $\pm 1^{\circ}$ C.

Item#	Immersion(mm)	<b>Range</b> °C
T162511	25	-20 to 110
T162525	25	-20 to 250
T162532	25	-20 to 320
T165011	50	-20 to 110
T165025	50	-20 to 250
T165032	50	-20 to 320
T167611	76	-20 to 110
T167625	76	-20 to 250
T167632	76	-20 to 320





# STOPCOCK, TEFLON® STRAIGHT BORE

With 1:5 Teflon<sup>®</sup> plug and a threaded pressure nut. Stopcock barrels are polished to prevent PTFE plug from scratch.

Item#	Bore(mm)	Plug size	Stem O.D.(mm)
S101502	2	11/25	8
S101504	4	15.2/30	10
S101506	6	16/35	12
Accessories:			
S181125	Replacement	2mm Teflon <sup>®</sup>	Plug Only
S181530	Replacement	4mm Teflon®	Plug Only
S181635	Replacement	6mm Teflon®	Plug Only



# STOPCOCK REPLACEMENT PLUG, 1:5 TEFLON®, STRAIGHT BORE

This replacement kit is complete with one Teflon<sup>®</sup> plug (1:5 taper), one Teflon<sup>®</sup> washer, one O-ring.

Item#	Plug size	Bore(mm)	Stopcock Type
S181125	11/25	2	handle and nut
S181530	15.2/30	4	handle and nut
S181635	16/35	6	handle and nut



# STOPCOCK REPLACEMENT PLUG, 1:5 TEFLON®, METERING VALVE

With a threaded Teflon<sup>®</sup> needle valve for the fine control of flow through the bore of the stopcock plug. This replacement kit is complete with all the components.

Item#	Plug Size	Bore(mm)
S191125	11/25	2
S191530	15.2/30	4



## STOPCOCK, 1:5 TEFLON®, T-BORE

Stopcock with three stems sealed 90°apart. Teflon<sup>®</sup> Plug has a "T" shape bore to connect any two or all three stems.

Item#	Plug Size	Bore(mm)	Stem O.D.(mm)	
S16153	0 15.2/30	2	8	
S16163	5 16/35	4	10	
Accessories:				
S20153	0 2mm Te	flon <sup>®</sup> "T"-bore	e Stopcock Plug	
S20163	5 4mm Te	flon <sup>®</sup> "T"-bore	e Stopcock Plug	



# STOPCOCK REPLACEMENT PLUG, 1:5 TEFLON®, T-BORE

Item#	Plug Size	Bore(mm)
S201530	15.2/30	2
S201635	16/35	4



# STOPCOCK, 1:5 TEFLON®, DOUBLE OBLIQUE BORE With polished barrels.

Item#	Plug Size	Bore(mm)	Stem O.D.(mm)
S171244	12.9/44	2	8
S171444	14.4/44	4	10
Accesso	ries:		
S211944	Replaceme	ent 2mm Dou	ble Oblique PTFE Plug
S211444	Replacem	ent 4mm Dou	ble Oblique PTFE Plug





# STOPCOCK REPLACEMENT PLUG, 1:5 TEFLON®, DOUBLE OBLIQUE BORE

Item#	Plug Size	Bore(mm)
S211944	12.9/44	2
S211444	14.4/44	4



# STOPCOCK,TEFLON®,120° BORE

A 1:5 taper Teflon  $^{\text{®}}$  stopcock with three sidearms sealed 120  $^{\circ}$  apart Plug has a bore to allow connection of any two arms at once.

Item#	Plug Size	Bore(mm)	Stem O.D.(mm)
S411530	15.2/30	2	8
Accesso	ry:		
S221530	2mm Te	flon <sup>®</sup> 120° F	Bore Stopcock Plua



#### STOPCOCK, GLASS, HIGH VACUUM, STRAIGHT BORE

Plug is precision ground and hand-lapped with corresponding numbers one the barrel and plug, 1:10 taper. With constant pressure retention spring and clip.

Item#	Plug Size	Bore(mm)	Stem O.D.(mm)
S331230	12/30	2	8
S331740	17/40	4	10
S332044	20/44	6	12

#### **Accessories:**

S691230	Replacement S.S. Retention for 2mm Glass Stopcock
S691740	Replacement S.S. Retention for 4mm Glass Stopcock
S692044	Replacement S.S. Retention for 6mm Glass Stopcock



#### STOPCOCK, STRAIGHT BORE, GLASS, INTERCHANGEABLE

Plugs and barrels are ground to be interchangeable, with 1:10 taper.

Item#	Bore(mm)	Stem O.D. (mm)	Supplied
S321230	2	8	Complete
S321740	4	10	Complete
S322044	6	12	Complete
Accessori	es:		
S461230	Replaceme	nt 2mm Glass	s Plug Only
S461740	Replaceme	nt 4mm Glass	s Plug Only
S462044	Replacement 6	mm Glass Pl	ug Only
S691230	Replacement S.	S. Retention	for 2mm Glass Stopcock
S691740	Replacement S.	S. Retention	for 4mm Glass Stopcock
S692044	Replacement S.	S. Retention	for 6mm Glass Stopcock



#### STOPCOCK REPLACEMENT PLUG 1:10 GLASS

To be used with constant pressure retention kit (S69)

Item#	Bore(mm)	Plug size(mm)	Stopcock Type
S461230	2	12/30	Straight glass
S461740	4	17/40	Straight glass



#### STOPCOCK, GLASS, T-BORE

With solid glass plug. With constant pressure retention spring and clip.

Item#	Plug Size	Bore(mm)	Stem O.D.(mm)
S310217	12/30	2	8
S311740	17/40	4	10
S312044	20/44	6	12
Accesso	ries:		
S510217	Replacemer	nt "T"-bore gla	ass plug, 2mm hole

S511740 4mm Glass "T"-bore Stopcock Plug

S512044 Replacement T-bore glass plug, 6mm hole

S691230 Replacement S.S. Retention for 2mm Glass Stopcock

S691740 Replacement S.S. Retention for 4mm Glass stopcock

S692044 Replacement S.S. Retention for 6mm Glass Stopcock





#### REPLACEMENT STAINLESS STEEL RETENTION KIT

Item#	Plug Size(mm)
S691230	12/30
S691740	17/40
S691750	17.35/50
S691656	16.2/56
S692044	20/44

#### STOPCOCK, GLASS, HIGH VACUUM, DOUBLE OBLIQUE BORE

Sidearm O.D.(mm)

With solid glass plug. Barrel and plug are precision ground, hand lapped with corresponding numbers on the barrel and plug. With constant pressure retention spring and clip.



Item#

S391656	16.2/56	4	10	
Accessorie	es:			
S691656	Replac	ement S.S	. Retention Kit for	
	16.2/	56 Glass St	topcock	

Plug Size BoreSize(mm)

#### STOPCOCK, GLASS, HOLLOW PLUG, OBLIQUE, HIGH VACUUM

Precision ground with corresponding numbers on the barrel and plug. Lower vacuum chamber is evacuated via a separate 2mm hole in the plug which is not in the line of flow.



item#	Plug Size	Bore(mm)	Stem O.D.(mm)
S341750	17.35/50	4	10
S342565	25/65	8	16



# STOPCOCK, GLASS, HOLLOW PLUG, DOUBLE OBLIQUE, HIGH VACUUM

Precision ground with corresponding numbers on the barrel and plug. Lower vacuum chamber is evacuated via a separate 2mm hole in the plug which is not in the line of flow.

Item#	Plug Size	Bore(mm)	Stem O.D.(mm)
S351656	16.2/56	4	10



#### STOPCOCK, GLASS, HOLLOW PLUG, OFFSET, HIGH VACUUM

Precision ground with corresponding numbers on the barrel and plug. Lower vacuum chamber is evacuated via a separate 2mm hole in the plug which is not in the line of flow.

Item#	Plug Size	Bore(mm)	Stem O.D.(mm)
S701240	12.6/40	2	8
S701754	17.35/50	4	10
S701756	17.35/50	6	12



#### STOPCOCK, GLASS, HOLLOW PLUG, 90°, HIGH VACUUM

Precision ground with corresponding numbers on the barrel and plug. Lower vacuum chamber is evacuated via a separate 2mm hole in the plug which is not in the line of flow.

Item#	Plug Size	Bore(mm)	Stem O.D.(mm)
S711240	12.6/40	2	8
S711754	17.35/50	4	10
S711756	17.35/50	6	12



#### STOPCOCK, GLASS, HOLLOW PLUG, T-TYPE, HIGH VACUUM

Precision ground with corresponding numbers on the barrel and plug. Lower vacuum chamber is evacuated via a separate 2mm hole in the plug which is not in the line of flow.

Item#	Plug Size	Bore(mm)	Stem O.D.(mm)
S721240	12.6/40	2	8
S721754	17.35/50	4	10







Complete with control knob and PTFE stem having three O-rings.



Item#	Description
S540004	0-4mm high vacuum plug and control knob Viton <sup>®</sup> O-ring at tip
S540008	0-8mm high vacuum plug and control knob Viton <sup>®</sup> O-ring at tip
S540012	0-12mm high vacuum plug and control knob Viton <sup>®</sup> O-ring at tip

#### Accessories:

ltem#

ltem#

R7010	Viton® O-ring replacement Kit (Two 010 shaft O-rings
	and one 007 tip O-ring)for 0-4mm plug
R108110	Viton® O-ring replacement Kit (Two 010 shaft O-rings
	and one 007 tip O-ring)for 0-4mm plug
R110112	Viton® O-ring replacement Kit (Two 010 shaft O-rings
	and one 007 tip O-ring)for 0-4mm plug

#### VALVE, HIGH VACUUM, PTFE, O-RING, 90°



With two 9mm O.D. sidearms sealed to the barrel at a 90° angle to one another. The non-rotating PTFE plug has three O-rings, the tip O-ring making the primary seal on the precision formed tapered seat.

Description

iteiii <del>n</del>	Description
S550004	0-4mm high vacuum valve,90°, complete
Accessory:	
S540004	0-4mm high vacuum plug and control knob Viton® O-ring at tip

#### VALVE, HIGH VACUUM, PTFE, O-RING, 180°

With two 9mm O.D. sidearms sealed to the barrel at a  $90^{\circ}$  angle to one another. The non-rotating PTFE shaft has three O-rings, the tip O-ring making the primary seal on the precision formed tapered seat . For replacement Viton® O-ring Kit, see R7010,or R108110.

Description



iteiii <del>n</del>	Description
S560004	0-4mm high vacuum valve ,180 $^{\circ}$
S560008	0-8mm high vacuum valve ,180°
Accessories:	
S540004	0-4mm high vacuum plug and control knob Viton® O-ring at tip
S540008	0-8mm high vacuum plug and control knob Viton® O-ring at tip



#### VALVE, HIGH VACUUM, PTFE, O-RING, THREE-WAY

With two 9mm O.D. sidearms sealed to the barrel at a  $90^{\circ}$  angle to one another. The non-rotating PTFE plug has three O-rings, the tip O-ring making the primary seal on the precision formed tapered seat.

Item#	Description
S580008	0-8mm high vacuum valve (3-way)
S580012	0-12mm high vacuum valve (3-way)



#### Accessories:

S540008	0-8mm high vacuum plug and
	control knob Viton® O-ring at tip
S540012	0-12mm high vacuum plug and
	control knob Viton® O-ring at tip

#### VALVE, HIGH VACUUM, PTFE, O-RING, T-TYPE

With two 9mm O.D. sidearms sealed to the barrel at a 90° angle to one another, The non-rotating PTEE shaft has three O-rings, the tip O-ring making the primary seal on the precision formed tapered seat. For replacement Viton® O-ring Kit, see R110112.

Item#	Description
S590012	0-12mm high vacuum valve(T-Type)
Accessory:	
S540012	0-12mm high vacuum plug and control knob Viton® O-ring at tip



#### PLUG, HIGH VACUUM, TEFLON® PROTECTED

Complete with control knob. Viton® O-rings on PTEF shaft are protected with precision Teflon® wipers. The plug has a machined-in integral PTEF tip O-ring to make the primary seal. This design provides for an excellent vacuum tight seal without exposing any material other than Teflon® to chemicals.

Item#	Description
S600004	0-4mm high vacuum plug and control knob(Teflon <sup>®</sup> O-ring at tip)
S600008	0-8mm high vacuum plug and control knob(Teflon <sup>®</sup> O-ring at tip)
S600012	0-12mm high vacuum plug and control knob(Teflon <sup>®</sup> O-ring at tip)





#### VALVE, HIGH VACUUM, TEFLON® PROTECTED, 180°

With two 9mm O.D. sidearms sealed to the barrel at a 180° angle to one another. Viton® O-ring on PTFE shaft are protected with precision Teflon® wipers. The plug has a machined-in integral PTFE tip O-ring to make the primary seal. This design provides for an excellent vacuum tight seal without exposing any material other than Teflon® to chemicals.



Item#	Description
S620004	0-4mm high vacuum valve(180°)
S620008	0-8mm high vacuum valve(180°)
S620012	0-12mm high vacuum valve(180°)
Accessories:	
S600004	0-4mm high vacuum plug and control
	Knob(Teflon® covered O-ring)
S600008	0-8mm high vacuum plug and control
	Knob(Teflon <sup>®</sup> covered O-ring)
S600012	0-12mm high vacuum plug and control
	Knob(Teflon <sup>®</sup> covered O-ring)

#### VALVE, HIGH VACUUM, TEFLON® PROTECTED, LOW HOLD UP

With two 9mm O.D. sidearms bent to minimize hold up of liquids,. Viton® O-ring on PTFE shaft are protected with precision Teflon® wipers. The plug has a machined-in integral PTFE tip O-ring to make the primary seal. This design provides for an excellent vacuum tight seal without exposing any material other than Teflon® to chemicals

**Description** 



Item#

S630004	0-4mm high vacuum valve(Low hold up)
S630008	0-8mm high vacuum valve(Low hold up)
S630012	0-12mm high vacuum valve(Low hold up)
Accessories:	
S600004	0-4mm high vacuum plug and control
	Knob(Teflon <sup>®</sup> covered O-ring)
S600008	0-8mm high vacuum plug and control
	Knob(Teflon <sup>®</sup> covered O-ring)
S600012	0-12mm high vacuum plug and control
	Knob(Teflon® covered O-ring)



## VALVE, HIGH VACUUM, TEFLON® PROTECTED, THREE-WAY

Viton® O-ring on PTFE shaft are protected with precision Teflon® wipers. The plug has a machined-in integral PTFE tip O-ring to make the primary seal. This design provides for an excellent vacuum tight seal without exposing any material other than Teflon® to chemicals.

Item#	Description
S640008	0-8mm high vacuum valve(3-way)
Accessory:	
S600008	0-8mm high vacuum plug and control Knob(Teflon <sup>®</sup> covered O-ring)



## PLUG, HIGH VACUUM, TEFLON® PROTECTED, METERING

Complete with control knob. Viton® O-rings on PTEF shaft are protected with two precision Teflon® wipers (or as shown in the second picture, O-ring is inside shaft). The plug has a machined-in integral PTFE tip O-ring to make the primary seal. This design provide for an excellent vacuum tight seal without exposing any material other than Teflon® to chemicals.

Item#	Description
S660004	0-4mm high vacuum metering plug and
	control Valve (Teflon® half-covered O-ring)
S660008	0-8mm high vacuum metering plug and
	control Valve (Teflon® half-covered O-ring)
S660012	0-12mm high vacuum metering plug and
	control Valve (Teflon® half-covered O-ring)







## VALVE, HIGH VACUUM, TEFLON® PROTECTED, 90° METERING

Viton<sup>®</sup> O-ring on PTFE shaft are protected with precision Teflon<sup>®</sup> wipers. The plug has a machined-in integral PTFE tip O-ring to make the primary seal. This design provides for an excellent vacuum tight seal without exposing any material other than Teflon<sup>®</sup> to chemicals. The glass portion has two sidearms sealed to the barrel at a 90° angle to one another.

Item#	Description
S670008	0-8mm high vacuum valve 90° (Teflon <sup>®</sup> covered O-rings)
Accessory: S660008	0-8mm high vacuum metering plug and control Valve (Teflon <sup>®</sup> half-covered O-ring)

# VALVE, HIGH VACUUM, TEFLON® PROTECTED, LOW HOLD UP, METERING

Viton® O-ring on PTFE shaft are protected with precision Teflon® Wipers. The plug has a machined-in integral PTFE tip O-ring to make the primary seal. This design provides for an excellent vacuum tight seal without exposing any material other than Teflon® to chemicals. With two 9mm O.D. sidearm bent to minimize hold up of liquids.



Item#	Description
S680004	0-4mm high vacuum valve low hold up metering
S680008	0-8mm high vacuum valve low hold up metering
S680012	0-12mm high vacuum valve low hold up metering

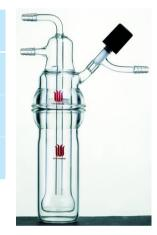
	<b>3</b>
Accessories:	
S660004	0-4mm high vacuum metering plug and
	control valve(Teflon <sup>®</sup> covered O-rings)
S660008	0-8mm high vacuum metering plug and
	control Valve (Teflon® half-covered O-ring)
S660012	0-12mm high vacuum metering plug and
	control Valve (Teflon® half-covered O-ring)



#### **SUBLIMATOR**

A grease-free, two-piece sublimation apparatus consisting of an upper water cooled condenser and lower vessel to hold the material to be sublimed. The sublimate collects on the lower end of the condenser which has a flat bottom. Condenser is constructed using a grease-free, threaded valve. Connection of the condenser and lower vessel via an O-ring joint enables the two parts to be gently separated for maximum product recovery. Complete apparatus consists of the cold finger condenser, lower vessel, Viton® O-ring and stainless steel pinch clamp.

Item#	Description	Capacity	Joint	O-Ring	Clamp	
		(mL)	Size	Size	Size	
S732510	10mL sublimation Complete	10	25	217	35	
S734040	40mL sublimation Complete	40	40	226	65	
S735060	60mL sublimation Complete	60	50	229	75	

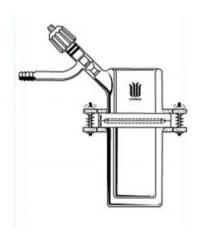


Accessories:	Application
CC3525	#35 Stainless steel clamp or #25 O-ring joint
CC0065	#65 Stainless steel clamp or #40 O-ring joint
CC0075	#75 ball joint or #50 O-ring joint
R217	#217 Viton® O-ring for #25 O-ring joint
R226	#226 Viton® O-ring for #40 O-ring joint
R229	#229 Viton® O-ring for #50 O-ring joint
S600004	0-4mm high vacuum plug and control knob
	(Teflon® protected O-ring)



#### **SUBLIMATION APPARATUS**

Two-piece grease-free sublimer with a flat bottom to enable heating on a hot plate stirrer. Condenser has a large top opening for use with dry ice/acetone or liquid nitrogen. Connection between the flask and condenser is made with a flat O-ring joint permitting parts to be gently separated for maximum product recovery. The capacity listed is that below the bottom of the cold finger. Vacuum control is provided by a 0-8mm high vacuum valve. Complete apparatus consists of the condenser, flask, Viton® O-ring and horseshoe clamp.



Item# D	escription	Capacity (mL)	O-Ring Size	Flange Size(mm)
S740100	100mL Sublimer Complete	100	331	57
S740150	150mL Sublimer Complete	150	339	80

#### **Replacement Components:**

R331	#331 Viton® O-ring
R339	#339 Viton® O-ring
S600008	0-8mm PTFE Plug Only
CC0057	57mm Horseshoe Clamp
CC0080	80mm Flange Horseshoe Clamp



#### SUBLIMATOR, WITH 2MM GLASS STOPCOCK

Supplied with a special 25mL long-neck flask for small volume efficiency.

Item#	Stopcock	Joint
D232440G	2mm Glass	24/40

#### **Accessories:**

DF302425	Flask, round bottom, long neck, 25mL
S461230	Replacement 2mm Glass Plug Only
S691230	Replacement S.S. Retention for 2mm Glass stopcock



#### ADAPTER, GAS INLET/OUTLET

For microscale applications.

Item#	Joint	Hose Connection
	Joint	O.D.(mm)
A301410	14/10	8



## ADAPTER, VACUUM, WITH 1:5 TEFLON® STOPCOCK

For microscale applications.

Item#	Joint	Stopcock	<b>Hose Connection</b>
		Bore (mm)	O.D.(mm)
A381410	14/10	2	8



## ADAPTER, INLET OR THERMOMETER

With a compression cap and Viton® O-ring to form a vacuum tight seal. To use it as syringe port, simply replace the O-ring with Teflon®-lined septum. Cap accommodates 5.0-7.5mm O.D. thermometer. Supplied with one Nylon® cap (RC009) and one Vilton® O-ring (R107).

Item#	Joint
A771410	14/10



## ADAPTER, THERMOMETER, WITH HOSE CONNECTION

With a compression cap and Viton® O-ring to form a vacuum tight seal. To use it as syringe port, simply replace the O-ring with Teflon® - lined septum. Cap accommodates 5.0-7.5mm O.D. thermometer. Supplied with one Nylon® cap (RC009) and one Vilton® O-ring (R107).

Item#	Joint
A781410	14/10





#### ADAPTER, DISTILLATION, THREADED

Supplied with one holed compression cap and one Viton® O-ring. For replacement caps, see RC112; for Viton® O-ring, see R014.

**Item# Joint** A351410 14/10



## ADAPTER, CLAISEN, THREADED

Supplied with two holed compression caps, two Viton® O-rings and two Teflon®-lined silicone rubber septa. For replacement caps, see RC112; for Viton® O-rings, see R014; for septa, see R1420.

**Item# Joint** A371410 14/10



## ADAPTER, VACUUM TAKEOFF, THREADED

Supplied with one holed compression cap and one Viton<sup>®</sup> O-ring. For replacement caps, see RC112; for Viton<sup>®</sup> O-ring, see R014.

**Item# Joint** A621410 14/10



#### CONDENSER, AIR REFLUX, THREADED

Supplied with one holed compression cap one Viton<sup>®</sup> O-ring. For replacement caps, see RC112; for Viton<sup>®</sup> O-rings, see R014.

Item# Joint Effective Length (mm)

C221410 14/10 100



#### **COLUMN, DISTILLING, VIGREUX**

Supplied with one holed compression cap and one Viton® O-ring. For replacement caps, see RC112; for Viton® O-rings, see R014.

Item#	Joint	Overall Length (mm)	Length Indented
			Section (mm)
C221410B	14/10	122	75



## **COLUMN, AIR REFLUX, 14/20 JOINT**

		Overall	Length
Item#	Joints	Length	between
		(mm)	Joints(mm)
C221420	14/20	143	96



## CONDENSER, REFLUX, JACKETED, THREADED

I.D. of inner tube is designed large enough to accept a thermometer. Supplied with one holed compression cap and one Viton® O-ring. For replacement caps, see RC112; for Viton® O-ring, see R014.

Item#	Joint	Jacket Length	<b>Hose Connection</b>
		(mm)	O.D. (mm)
C201080	14/10	80	8



## **CONDENSER, COIL REFLUX**

For low boiling solvents. Supplied with one holed compression cap and one Viton®O-ring. For replacement caps, see RC112; for Viton®O-rings, see R014; for septa, see R1420.

Item#	Joint
C321410	14/10





## TUBE, DRYING, 90° BENT

Item#	Joint
A851410	14/10



#### **HICKMAN STILL HEAD**

Designed for microscale fractional distillation. Supplied with one compression cap, one Viton® O-ring and one Teflon® - faced silicone rubber septum. For replacement caps, see RC112; for Viton® O-rings, see R014; for septa, See R1420.

Item#	Joint
H101410	14/10



#### HICKMAN STILL HEAD, WITH SIDE PORT

Side port with cap and 8mm Teflon<sup>®</sup>-lined septum for syringe injection or retrieval. Designed for microscale fractional distillation. Supplied with one compression cap, one Viton<sup>®</sup> O-ring and one Teflon<sup>®</sup> -faced silicone rubber septum. For replacement caps, see RC005 and RC112; for Viton<sup>®</sup> O-rings, see R014; for septa, see R1408 and R1420.

Item#	Joint	
H121410	14/10	



#### DISTILLATION HEAD, HICKMAN-HINKLE, WITH SIDE PORT

This head has a threaded side port with septum and cap for easier syringe access to well contents. Supplied with one compression cap, one Viton<sup>®</sup> O-ring and one Teflon<sup>®</sup>-faced silicone rubber septum. For replacement caps, see RC005 and RC112; for Viton<sup>®</sup> O-rings, see R014; for septa, see R1408 and R1420.

Item#	Joint	
H141410	14/10	



## **TUBE, CRAIG RECRYSTALLIZATION**

Complete with a glass outer tube and an inner plug.

Item#	<b>Capacity Below Grind</b>	
T140002	2mL, Complete	



## VIAL, CONICAL REACTION, HEAVY WALL, GRADUATED

Supplied with one holed compression cap, one Viton® O-ring and one Teflon® -faced silicone rubber septum. For replacement caps, see RC112; For Viton® O-rings, see R014; for septa, see R1420.

Item#	Joint	Capacity(mL)
V130501	5/5*	0.1
V130701	7/10**	0.1
V130711	7/10**	1
V131003	14/10	3
V131005	14/10	5
V131008	14/10	8

<sup>\*5/5</sup> joint uses RC005 cap, R1408 septa and R006 O-ring.



## **CONICAL REACTION VIAL, 14/20, GRADUATED**

Heavy wall vials have an internal conical bottom and flat bottom.

Item#	Joint	Capacity(mL)
V141003	14/20	3
V141005	14/20	5
V141008	14/20	8



<sup>\*\*7/10</sup> joint uses RC009 cap, R1413 septa and R107 O-ring.



## FLASK, ROUND BOTTOM, THREADED

Supplied with one holed compression caps, one Viton® O-rings and one Teflon® - faced silicone rubber septum. For replacement caps, see RC112; for Viton® O-rings, see R014; for septa, see R1420.

Item#	Joint	Capacity (mL)
F301005	14/10	5
F301010	14/10	10
F301025	14/10	25



#### FLASK, PEAR SHAPE, THREADED

Supplied with one compression cap, one Viton® O-ring and one Teflon® –faced silicone rubber septum. For replacement caps, see RC112; for Viton® O-rings, see R014; for septa, see R1420.

Item#	Joint	Capacity(mL)
F321005	14/10	5
F321010	14/10	10
F321025	14/10	25



#### FLASK, ROUND BOTTOM, 3-NECK

Microscale, round bottom flask with three 14/10 outer ground joints externally threaded. For replacement caps, see RC112; for Viton® O-rings, see R014; for septa, see R1420.

Item#	Joint	Capacity(mL)
F591025	14/10	25
F591050	14/10	50



## **FUNNEL, FILTER**

With 14/20 joints and a 20mm O.D. fritted disc.

Item#	Joints	Disc O.D.	Disc
		(mm)	Porosity
F381420M	14/20	20	M



#### FILER FUNNEL, HIRSCH

With 10mm O.D. fritted disc of coarse porosity for all microscale application with 14/10 joints. The capacity above disc is approximately 7mL. The O.D. of plain stem is 7mm.

Item#	Porosity
F650010C	С



#### **FUNNEL, MICRO**

Item#	Description
F740027	27mm O.D. on top



## STILL, SOLVENT REFLUX, MICROSCALE

Capacity of collection bulb is 15mL and has side syringe port with cap and septum for removal of solvent. With 2mm Teflon<sup>®</sup> stopcock and 14/20 Joints.

Item#	Description
S431015	Complete, w/o two-neck flask
F411125	Two neck flask, 14/20, 25ml
RC005	8mm Side port cap with hole



#### FLASK, ERLENMEYER, THREADED

Supplied with one compression cap, one Viton® O-ring and one Teflon®-faced silicone rubber septum. For replacement caps, see RC112; for Viton® O-ring s, see R014; for septa, see R1420.

Item#	Joint	Capacity ( mL)
F501005	14/10	5
F501010	14/10	10
F501025	14/10	25





#### FLASK, FILTERING, MICROSCALE

Top is tooled for a #2 neoprene filter adapter or #3 rubber stopper.

ltem#	Capacity (mL)
F150025	25
F150050	50



#### **HEAT TRANSFER BLOCK FOR MINI VIALS**

Aluminum heat transfer block, used in place of a glass sand both in microscale experiments. It has holes to hold 3.0 and 5.0mL heavy wall reaction vials and four Craig crystallization tubes, one hold on the top for a standard thermometer.

#### Item#

H200001



#### HEATING TRANSFER BLOCK FOR ROUND BOTTOM FLASK

Aluminum heat transfer block, used in place of a glass sand both in microscale experiments. It will hold 5, 10 and 25mL round bottom flasks, one hold on the top for a standard thermometer.

#### Item#

H200003



#### **SPINVANE FOR VIALS**

Magnet is encased in PTFE and is used with conical shaped Mini-Vials.

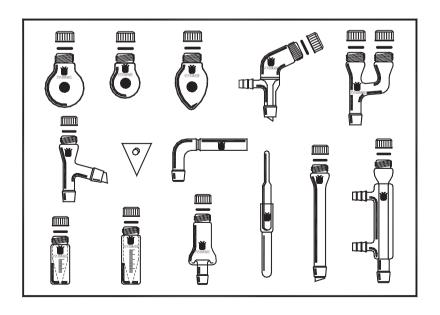
Item#	Vial size (mL)	
S470001	3.0 and 5.0	



## KIT, MICROSCALE, THREADED, 14 PIECES

Due to synthware®'s packaging flexibility, we can readily customize a kit that includes the specific components you require. Just give us a call and we'll give a quotation within 2 days. This kit contains each of the following components:

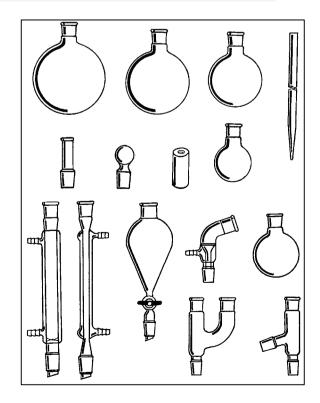
Item #	Description	Quantity
K151410	Microscale Kit	1
A371410	Claisen adapter	1
A351410	Distillation adapter	1
A621410	Vacuum take-off adapter	1
C221410	Air reflux condenser	1
C201080	Jacket condenser	1
A851410	Drying tube	1
H101410	Hickman still head	1
T140002	Craig recrystallization tube, 2mL	1
V131003	Heavy wall conical vial, 3mL	1
V131005	Heavy wall conical vial, 5mL	1
F301010	Round bottom flask, 10mL	1
F301025	Round bottom flask, 25mL	1
F321010	Pear shape flask, 10mL	1
S470001	Spinvane, Teflon®	1
K130902	Polypropylene box with adjustable compartments.	1



## **KIT, ORGANIC CHEMISTRY, 14/20**

For use in college organic laboratory teaching courses. Considering most labs have equipped with drawers for every student, this kit can be ordered in paper carton, not with plastic box and foam insert in order to reduce cost.

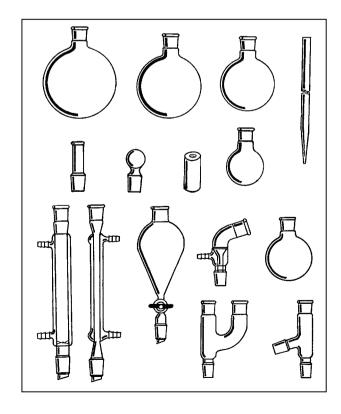
Item#	Description	Quantity
K161420	Organic Chemistry Kit, Complete	1
A371420	Claisen adapter	1
A351420	Distillation adapter, 75° Angle	1
A621420	Vacuum takeoff adapter	1
A451420	Inlet/Thermometer Adapter	1
C150190	West Condenser, 190mm Jacket Length	1
C171200	Distillation Column, 200mm Jacket Length	1
F301425	Round Bottom Flask, 25mL	1
F301450	Round Bottom Flask, 50mL	1
F301100	Round Bottom Flask, 100mL	1
F301250	Round Bottom Flask, 250mL	1
F301500	Round Bottom Flask, 500mL	1
F451125	Separatory Funnel, 125mL	1
S401420	Glass Pennyhead Stopper	1
T151922	Bleed Tube	1



## KIT, ORGANIC CHEMISTRY, 19/22

For use in college organic laboratory teaching courses. Considering most labs have equipped with drawers for every student, this kit can be ordered in paper carton, not with plastic box and foam insert in order to reduce cost.

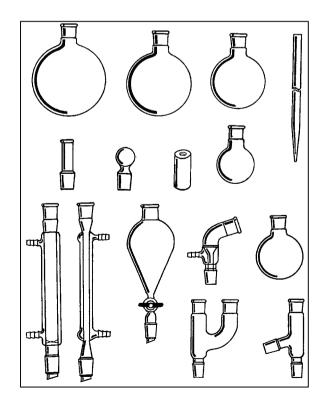
Item#	Description	Quantity
K161922	Organic Chemistry Kit, Complete	1
A371922	Claisen adapter	1
A351922	Distillation adapter, 75° Angle	1
A621922	Vacuum take-off adapter	1
A451922	Inlet/Thermometer Adapter	1
C159190	West Condenser, 190mm Jacket Length	1
C179200	Distillation Column, 200mm Jacket Length	1
F301925	Round Bottom Flask, 25mL	1
F301950	Round Bottom Flask, 50mL	1
F309100	Round Bottom Flask, 100mL	1
F309250	Round Bottom Flask, 250mL	1
F309500	Round Bottom Flask, 500mL	1
F459125	Separatory Funnel, 125mL	1
S401922	Glass Pennyhead Stopper	1
T151922	Bleed Tube	1



## KIT, ORGANIC CHEMISTRY, 24/40

For use in college organic laboratory teaching courses. Considering most labs have equipped with drawers for every student, this kit can be ordered in paper carton, not with plastic box and foam insert in order to reduce cost.

Item#	Description	Quantity
K162440	Organic Chemistry Kit, Complete	1
A372440	Claisen adapter	1
A352440	Distillation adapter, 75° Angle	1
A622440	Vacuum take-off adapter	1
A452440	Inlet/Thermometer Adapter	1
C151190	West Condenser, 190mm Jacket Length	1
C174200	Distillation Column, 200mm Jacket Length	1
F302425	Round Bottom Flask, 25mL	1
F302450	Round Bottom Flask, 50mL	1
F304100	Round Bottom Flask, 100mL	1
F304250	Round Bottom Flask, 250mL	1
F304500	Round Bottom Flask, 500mL	1
F454125	Separatory Funnel, 125mL	1
S402440	Glass Pennyhead Stopper	1
T151922	Bleed Tube	1







Item. No.	Page No.	Item. No.	Page No.	Item. No.	Page No.	Item. No.	Page No.
4.10	A			C25	2.7	D.25	40
A10		A72		C27		D37	
A11		A73		C29		D38	
12		A74		C30		D44	
13		A74-G		C31		D45	
15		A75		C32		D50	
16		A76	-	C34		D53	
17		A77	- ·-	C35		D54	
.19		A78		C36		D68	
20		A79		C36-C		DC18	121
23		A83		C37			
25		A84		C38			E
26			15,145,150	C38-C		E10	
27		A86		C39-C		E11-X/C	
28		A87		C41			F
29	_	A88	-	C43		F10	
	4,47,142	A88-G		C50		F10-L-LA	
31		A89		C52		F11	
32		A90		C53	_	F12	
33		A92	· ·	C55		F14	
34		A95		C56		F15	
	5,143,150-153	A96	12	C57		F16	
36		A97	17	C62		F18	
	,143, 150-153		В	C70		F19	78
	5,142	B25	23	C90	34	F21	
39		B25-L	23	C91	34	F21L	
40		B26	23	CC		F22	
41		B30-X/C	24	CS	121	F23-C/M	43
43	10	В31-С	24		D	F24	35
45	2,151-153		C	D10	52	F26-X/C/M	81
46	14	C10	25	D11-G	56	F27-X/C/M	81
49	22	C11	27	D12	48	F28-X/C/M	81
50	15	C12	29	D13	55	F29	79
52	2	C13	36	D14	54	F3060	,147,150-13
53	3	C14	29	D15	47	F30L	60
54	18	C15	30,151-153	D16	51	F31	63
55	53	C16		D17	54	F31L	63
56	111	C17	26,151-153	D19	52	F32	147,15
58	53		36,37	D20	53	F32L	64
59	53	C18-C	,	D21	54	F33	62
60	14		36,41	D22	55	F34	64
61	7	C19-C	,	D23-G	141	F35-C/M	82
6218	3,143,150-153		33,144,150	D24	25	F36-C/M	
63		C21		D25	48	F37-C/M	88
65		_	143,144,150	D26	_	F38-M	
66	_	C22-B		D27		F39	
68	7	C23		D28	_	F41	
69		C24	<i>- ·</i>	D29		F41L	,
70		C25	- ,	D30		F42	
.71	-	C26	_	D35	_	F42L	



## **NUMERICAL INDEX**

	Page No.		Page No.		Page No.	Item. No.	_
F43		F98	58		83	S60	
43L			G	P13-C/M		S62	
44	67	GL	84	P14-M	84	S63	
44-L	67		Н	P15-C/M	85	S64	
45	89,151-153	H10	145,150	P16	87	S66	
45-A	89	H12	145	P17	87	S67	
46	73	H14	145		R	S68	
47	90	H20	149	R	84,123,126	\$69 \$70	
47-A	90		K	RC	125,126,148	S70	
48		K13	150		117,127	S72	
49	74	K15	150		· ·	S73	
	74	K16	151,152,153	S10	129	S74	
	148				119	574	
	61		96		120	T10	
	61		95		115	T11	
	76		109		116	T12	
	75		96		130	T13	
	75		107		130	T14	
	82		108		130	T15	151-
	52 75		95		129	T16	
			97		130	T21	37
	71					T23	52
	147		101		131	TH	121
	/F80		102		115		$\mathbf{V}$
	92		103		115	V10	11
	92		99		117	V11	
	92,93		100		116	V12	
	94		99		118	V13	
	148		100		118	V14	
	70		104		132	V15	
	94		100		132	V16	
	94		101		131	V17	
68	91	M30	101	S34	133	V18	
68-A-L-L <i>A</i>	<b>\</b> 91	M31	107	S35	134	V19	O
70-C/M	82	M33	108	S38	117,128	V20 V20-G	
71	69	M34	105	S39	119,133	V20-G V21	
71-L	69	M35	105	S40	118,151-153	V21 V21-G	
72	70	M36	106	S41	131	V21-G V22	
74	148	M40	97	S43	148	V32	
75-C/M	78	M41	97	S45	119	V32	
76	73	M42	98	S46	132	V39	
77-C/M	77	M43	98	S47	149,150	V41	
78	91	M44	98		108,119	7 11	W
-	63		99		112	W11	
	80		96		8,132	W14	
	77		102		112	W15	
	72		102		120	W16	
-	72		103	~~~	135	W17	
	72		103	~ .	135	W18	
			104 104		135	W19	
	77	IVIJ4			136	W20	12
96	77		P		136		



A	ADAPTER, TWIN CONNECTING HOSE
ADAPTER, ANTI-CLIMB	ADAPTER,U-SHAPE22
ADAPTER, ANTI-SPLASH	ADAPTER, VACUUM11
ADAPTER, ANTI-SPLASH, MODIFIED14	ADAPTER, VACUUM DISTILLING
ADAPTER, ANTI-SPLASH, WITH FRITTED DISC 13,14	ADAPTER, VACUUM FILTRATION21
ADAPTER, BENT, 75°	ADAPTER, VACUUM/GAS, BALL JOINT
ADAPTER, BUSHING	adapter, vacuum, glass stopcock,90° $6$
ADAPTER, CLAISEN	ADAPTER, VACUUM, GLASS STOPCOCK
ADAPTER,CONNECTING	ADAPTER, VACUUM/INERT GAS8
ADAPTER, CLAISEN, THREADED	ADAPTER, VACUUM/INERT GAS, 90°
ADAPTER, CONNECTING, INLET111	ADAPTER, VACUUM OR ARGON
ADAPTER, DISTILLATION	ADAPTER, VACUUM OR ARGON (NITROGEN)4
ADAPTER, DISTILLATION, BENT, 105°	ADAPTER, VACUUM, OUTER JOINT5
ADAPTER, DISTILLATION CONNECTING	adapter, vacuum, ptfe stopcock $6$
ADAPTER, DISTILLATION CONNECTING, VIGREUX 19	ADAPTER, VACUUM, WITH 1:5 TEFLON® STOPCOCK
ADAPTER, DISTILLATION HEAD	5,142
ADAPTER, DISTILLATION, THREADED	adapter, vacuum take-off, short stem $18$
ADAPTER, DISTILLING, 75°	ADAPTER, VACUUM TAKEOFF, THREADED143
ADAPTER, DISTILLING, 105°	ADAPTER, VACUUM TRANSFER
ADAPTER, DISTILLING, BENT, 105°	ADAPTER, VACUUM, 90°, OUTER JOINT4
ADAPTER, DISTILLING TRAP	ADAPTER, WITH MINERAL OIL BUBBLER22
ADAPTER, DRYING TUBE, 75°	ADAPTER,WITH BALL SOCKET2
ADAPTER, DRYING TUBE, STRAIGHT16	В
ADAPTER, DRYING TUBE,"U" SHAPED	BOSSHEAD
Adapter, enlarging	BOTTLE, GAS WASHING ,FRITTED24
ADAPTER, FLUSHING	BUBBLER
ADAPTER, FLOW CONTROL, METERING STOPCOCK 9	BUBBLER, MINERAL OIL
Adapter, flow control, metering stopcock, 90°. $9$	С
ADAPTER, GAS INLET/OUTLET	CANNULA, STAINLESS STEEL
<b>ADAPTER, INLET</b>	CAP, COMPRESSION, WITH HOLE125
ADAPTER,INLET,LONGSTEM	<b>CHECK VALVE</b> 120
ADAPTER, INLET OR THERMOMETER2,142	CHROMATOGRAPHY
adapter, inlet, with hose connection $\dots 3,10$	COLUMN, HEAVY WALL DESIGN37,38
ADAPTER, KJELDAHL TRAP22	COLUMN, SPHERICAL JOINTS41
ADAPTER, #15 O-RING JOINT TO SERRATED	column, fritted disc, spherical joints $41$
HOSE CONNECTION	COLUMN, MODIFIED43
Adapter, #15 O-ring joint to inner joint $109$	FLOW CONTROL ADAPTER36
ADAPTER, OUTER JOINT, PTFE STOPCOCK6	FRITEED DISC40,41,43,45
ADAPTER, OUTER JOINT, GLASS STOPCOCK7	RESERVOIR36
ADAPTER, REDUCING	CLAMP
ADAPTER, THERMOMETER8	<b>CHAIN</b> 124
ADAPTER, THERMOMETER, WITH HOSE CONNECTION	FOUR FINGER CLAMP (SHANK)123
142	HORSESHOE STYLE
ADAPTER, TRANSFER VALVE	PINCH, STAINLESS STEEL, SPHERICAL 122



THERMOMETER EXTENSION124	D
THREE FINGER DOUBLE ADJUSTABLE	DESICCANT FLASK
(LARGE/SMALL)124	DISTILLATION APPARATUS
COLUMN	LARGE SCALE55
AIR REFLUX, 14/20 JOINT	MICROSCALE47
CHROMATOGRAPHY, TEFLON ® STOPCOCK44	MICROSCALE, VIGREUX
CHROMATOGRAPHY, TEFLON® STOPCOCK,	SHORT PATH, VACUUM JACKETED48,49
FRITTED DISC45	SHORT PATH WITH 24/40 JOINT49
CHROMATOGRAPHY WITH RESERVOIR39,42	<b>VACUUM</b> 52
CHROMATOGRAPHY WITH RESERVOIR, FRITEED	DISTILLATION HEAD
DISC40,43	HICKMAN-HINKLE, WITH SIDE PORT145
distilling, vigreux	<b>SOLVENT</b> 117
CONDENSER	SHORT PATH, FOR VOLATILE SOLVENTS50
ALLIHN	SHORT PATH, FOR VOLATILE DISTILLANTS50
ALLIHN, REMOVABLE HOSE CONNECTIONS 32	JACKETED, VIGREUX, MICRO54
AIR REFLUX, THREADED143	VIGREUX, JACKETED54
COILED	VIGREUX, MICRO54
COIL REFLUX	MICROSCALE56
COILED, REMOVABLE HOSE CONNECTIONS29	DISTILLATION RECEIVER
COLD FINGER, WITH DRIP TIP27	COW TYPE49,51,52
DEWAR, MICRO33	DEAN STARK56
DISTILLATION26	GRADUATED, WITH HOOKS52
DISTILLATION, VACUUM, JACKETED25	SET53
DISTILLATION, REMOVABLE, HOSE CONNECTIONS 26	VERTICAL ORIENTATION53
FOR SOXHLET EXTRACTORS57	WITHOUT HOSE CONNECTION48
FOR ROTARY EVAPORATORS34	DISTILLING BULB, KUGELROHR47
FOR ROTARY EVAPORATOR, UPRIGHT STYLE34	DISTILLING COLUMN PACKING
FRIEDRICHS27	DISH, CRYSTALLIZING, WITH SPOUTS47
FRIEDRICHS, WITH 24/40 JOINT26	DRYING CHAMBER, ABDERHALDEN55
FRIDRICHS, REMOVABLE HOSE CONNECTIONS27	DUAL VACUUM TRAP ASSEMBLY, WITH #15
<b>GRAHAM</b> 29	O-RINGJOINTS110
LIEBIG33	
LIEBIG, REMOVABLE HOSE CONNECTIONS33	E
<b>REFLUX</b> 28,31	ERLENMEYER FLASK70,148
REFLUX, REMOVABLE HOSE CONNECTIONS28	EXTRACTOR, SOXHLET57
REFLUX, JACKETED, THREADED144	EXTRACTION THIMBLE, GLASS
REFLUX, LARGE COOLING CAPACITY31	F
REFLUX LARGE COOLING CAPACITY,	FOUR FINGER CLAMP (SHANK)
REMOVABLE, HOSE, CONNECTION31	FILTER
WEST30	FUNNEL, BUCHNER80
WEST, REMOVABLE HOSE CONNECTIONS30	FUNNEL, BUCHNER, INNER JOINT79
CONCENTRATOR TUBE, GRADUATED58	FUNNEL, BUCHNER, INNER JOINT,
CONICAL REACTION VIAL, 14/20, GRADUATED146	PERFORATED PLATE77
CRUCIRI E GOOCH LOW FORM 77	FUNNEL PERFORATED DI ATE 77



FUNNEL, HIRSCH	FILTER78,147
TUBE, FRITTED DISC82	FILTER, FRITTED DISC88
FILTRATION APPARATUS	FILTER, BUCHNER, PERFORATED PLATE80
<b>47MM FRITTED, 40/35</b>	POWDER78
47MM STAINLESS STEEL, 40/35	POWDER, FLATTENED SIDE78
FLASK	POWDER, 60° OFFSET78
DEWAR, LOW FORM, HEMISPHERICAL35	PRESSURE EQUALIZING92
DEWAR, WIDE MOUTH, MENTAL HOUSING	PRESSURE EQUALIZING, TEFLON®
EVAPORATION63	<b>STOPCOCK</b> 94
<b>ERLENMEYER</b>	PRESSURE EQUALIZING, GLASS
ERLENMEYER, THREADED	STOPCOCK93
<b>FLAT BOTTOM</b> 61	PRESSYRE EQUALIZING, TEFLON ®
FILTERING, MICROSCALE	METERING STOPCOCK
FILTERING, WITH JOINT70	PRESSURE EQUALIZING, HIGH VACUUM
HIGH VACUUM VALVE74	<b>VALVE</b> 94
KUDERNA-DANISH58	SEPARATORTY89
MODIFIED SCHLENK TUBE72	SEPARATORYSURE-GRIP91
PEAR SHAPE, THREADED	SEPARATORY, SQUIBB, GLASS STOPCOCK 91
PEAR SHAPED, SINGLE NECK	SEPARATORY, TEFLON ® STOPCOCK90
RECOVERY63	SOLVENT ADDITION79
REACTION, 2-NECK76	MICRO148
REACTION, HIGH VACUUM VALVE	FLOW CONTROL ADAPTER, CHROMATOGRAPHY
REACTION TUBE	RODAVISS®JOINT46
REACTION TUBE, HIGH VACUUM VALVE	G
REACTION, WITH GLASS STOPCOCK76	GAS DISPERSION TUBE, FRITTED81
ROUND BOTTOM, 3-NECK	GAS DISPERSION TUBE, FRITTED,15°ANGLE81
ROUND BOTTOM, 3-NECK BOTTOM OUTLET68	GAS DISPERSION TUBE, FRITTED, 90°ANGLE81
ROUND BOTTOM, 4-NECK	GLASS CUTTER, NATURAL DIAMOND
ROUND BOTTOM, 4-NECK, ANGLED	GROUND JOINT, REDUCED DIAMETER, EXTENDED, DRIP
ROUND BOTTOM 4-NECK, WITH THREADED SIDE	TUBE
ARM69	
ROUND BOTTOM, SINGLE NECK	н
ROUND BOTTOM, SPHERICAL JOINT	HEAT TRANSFER BLOCK FOR MINI VIALS
ROUND BOTTOM, THREADED	HEATING TRANSFER BLOCK FOR ROUND
ROUND BOTTOM, THREADED INLET62	BOTTOM FLASK
ROUND BOTTOM WITH HOOKS62	HICKMAN STILL HEAD145
SOLVENT TRANSFER/STORAGE	HICKMAN STILL HEAD, WITH SIDE PORT145
STORAGE WITH OUTER JOINT73	, · · · · · · · · · · · · · · · · · · ·
THREE NECK, VERTICAL	IMMERSION WELL PHOTOCHEMICAL QUARTZ WITHOUT
THREE NECK, ANGLED	JOINT86
TWO NECK, ANGLED	J
TWO NECK, PEAR SHAPED64	JOINT CLIP, STANDARD TAPER JOINT121
FUNNEL	K
ADDITION HIGH VACIUM VALVE 82	KIT



MICROSCALE, THREADED, 14 PIECES150	R
ORGANIC CHEMISTRY, 14/20	REACTION VESSEL, PHOTOCHEMICAL,
ORGANIC CHEMISTRY, 19/22	INTERNAL THREAD
ORGANIC CHEMISTRY, 24/40153	REMOVABLE HOSE CONNECTION, FOR GL THREAD $126$
KUDERNA-DANISH FLASK	REPLACEMENT STAINLESS STEEL RETENTION KIT 76,133
M	RESERVOIR,CHROMATOGRAPHY,RODAVISS®JOINTS46
MANIFOLD	
DOUBLE BANKLS, WITH #15 O-RING JOINTS $\dots 108$	S
DOUBLE, HIGH VACUUM VAVLE AND 35/20	SEPARATORY FUNNELS89-91
SPHERICAL JOINT	SEPTUM
SOLVENT TRANSFER108	STOPPER, SLEEVE TYPE THREADED127
DOUBLE, HOLLOW GLASS STOPCOCKS,	<b>STOPPER, SLEEVE TYPE</b>
LEFT HAND SIDE105	TEFLON®84
DOUBLE, HOLLOW GLASS STOPCOCKS,	TEFLON®-LINED SILICONE RUBBER 126
RIGHT HAND SIDE	SLEEVE TEFLON®, RIBBED WITH GRIPPING RING $121$
DOUBLE, HOLLOW GLASS STOPCOCKS,	SNYDER DISTILLATION COLUMN
SPHERICAL JOINT104	SOLVENT STILL
HIGH VACUUM SOLID GLASS STOPCOCKS99- $101$	BUILT-IN CONDENSER116
HIGH VACUUM VALVE102,103	<b>HEAD</b> 115
NITROGEN/ARGON LINE, TEFLON	HEAD, REPURIFICATION (GREASE-FREE) 115
TEFLON® STOPCOCKS101-104	HEAD HIGH VACUUM VALVES
VACUUM/INERT GAS, ALL GLASS97-99	SPRING, STAINLESS STEEL121
VACUUM/INERT GAS, DOUBLE	SPATULAS
VACUUM, SINGLE, WITH #15 O-RING JOINTS $107$	SPINVANE FOR VIALS
WITH #15 O-RING JOINTS107	STILL, SOLVENT REFLUX, MICROSCALE
N	STOPCOCK
NYLON® CAP WITH PROTECTED SEAL84	GLASS, HIGH VACUUM, DOUBLE OBLIQUE
NMR TUBE WASHER	BORE133
	glass, high vacuum, straight bore $\dots 131$
0	GLASS, HOLLOW PLUG, DOUBLE OBLIQUE,
<b>O-RING, VITON®</b>	HIGH VACUUM134
P	GLASS, HOLLOW PLUG, 90°, HIGH VACUUM134
PEPTIDE SYNTHESIS VESSEL	GLASS, HOLLOW PLUG, OBLIQUE, HIGH
SOLID PHASE 83	VACUUM133
SOLID PHASE T-BORE TEFLON® STOPCOCK83	GLASS, HOLLOW PLUG, OFFSET, HIGH
SOLID PHASE, T-BORE, VACUUM84	<b>VACUUM</b> 134
PLUG	GLASS, HOLLOW PLUG, T-TYPE, HIGH
HIGH VACUUM, TEFLON® PROTECTED136	<b>VACUUM</b> 134
HIGH VACUUM, TEFLON® PROTECTED,	GLASS, T-BORE132
METERING	GLASS, STRAIGHT BORE,
HIGH VACUUM VALVE, PTFE STEM,	INTERCHANGEABLE132
VITON® O-RING	GLASS, HOLLOW PLUG, DOUBLE OBLIQUE133
PLURO-STOPPER	TEFLON®STRAIGH BORE129
PRESSURE VESSEL, HEAVY WALL*87	1:5 TEFLON®, DOUBLE OBLIQUE BORE $130$



1:5 TEFLON®, T-BORE
TEFLON® ,120°BORE
STOPCOCK REPLACEMENT PLUG
1:5 TEFLON®, DOUBLE OBLIQUE BORE $130$
1:5 TEFLON®, T-BORE
1:5 TEFLON®, METERING VALVE129
TEFLON® STRAIGHT BORE129
1:10 GLASS
STOPPER
<b>CAP DESIGN</b> 119
glass, flask length, penny-head $118$
PTFE120
PENNY-HEAD, GLASS, HOLLOW
PENNY-HEAD, GLASS, SOLID
SPHERICAL, PENNY-HEAD119
TEFLON®
TEFLON®, FLASK LENGTH
WITH #15 O-RING JOINT 108,119
STORAGE FLASK, #15 O-RING JOINT112
STORAGE VESSEL, #15 O-RING JOINT112
<b>SUBLIMATOR</b> 140
SUBLIMATION APPARATUS141
sublimator, with 2mm glass stopcock $141$
$\textbf{SYRINGE NEEDLE, STAINLESS STEEL} \dots 117,128$
T
Thermometer, with 10/18 joint
TLC DEVELOPING TANKS – CYLINDRICAL37
THREE FINGER DOUBLE ADJUSTABLE
<b>CLAMP (LARGE)</b>
THREE FINGER DOUBLE ADJUSTABLE
<b>CLAMP (SMALL)</b>
,
TUBE
TUBE
Tube $ \begin{tabular}{c} \textbf{Connecting, Y-shape} & & & \\ \end{tabular}$
TUBE  CONNECTING, Y-SHAPE
TUBE       CONNECTING, Y-SHAPE       120         CRAIG RECRYSTALLIZATION       146         DRYING, 90°BENT       145         STORAGE, HIGH VACUUM VALVE       71         STORAGE WITH OUTER JOINT       .73         V         VACUUM TRAP       113
TUBE       CONNECTING, Y-SHAPE       120         CRAIG RECRYSTALLIZATION       146         DRYING, 90°BENT       145         STORAGE, HIGH VACUUM VALVE       71         STORAGE WITH OUTER JOINT       .73         V         VACUUM TRAP       113         35/20 BALL JOINTS       106
TUBE       CONNECTING, Y-SHAPE       120         CRAIG RECRYSTALLIZATION       146         DRYING, 90°BENT       145         STORAGE, HIGH VACUUM VALVE       71         STORAGE WITH OUTER JOINT       .73         V         VACUUM TRAP       113         35/20 BALL JOINTS       106         DEWAR TYPE       114

WITH #15 O-RING JOINT	111
WITH #15 O-RING JOINTS	111
VALVE,HIGH VACUUM	
PTFE, O-RING, T-TYPE	.136
PTFE, O-RING, THREE-WAY	.136
PTFE, O-RING, 90°	.135
PTFE, O-RING, 180°	135
TEFLON® PROTECTED,180°	137
TEFLON® PROTECTED, LOW HOLD UP	137
TEFLON® PROTECTED, THREE-WAY	.138
TEFLON® PROTECTED, 90°METERING	139
TEFLON® PROTECTED, LOW HOLD UP,	
METERING	139
VAPOR DUCT, ROTARY EVAPORATOR	.142
VESSEL, WITH LOWER JOINT AND T-BORE PTFE PLUG	<b>3</b> 8:
VIAL, CONICAL REACTION, HEAVY WALL,	
GRADUATED	146
W	
WEIGHT RING	125